
Precision formed terminals and splices in a variety of configurations to fit a wide range of solid and stranded wire sizes, supplied in strip form for automatic termination with AMP machines engineered to match the device they apply.
Closed barrel rings and spades 4-3
Open barrel rings and spades 4-19
Pins, plugs, posts, and receptacles 4-57
Splices, contacts, bobbin terminals, and other special items
Quick connect-disconnect splices, tab-type terminals, receptacles, connectors, fully pre-insulated receptacles, post insulation pods, commoning blocks and in-line splices:
FASTON Terminal Line4-103

Insulation Sleeves......4-137 FASTIN - FASTON Connectors 4-138 Ultra-fast Fully Insulated FASTON Receptacles......4-142 ULTRAPOD Post Insulation Pods 4-144

and In-line Splices......4-146 Cross-reference......4-148

FASTON 187 Series Commoning Blocks

TERMINALS & SPLICES FOR AUTOMATIC MACHINE APPLICATION
0=0=0







Terminals and Splices for Automatic Machine Application


CLOSED BARREL TERMINALS

applied with automatic machines





Explanatory note



This catalog contains a complete listing of A-MP* closed barrel terminals designed for automachine application. It is designed to fit into any technical catalog library concerned with electrical circuits and their terminations.

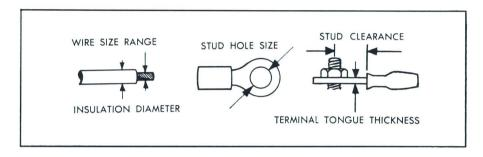
This volume has been designed for maximum ease in locating any item. The specification tables are by tongue style. Within each of these categories, the catalog is further subdivided by wire barrel type. A final division is by wire range.

If you require any terminal type not listed in this catalog, write AMP Incorporated with complete specifications. AMP manufactures terminals and 'splices' to meet every circuit termination requirement.

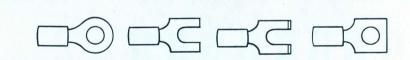
Before you order

To help you choose the A-MP product best suited to your requirements, the following information about each item is included in the tabular data where applicable: wire size range, insulation diameter accommodation, stock thickness, type of metal and plating used, and physical measurements.

With your initial order of A-MP products for automachine application, please forward 50 feet of each type of wire you plan to use. If a wire sample is not available, a full description of your wire, including number of strands, individual strand size, and insulation diameter should be sent with your order.



AMP INCORPORATED has standardized its closed barrel line on the products listed in this catalog. However, to fit unusual applications, AMP has developed many special items through its Development Engineering Department and stands ready to design and produce any type to meet your requirements.

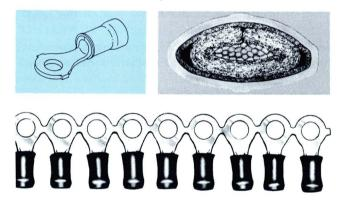






PIDG

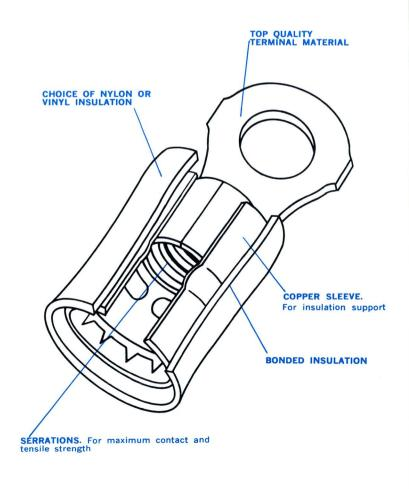
Pre-Insulated Diamond Grip Terminals



The pre-insulation feature of PIDG Terminals is vitally important in electrical/electronic manufacturing because it assures positive and complete insulation of the terminal barrel. Pre-insulation is accomplished by a sleeve of either high grade vinyl or nylon which is permanently bonded to the terminal barrel. Once crimped, the sleeve will not slip or peel and will maintain uniform thickness and dielectric strength.

Another important feature of the PIDG Terminal is the additional copper sleeve between the barrel and the insulation sleeve. This affords fully circumferential support to the wire insulation, thereby enhancing the vibration resistance and tensile strength of the crimp itself.

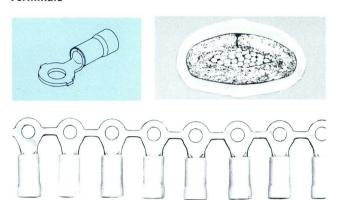
For optimum conductivity, only top quality copper/or brass is used. A carefully controlled electro-tinning process assures continued excellent conductivity by deterring corrosion.



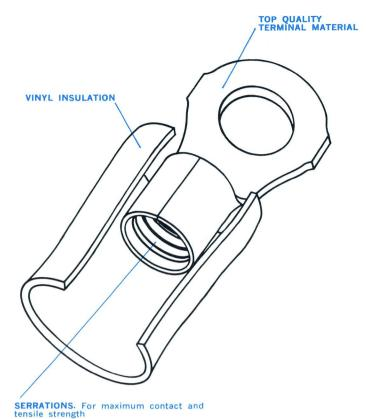


PLASTI-GRIP

Pre-Insulated Terminals



Plasti-Grip Terminals are unexcelled for applications requiring sound pre-insulation where heavy vibration is not a factor. These terminals offer all the features of the PIDG Terminal, above, without the additional metal sleeve for extra vibration resistance. Like the PIDG line, the finest electro-tinned copper and the finest vinyl insulation are used in the manufacture of Plasti-Grip Terminals.



DIAMOND GRIP

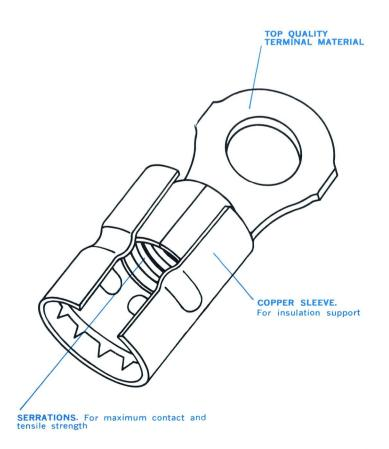
Non-Insulated Terminals







The Diamond Grip line was designed for applications where pre-insulation is not specified. It features all the other qualities of the PIDG line, however, including the additional support sleeve made with "V" notches to firmly lock the wire insulation in its grip.



Application tooling

The A-MP closed barrel Terminals and the appropriate A-MP Automatic Machine have been designed as a team to give you continuous production of high volume and uniform quality finished attachments at lowest installed cost.

A-MP tooling has been designed for the utmost simplicity of operation and maintenance. They have been human engineered—that is, they have been designed with operator comfort and skills in mind. A-MP Automatic machines and hand tools are safe to operate, accurate, and require a minimum of regular maintenance.


AMP-O-LECTRIC Automatic Machine

Impressive production rates are achieved daily in plants throughout the free world with the AMP-O-LECTRIC Machine. This automatic machine has been designed to function with AMP's full line of terminals as a team to give you smooth day-in day-out service. Aside from imparting the highest reliability to wire terminations, the AMP-O-LECTRIC Machine assures the lowest total installed cost per termination.

Note also that, because there are a minimum of moving parts and because the actual crimping cycle is wholly automatic, operator skill consists simply of inserting the wire ends into the die area. The machine is actuated by a foot pedal or an electric switch in the crimping area which is tripped by the insertion of the wire end. The dies can be changed from one terminal type to another, with simple adjustments, in a few minutes.

The AMP-O-LECTRIC Machine is electrically powered and bench mounted, and, consequently, can be readily moved to any location where an electric power supply is available.

For highest application rates, for greatest ease of maintenance and servicing and for highest reliability at lowest unit cost, the AMP-O-LECTRIC Machine has proven itself to be an excellent addition to any circuit production operation.



versatile tooling for PIDG FASTON* term

In addition to the AMP-O-LECTRIC Automatic Machine, AMP provides a selection of hand and pneumatic tools for loose piece applications and AMP-TAPEMATIC machines for tape-mounted terminals.

A-MP CERTI-CRIMP* Hand Tools



A-MP Pneumatic Tools



AMP-TAPEMATIC TOOLS



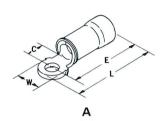
^{1.} SUFFIX TERMINAL PART NUMBER (LT) FOR BOX TYPE PACKAGING.

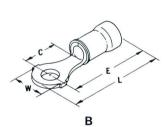
^{2.} SUFFIX TERMINAL PART NUMBER (RT) FOR REEL TYPE PACKAGING.

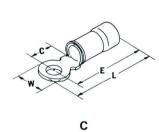
RING TONGUE

PIDG Terminals 22-16 WIRE RANGE

(VINYL Insulation)







CATALOG NUMBER	TYPE	INSUL. COLOR	MAX. INSUL. DIAMETER	STUD SIZE	STOCK THICK.	MATERIAL	W NOM.	MAX.	E MAX.	MIN.
41905	Α	Red	.125	2	.031	Tin Plated Copper	.218	.675	.560	.135
41256	Α	Red	.125	4	.031	Tin Plated Copper	.281	.800	.655	.230
41548	Α	Red	.125	4	.031	Tin Plated Copper	.218	.675	.560	.135
40935	Α	Red	.125	.128 dia.	.031	Tin Plated Copper	.218	.675	.560	.135
41038	В	Red	.125	6	.031	Tin Plated Copper	.281	.800	.655	.230
41098	Α	Red	.125	6	.031	Tin Plated Copper	.281	.800	.655	.230
41101	Α	Red	.125	6	.031	Tin Plated Copper	.312	.845	.680	.255
41170	Α	Red	.125	6	.031	Tin Plated Copper	.218	.675	.560	.135
41951	Α	Red	.125	6	.031	Tin Plated Copper	.280	.795	.650	.225
60614-1	Α	Red	.125	6	.030	Tin Plated Brass	.312	.845	.680	.225
41099	Α	Red	.125	8	.031	Tin Plated Copper	.281	.800	.655	.230
41102	Α	Red	.125	8	.031	Tin Plated Copper	.312	.845	.680	.255
41952	Α	Red	.125	8	.031	Tin Plated Copper	.280	.795	.650	.225
41100	Α	Red	.125	10	.031	Tin Plated Copper	.281	.800	.655	.230
41103	Α	Red	.125	10	.031	Tin Plated Copper	.312	.845	.680	.255
41953	Α	Red	.125	10	.031	Tin Plated Copper	.280	.795	.650	.255
41549	Α	Red	.135	4	.031	Tin Plated Copper	.218	.675	.560	.135
41175	Α	Red	.135	6	.031	Tin Plated Copper	.281	.800	.655	.230
41181	Α	Red	.135	6	.031	Tin Plated Copper	.218	.675	.560	.135
41736	С	Red	.135	6	.031	Tin Plated Copper	.312	.835	.670	.245
42035-1	Α	Red	.135	6	.031	Tin Plated Copper	.280	.795	.650	.225
41176	Α	Red	.135	8	.031	Tin Plated Copper	.281	.800	.655	.230
41183	Α	Red	.135	8	.031	Tin Plated Copper	.312	.845	.680	.255
41737	С	Red	.135	8	.031	Tin Plated Copper	.312	.835	.670	.245
42035-2	Α	Red	.135	8	.031	Tin Plated Copper	.280	.795	.650	.225
41177	Α	Red	.135	10	.031	Tin Plated Copper	.281	.800	.655	.230
41184	Α	Red	.135	10	.031	Tin Plated Copper	.312	.845	.680	.25
41738	С	Red	.135	10	.031	Tin Plated Copper	.312	.835	.680	.245
42035-3	Α	Red	.135	10	.031	Tin Plated Copper	.280	.795	.650	.22
41185	Α	Red	.135	12	.031	Tin Plated Copper	.312	.845	.680	.25
41178	Α	Red	.135	1/4	.031	Tin Plated Copper	.468	1.080	.835	.410
42666-1	Α,	Red	.145	10	.031	Tin Plated Copper	.312	.845	.680	.25

16-14 WIRE RANGE

(VINYL Insulation)

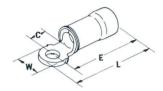
TYPE	INSUL. COLOR	MAX. INSUL. DIAMETER	STUD SIZE	STOCK THICK.	MATERIAL	W NOM.	MAX.	MAX.	MIN.
С	Blue	.150	6	.031	Tin Plated Copper	.312	.800	.645	.225
С	Blue	.150	6	.031	Tin Plated Copper	.280	.795	.645	.225
Α	Blue	.150	6	.031	Tin Plated Copper	.250	.700	.570	.145
В	Blue	.150	6	.031	Tin Plated Copper	.343	.860	.680	.260
С	Blue	.150	8	.031	Tin Plated Copper	.312	.800	.645	.225
С	Blue	.150	8	.031	Tin Plated Copper	.280	.795	.645	.225
С	Blue	.150	8	.031	Tin Plated Copper	.312	.830	.665	.245
В	Blue	.150	8	.031	Tin Plated Copper	.343	.860	.680	.260
С	Blue	.150	10	.031	Tin Plated Copper	.312	.800	.645	.225
С	Blue	.150	10	.031	Tin Plated Copper	.312	.830	.665	.245
В	Blue	.150	10	.031	Tin Plated Copper	.343	.860	.680	.260
Α	Blue	.150	1/4	.031	Tin Plated Copper	.468	1.080	.835	.410
В	Blue	.155	10	.031	Tin Plated Copper	.343	.850	.670	.260
Α	Blue	.160	.129 dia.	.031	Tin Plated Copper	.250	.700	.570	.145
	C C A B C C C C B C C B A B A B	COLOR C Blue C Blue B Blue C Blue C Blue C Blue C Blue C Blue C Blue B Blue B Blue B Blue B Blue	C Blue .150 B Blue .150 B Blue .150 B Blue .150 C Blue .150 B Blue .150 C Blue .150 C Blue .150 B Blue .150	C Blue .150 6 C Blue .150 6 A Blue .150 6 B Blue .150 6 C Blue .150 6 C Blue .150 8 C Blue .150 10 C Blue .150 10 A Blue .150 10 A Blue .150 10	COLOR DIAMETER SIZE THICK. C Blue .150 6 .031 C Blue .150 6 .031 A Blue .150 6 .031 B Blue .150 6 .031 C Blue .150 8 .031 C Blue .150 10 .031 C Blue .150 10 .031 B Blue .150 10 .031 A Blue .150 10 .031 B Blue .150 10 .031	TYPE COLOR DIAMETER SIZE THICK. MATERIAL C Blue .150 6 .031 Tin Plated Copper C Blue .150 6 .031 Tin Plated Copper B Blue .150 6 .031 Tin Plated Copper C Blue .150 8 .031 Tin Plated Copper C Blue .150 10 .031 Tin Plated Copper C Blue .150 10 .031 Tin Plated Copper B Blue .150 10 .031 Tin Plated Copper A Blue .150 10 .031 Tin Plated Copp	TYPE COLOR DIAMETER SIZE THICK. MATERIAL NOM. C Blue .150 6 .031 Tin Plated Copper .312 C Blue .150 6 .031 Tin Plated Copper .280 B Blue .150 6 .031 Tin Plated Copper .250 B Blue .150 8 .031 Tin Plated Copper .312 C Blue .150 8 .031 Tin Plated Copper .280 C Blue .150 8 .031 Tin Plated Copper .312 B Blue .150 8 .031 Tin Plated Copper .343 C Blue .150 8 .031 Tin Plated Copper .343 C Blue .150 10 .031 Tin Plated Copper .312 C Blue .150 10 .031 Tin Plated Copper .343 B Blue	TYPE COLOR DIAMETER SIZE THICK. MAILERIAL NOM. MAX. C Blue .150 6 .031 Tin Plated Copper .312 .800 C Blue .150 6 .031 Tin Plated Copper .280 .795 A Blue .150 6 .031 Tin Plated Copper .250 .700 B Blue .150 6 .031 Tin Plated Copper .343 .860 C Blue .150 8 .031 Tin Plated Copper .280 .795 C Blue .150 8 .031 Tin Plated Copper .312 .830 B Blue .150 8 .031 Tin Plated Copper .343 .860 C Blue .150 8 .031 Tin Plated Copper .312 .830 C Blue .150 10 .031 Tin Plated Copper .312 .830 <	TYPE COLOR DIAMETER SIZE THICK. MALERIAL NOM. MAX. MAX. C Blue .150 6 .031 Tin Plated Copper .312 .800 .645 C Blue .150 6 .031 Tin Plated Copper .250 .700 .570 B Blue .150 6 .031 Tin Plated Copper .343 .860 .680 C Blue .150 8 .031 Tin Plated Copper .312 .800 .645 C Blue .150 8 .031 Tin Plated Copper .280 .795 .645 C Blue .150 8 .031 Tin Plated Copper .312 .830 .665 B Blue .150 8 .031 Tin Plated Copper .343 .860 .680 C Blue .150 10 .031 Tin Plated Copper .312 .830 .665 B<

RING TONGUE (cont'd)

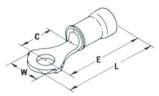
PIDG terminals

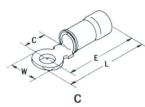
16-14 WIRE RANGE (Cont'd)

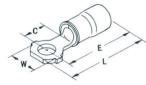
(VINYL Insulation)













D

C		>
	,,,,	
W		
	_	

CATALOG NUMBER	TYPE	INSUL. COLOR	MAX. INSUL. DIAMETER	STUD SIZE	STOCK THICK.	MATERIAL	W NOM.	L MAX.	E MAX.	C Min.
41166	Α	Blue	.160	6	.031	Tin Plated Copper	.250	.700	.570	.145
41187	В	Blue	.160	6	.031	Tin Plated Copper	.343	.860	.680	.260
41190	С	Blue	.160	6	.031	Tin Plated Copper	.280	.795	.645	.225
41188	В	Blue	.160	8	.031	Tin Plated Copper	.343	.860	.600	.260
41191	С	Blue	.160	8	.031	Tin Plated Copper	.280	.795	.645	.225
41280	С	Blue	.160	8	.031	Tin Plated Copper	.312	.830	.665	.245
41189	В	Blue	.160	10	.031	Tin Plated Copper	.343	.860	.680	.260
41281	С	Blue	.160	10	.031	Tin Plated Copper	.312	.830	.665	.245
42203-1	В	Blue	.170	8	.031	Tin Plated Copper	.343	.860	.680	.260
42203-2	В	Blue	.170	10	.031	Tin Plated Copper	.343	.860	.680	.260
41966	В	Blue	.170	1/4	.031	Tin Plated Copper	.468	1.080	.835	.410
60074-1	Α	Blue	.190	1/4	.031	Tin Plated Copper	.468	1.070	.825	.410
40713	В	Yellow	.235	6	.050	Tin Plated Copper	.342	1.040	.870	.255
40714	В	Yellow	.235	8	.050	Tin Plated Copper	.342	1.040	.870	.255
40715	В	Yellow	.235	10	.050	Tin Plated Copper	.343	1.040	.870	.255
40708	В	Yellow	.235	10	.050	Tin Plated Copper	.500	1.160	.925	.310
40683	В	Yellow	.235	1/4	.050	Tin Plated Copper	.500	1.160	.925	.310
40872	В	Yellow	.275	10	.050	Tin Plated Copper	.342	1.060	.890	.255

12-10	WIRE	RANGE						(VINY	L Insul	ation)
CATALOG NUMBER	TYPE	INSUL. COLOR	MAX. INSUL. DIAMETER	STUD SIZE	STOCK THICK.	MATERIAL	W NOM.	MAX.	E MAX.	C MIN.
41050	В	Yellow	.235	6	.040	Tin Plated Copper	.375	1.060	.880	.270
41095	D	Yellow	.235	6	.040	Tin Plated Copper	.342	1.030	.870	.255
41051	В	Yellow	.235	8	.040	Tin Plated Copper	.375	1.060	.880	.270
41096	D	Yellow	.235	8	.040	Tin Plated Copper	.342	1.030	.870	.255
41052	В	Yellow	.235	10	.040	Tin Plated Copper	.375	1.060	.880	.270
41097	D	Yellow	.235	10	.040	Tin Plated Copper	.342	1.030	.870	.255
60795-1	D	Yellow	.240	1/4	.040	Tin Plated Copper	.530	1.315	1.035	.430
60076-1	D	Yellow	.275	10	.040	Tin Plated Copper	.342	1.050	.890	.255
60814-1	D	Yellow	.275	1/4	.040	Tin Plated Copper	.531	1.335	1.055	.430
60830-1	D	Yellow	.275	3/8	.040	Tin Plated Copper	.531	1.335	1.055	.430

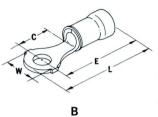
24-20	WIRE	RANGE						(NYLOI	N Insul	ation)
CATALOG NUMBER	TYPE	INSUL. COLOR	MAX. INSUL. DIAMETER	STUD SIZE	STOCK THICK.	MATERIAL	W NOM.	MAX.	E MAX.	C MIN.
42826-1	E	Trans.	.100	4	.023	Tin Plated Copper	.180	.745	.635	.230
42501-1	Α	Trans.	.100	6	.023	Tin Plated Copper	.312	.830	.665	.260
42502-1	Α	Trans.	.100	8	.023	Tin Plated Copper	.312	.830	.665	.260

22-16	WIRE	RANGE						(NYLON	Insul	ation)
CATALOG NUMBER	TYPE	INSUL. COLOR	MAX. INSUL. DIAMETER	STUD SIZE	STOCK THICK.	MATERIAL	W NOM.	L MAX.	E MAX.	C MIN.
42059-0	Α	Red	.125	4	.031	Tin Plated Copper	.280	.795	.645	.225
41784	Α	Red	.125	6	.031	Tin Plated Copper	.281	.800	.650	.230
42059-1	Α	Red	.125	6	.031	Tin Plated Copper	.280	.795	.645	.225
41787	Α	Red	.125	6	.031	Tin Plated Copper	.312	.845	.680	.255
42059-2	Α	Red	.125	8	.031	Tin Plated Copper	.312	.845	.680	.255
41788	Α	Red	.125	8	.031	Tin Plated Copper	.312	.845	.680	.255
41789	Α	Red	.125	10	.031	Tin Plated Copper	.312	.845	.680	.255
42059-3	Α	Red	.125	10	.031	Tin Plated Copper	.312	.845	.680	.255

RING TONGUE (cont'd)

PIDG Terminals 16-14 WIRE RANGE

(NYLON Insulation)



CATALOG NUMBER	TYPE	INSUL. COLOR	MAX. INSUL. DIAMETER	STUD SIZE	STOCK THICK.	MATERIAL	W NOM.	L MAX.	MAX.	C Min.
41791	В	Blue	.150	6	.031	Tin Plated Copper	.343	.860	.680	.260
41792	В	Blue	.150	8	.031	Tin Plated Copper	.343	.860	.680	.260
41793	В	Blue	.150	10	.031	Tin Plated Copper	.343	.860	.680	.290

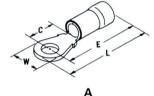
12-10 WIRE RANGE

(NYLON Insulation)

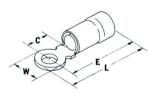
CATALOG NUMBER	TYPE	INSUL. COLOR	MAX. INSUL. DIAMETER	STUD SIZE	STOCK THICK.	MATERIAL	W NOM.	L MAX.	E MAX.	C MIN.
42016	В	Yellow	.150/.220	6	.040	Tin Plated Copper	.375	1.060	.880	.270
41827	В	Yellow	.150/.220	10	.040	Tin Plated Copper	.375	1.060	.880	.270

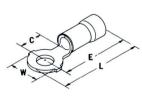
PLASTI-GRIP terminals 22-16 WIRE RANGE

(VINYL Insulation)

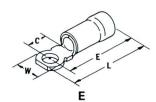








D



								•		
CATALOG NUMBER	TYPE	INSUL. COLOR	MAX. INSUL. DIAMETER	STUD SIZE	STOCK THICK.	MATERIAL	W NOM.	L MAX.	E MAX.	C MIN.
60309-1	Α	Red	.140	10	.031	Tin Plated Copper	.312	.835	.670	.255
42032-8	Α	Red	.145	.103 dia.	.031	Tin Plated Copper	.218	.665	.550	.135
42032-1	Α	Red	.145	4	.031	Tin Plated Copper	.218	.665	.550	.135
42032-2	Α	Red	.145	.128 dia.	.031	Tin Plated Copper	.218	.665	.550	.135
41359	Α	Red	.145	6	.031	Tin Plated Copper	.281	.790	.645	.230
41990	В	Red	.145	6	.031	Tin Plated Copper	.281	.790	.645	.230
42032-3	Α	Red	.145	6	.031	Tin Plated Copper	.218	.665	.550	.135
41360	Α	Red	.145	8	.031	Tin Plated Copper	.281	.790	.645	.230
42528-1	В	Red	.145	8	.031	Tin Plated Copper	.281	.790	.645	.230
60341-1	С	Red	.145	8	.031	Tin Plated Copper	.312	.825	.660	.245
41361	Α	Red	.145	10	.031	Tin Plated Copper	.281	.790	.645	.230
41921	С	Red	.145	10	.031	Tin Plated Copper	.312	.825	.660	.245
60371-1	В	Red	.145	.228 dia.	.031	Tin Plated Copper	.313	.830	.665	.190
41932	D	Red	.145	14	.031	Tin Plated Copper	.469	.930	.690	.275
42537-1	Α	Red	.145	.362 dia.	.031	Tin Plated Copper	.468	1.070	.825	.410
42537-2	Α	White	.145	.362 dia.	.031	Tin Plated Copper	.468	1.070	.825	.410

16-14 WIRE RANGE

(VINYL Insulation)

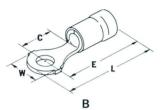
CATALOG NUMBER	TYPE	INSUL. COLOR	MAX. INSUL. DIAMETER	STUD SIZE	STOCK THICK.	MATERIAL	W NOM.	L MAX.	E MAX.	C MIN.
40742	E	Blue	.170	6	.031	Tin Plated Copper	.312	.790	.640	.225
40846	С	Blue	.170	6	.031	Tin Plated Copper	.280	.785	.640	.225
41513	В	Blue	.170	6	.031	Tin Plated Copper	.343	.850	.675	.260
40743	E	Blue	.170	8	.031	Tin Plated Copper	.312	.790	.640	.225
40847	С	Blue	.170	8	.031	Tin Plated Copper	.280	.785	.640	.225
40850	С	Blue	.170	8	.031	Tin Plated Copper	.312	.820	.660	.245
41514	В	Blue	.170	8	.031	Tin Plated Copper	.343	.850	.675	.260
61000-1	С	Blue	.170	8	.031	Tin Plated Copper	.312	.885	.715	.245
40744	E	Blue	.170	10	.031	Tin Plated Copper	.312	.790	.640	.225
40851	С	Blue	.170	10	.031	Tin Plated Copper	.312	.820	.660	.245
41515	В	Blue	.170	10	.031	Tin Plated Copper	.343	.850	.675	.260
61000-2	С	Blue	.170	10	.031	Tin Plated Copper	.312	.885	.715	.245
41935	В	Blue	.170	12	.031	Tin Plated Copper	.343	.850	.675	.260
60684-1	С	Blue	.170	.228 dia.	.031	Tin Plated Copper	.312	.820	.655	.245
41922	Α	Blue	.170	1/4	.031	Tin Plated Copper	.468	1.070	.825	.410



PLASTI-GRIP Terminals

16-14 WIRE RANGE (Cont'd)

(VINYL Insulation)



CATALOG NUMBER	TYPE	INSUL. COLOR	MAX. INSUL. DIAMETER	STUD SIZE	STOCK THICK.	MATERIAL	W NOM.	L MAX.	E MAX.	C MIN.
42125-1	В	Yellow	.230	6	.050	Tin Plated Copper	.342	1.045	.875	.225
42125-2	В	Yellow	.230	8	.050	Tin Plated Copper	.342	1.045	.875	.225
42125-3	В	Yellow	.230	10	.050	Tin Plated Copper	.342	1.045	.875	.225

12-10 WIRE RANGE

(VINYL Insulation)

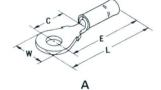
W E L

CATALOG NUMBER	TYPE	INSUL. COLOR	MAX. INSUL. DIAMETER	STUD SIZE	STOCK THICK.	MATERIAL	W NOM.	L MAX.	E MAX.	C MIN.
42120-1	В	Yellow	.230	6	.040	Tin Plated Copper	.375	1.045	.885	.270
42120-2	В	Yellow	.230	8	.040	Tin Plated Copper	.375	1.065	.885	.270
42120-3	В	Yellow	.230	10	.040	Tin Plated Copper	.375	1.065	.885	.270
42127-1	F	Yellow	.262	6	.040	Tin Plated Copper	342	1.035	.875	.255
42127-2	F	Yellow	.262	8	.040	Tin Plated Copper	.342	1.035	.875	.255
42127-3	F	Yellow	.262	10	.040	Tin Plated Copper	.342	1.035	.875	.255
42304-1	В	Yellow	.262	10	.040	Tin Plated Copper	.375	1.065	.885	.270
60919-1	F	Yellow	.310	10	.040	Tin Plated Copper	.342	1.035	.875	.255

DIAMOND-GRIP Terminals

24.20 WIRE RANGE

(Non-Insulated)



CATALOG NUMBER	TYPE	MAX. INSUL. DIAMETER	STUD SIZE	STOCK THICK.	MATERIAL	W NOM.	L MAX.	E MAX.	C MIN.
42815-1	Α	.100	8	.023	Tin Plated Copper	.312	.770	.605	.260

22-16 WIRE RANGE

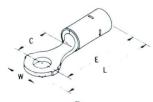
(Non-Insulated)

CATALOG NUMBER	TYPE	MAX. INSUL. DIAMETER	STUD SIZE	STOCK THICK.	MATERIAL	W NOM.	L MAX.	E MAX.	C MIN.
41164	Α	.125	6	.031	Tin Plated Copper	.218	.615	.500	.135
41447	Α	.125	6	.031	Tin Plated Copper	.281	.740	.590	.230
41448	Α	.125	8	.031	Tin Plated Copper	.281	.740	.590	.230
41310	Α	.125	10	.031	Tin Plated Copper	.281	.740	.590	.230
41019	Α	.125	.317 dia.	.031	Tin Plated Copper	.468	1.020	.775	.410
41250	Α	.135	6	.031	Tin Plated Copper	.218	.615	.500	.135
42034-1	Α	.135	6	.031	Tin Plated Copper	.280	.735	.585	.225
42034-2	Α	.135	8	.031	Tin Plated Copper	.280	.735	.585	.225
42034-3	Α	.135	10	.031	Tin Plated Copper	.280	.735	.585	.225

16-14 WIRE RANGE

(Non-Insulated)

Tin Plated Copper .342 .970 .800 .2
)



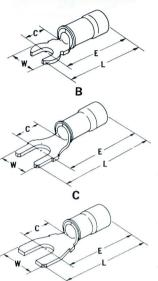
В

SPADE TONGUE

PIDG Terminals

22-16 WIRE RANGE





D

CATALOG NUMBER	TYPE	INSUL. COLOR	MAX. INSUL. DIAMETER	STUD SIZE	STOCK THICK.	MATERIAL	W NOM.	MAX.	E MAX.	C MIN.
41186	Α	Red	.125	6	.031	Tin Plated Copper	.286	.780	.635	.210
40956	Α	Red	.135	6	.031	Tin Plated Copper	.286	.780	.635	.210
41526	В	Red	.135	6	.031	Tin Plated Copper	.312	.805	.670	.245
60199-1	Α	Red	.135	6	.031	Tin Plated Copper	.255	.775	.635	.210
41739	В	Red	.135	8	.031	Tin Plated Copper	.312	.805	.670	.245
42811-1	Α	Red	.135	8	.031	Tin Plated Copper	.286	.780	.615	.190
41740	В	Red	.135	10	.031	Tin Plated Copper	.312	.805	.670	.245
42610-1	В	Red	.145	6	.031	Tin Plated Copper	.312	.805	.670	.245

16-14	WIRE	RANGE			(VINY	L Insul	ation)			
CATALOG NUMBER	TYPE	INSUL. COLOR	MAX. INSUL. DIAMETER	STUD SIZE	STOCK THICK.	MATERIAL	W NOM.	L MAX.	E MAX.	C MIN.
40832	В	Blue	.150	6	.031	Tin Plated Copper	.280	.755	.645	.225
40837	В	Blue	.150	10	.031	Tin Plated Copper	.312	.795	.665	.245
60138-1	D	Yellow	.160	8	.031	Tin Plated Copper	.390	.870	.680	.265
60139-1	D	Blue	.160	10	.031	Tin Plated Copper	.390	.870	.680	.265

 	AAIKE	RANGE						(VINY	L Insul	ation)
CATALOG NUMBER	ТҮРЕ	INSUL. COLOR	MAX. INSUL. DIAMETER	STUD SIZE	STOCK THICK.	MATERIAL	W NOM.	L MAX.	E MAX.	C MIN.
60078-1	С	Yellow	.275	10	.040	Tin Plated Copper	.406	1.320	1.040	.415

PLASTI-GRIP Terminals

22-16 WIRE RANGE

(VINYL Insulation)

CATALOG NUMBER	TYPE	INSUL. COLOR	MAX. INSUL. DIAMETER	STUD SIZE	STOCK THICK.	MATERIAL	W NOM.	MAX.	E MAX.	C Min.
60962-1	Α	Red	.145	4	.031	Tin Plated Copper	.218	.665	.550	.135
41920	Α	Red	.145	6	.031	Tin Plated Copper	.312	.795	.660	.245
41542	В	Red	.145	6	.031	Tin Plated Copper	.286	.770	.625	.210
61354-1	С	Red	.145	6	.031	Tin Plated Copper	.286	.890	.745	.210
41715	Α	Red	.145	8	.031	Tin Plated Copper	.312	.795	.660	.245
41716	Α	Red	.145	10	.031	Tin Plated Copper	.312	.795	.660	.245

16-14 WIRE RANGE

(VINYL Insulation)

CATALOG NUMBER	TYPE	COLOR	MAX. INSUL. DIAMETER	STUD	THICK.	MATERIAL	NOM.	L MAX.	E MAX.	C Min.
40788	Α	Blue	.170	6	.031	Tin Plated Copper	.312	.790	.640	.225
40848	Α	Blue	.170	6	.031	Tin Plated Copper	.280	.745	.640	.225
42071-0	С	Blue	.170	6	.031	Tin Plated Copper	.343	.870	.680	.265
40787	Α	Blue	.170	8	.031	Tin Plated Copper	.312	.780	.640	.225
40852	Α	Blue	.170	8	.031	Tin Plated Copper	.312	.785	.660	.245
42071-1	С	Blue	.170	8	.031	Tin Plated Copper	.343	.870	.680	.265
60361-1	С	Blue	.170	8	.031	Tin Plated Copper	.290	.770	.600	.185
40853	Α	Blue	.170	10	.031	Tin Plated Copper	.312	.785	.660	.245
42071-2	С	Blue	.170	10	.031	Tin Plated Copper	.343	.870	.680	.265

12-10 WIRE RANGE

(VINYL Insulation)

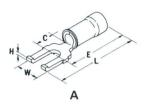
CATALOG NUMBER	TYPE	INSUL. COLOR	MAX. INSUL. DIAMETER	STUD SIZE	STOCK THICK.	MATERIAL	W NOM.	L MAX.	E MAX.	C MIN.
61043-1	D	Yellow	.230	10	.040	Tin Plated Copper	.406	1.305	1.025	.415

D

FLANGED SPADE **TONGUE**

PIDG Terminals

(VINYL Insulation)



CATALOG NUMBER	TYPE	INSUL. COLOR	MAX. INSUL. DIAMETER	STUD SIZE	STOCK THICK.	MATERIAL	W NOM.	MAX.	E MAX.	C MIN.
41842	Α	Red	.135	6	.031	Tin Plated Copper	.291	.845	.610	.185
41846	Α	Red	.135	6	.031	Tin Plated Copper	.291	.780	.610	.185
60846-1	Α	Red	.135	6	.031	Tin Plated Copper	.250	.780	.610	.185
41843	Α	Red	.135	8	.031	Tin Plated Copper	.291	.845	.610	.185
41847	Α	Red	.135	8	.031	Tin Plated Copper	.291	.780	.610	.185

16-14 WIRE RANGE

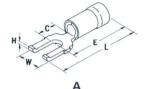
(VINYL Insulation)

CATALOG NUMBER	TYPE	INSUL. COLOR	MAX. INSUL. DIAMETER	STUD SIZE	STOCK THICK.	MATERIAL	W NOM.	MAX.	E MAX.	C MIN.
41821	Α	Blue	.160	6	.031	Tin Plated Copper	.290	.835	.605	.185
41825	Α	Blue	.160	6	.031	Tin Plated Copper	.290	.770	.605	.185
41822	Α	Blue	.160	8	.031	Tin Plated Copper	.290	.835	.605	.185

PLASTI-GRIP Terminals

22-16 WIRE RANGE

(VINYL Insulation)

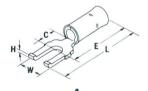


CATALOG NUMBER	TYPE	INSUL. COLOR	MAX. INSUL. DIAMETER	STUD SIZE	STOCK THICK.	MATERIAL	W NOM.	MAX.	E MAX.	C MIN.
41828	Α	Red	.145	6	.031	Tin Plated Copper	.291	.835	.600	.185
60135-1	Α	Red	.145	6	.031	Tin Plated Copper	.291	.770	.600	.185
42311-1	Α	Red	.145	8	.031	Tin Plated Copper	.291	.835	.600	.185

16-14 WIRE RANGE

(VINYL Insulation)

CATALOG NUMBER	TYPE	INSUL. COLOR	MAX. INSUL. DIAMETER	STUD SIZE	STOCK THICK.	MATERIAL	W NOM.	L MAX.	E MAX.	C MIN.
42038-2	Α	Blue	.170	6	.031	Tin Plated Copper	.290	.765	.600	.185
42597-1	Α	Blue	.170	8	.031	Tin Plated Copper	.290	.830	.600	.185
42038-3	Α	Blue	.170	8	.031	Tin Plated Copper	.290	.765	.600	.185



MOND-GRIP Terminals

22-16 WIRE RANGE

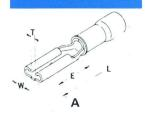
(Non-Insulated)

CATALOG NUMBER	TYPE	INSUL. COLOR	MÄX. INSUL. DIAMETER	STUD SIZE	STOCK THICK.	MATERIAL	W NOM.	L MAX.	E MAX.	C MIN.
42133-2	Α		.135	6	.031	Tin Plated Copper	.291	.780	.545	.185
42133-6	Α		.135	6	.031	Tin Plated Copper	.291	.715	.545	.185

FASTON RECEPTACLES

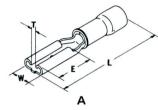
PIDG Receptacles 22-18 WIRE RANGE "110" Series

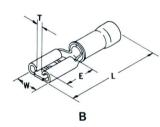
(NYLON Insulation)

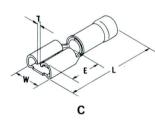


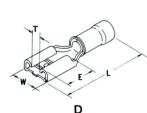
	CAT	LOOSE TAPE	BER			MAX.								
	STRIP FORM	LOOSE PIECE FORM	TAPE MOUNTED	TYPE	INSUL. COLOR	INSUL. DIAMETER	STOCK THICK.	MATERIAL	FITS TAB	W NOM.	MAX.	NOM.	NOM.	
	60893-1	60894-1	60894-2	Α	Trans.	.100	.012	Pre-Tin Brass	.032	.148	.734	.250	.025	
ľ	61059-1	61060-1	61060-2	Α	Trans.	.100	.012	Pre-Tin Brass	.020	.148	.734	.250	.025	
·	61047-1	61048-1	61048-2	Α	Trans.	.100	.012	Pre-Tin Brass	.016	.148	.734	.250	.025	
	350625-1	350626-1	350626-2	Α	Trans.	.100	.012	Gold Plated Brass	.032	.148	.734	.250	.025	
	350807-1	350808-1	350808-2	Α	Trans.	.110	.012	Pre-Tin Brass	.020	.148	.734	.250	.025	
	61254-1*	61255-1	de	Α	Trans.	.110	.012	Pre-Tin Brass	.032	.148	.734	.250	.025	
	441 D'	-1-						i i						

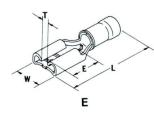
FASTON RECEPTACLES (cont'd)











PIDG Receptacles 16-14 WIRE RANGE "110" Series

(VINYI	Insu	lation)

STRIP FORM FORM MOUNTED MAX MAX					•					(,
STRIP DOSE TAPE	CAT	ALOG NUME	BER			MAY							
		LOOSE PIECE FORM		TYPE		INSUL.		MATERIAL		NOM.		NOM.	NOM.
	61190-1	61191-1		Α	Blue	.160	.016	Pre-Tin Brass	.016	.160	.756	.250	.025
STRIP COSE NOWNED FORM NOWNED TAPE NOWNED	61257-1	61258-1		Α	Blue	.170	.016	Pre-Tin Brass	.032	.160	.756	.250	.025
The Form	22-18	WIRE I	RANGE	"187	" Seri	es				(VI	NYL	Insula	tion)
STRIP LOSS FORM	CAT	ALOG NUMI	BER			MAY							
		PIECE		TYPE		INSUL.		MATERIAL			MAX.	NOM.	NOM.
The column The	60971-1	60972-1		В	Red	.135	.016	Brass	.020	.230	.756	.250	.038
STRIP COOSE FORM FORM	60971-2	60972-2	60972-3	В	Red	.135	.016	Tin Plated Brass	.020	.230	.756	.250	.038
STRIP LOOSE TAPE PIECE MOUNTED SOLOR DIAMETER THICK. MATERIAL FITS NO. MAX. NO. NO. NO. NO.	16-14	WIRE I	RANGE	"187	'' Seri	es				(V	INYL	Insula	tion)
STRIP FORM F	CAT	ALOG NUMI	BER	_	1000.00	MAY	to see a see a					1200	
		PIECE		TYPE		INSUL.		MATERIAL				NOM.	NOM.
STRIP FORM LOOSE FORM LOO	61696-1	61697-1	61697-2	В	Blue	.160	.016	Tin Plated Brass	.020	.230	.756	.250	.038
STRIP FORM LOOSE FORM NOWNEED TAPE FORM NOWNEED NOWNEE	22-18	WIRE I	RANGE	"205	'' Seri	es				(VI	NYL	Insula	tion)
Type FORM FO	CAT	ALOG NUMI	BER			MAY							
Control Cont		PIECE	TAPE MOUNTED	TYPE		INSUL.		MATERIAL					NOM.
C Red .135 .016 Brass .032 .250 .756 .250 .040	60816-1			С	Red	.135	.016	Brass	.020	.250	.756	.250	.025
Color Colo	60816-2	42888-1	42888-2	С	Red	.135	.016	Tin Plated Brass	.020	.250	.756	.250	.025
Table Tabl	60817-1				Red	.135	.016				.756	.250	.040
Table Tabl		***************************************			Red	10000	113,13,131		V. 505			100000000000000000000000000000000000000	.040
Table Tabl	350730-1:	‡350731-1	‡,	С	Red	.135	.016	Tin Plated Brass	.020	.250	.756	.250	.040
STRIP FORM LOOSE FORM TAPE FORM TYPE INSUL.	16-14	WIRE I	RANGE	"205	" Seri	es				(VI	NYL	Insula	tion)
STRIP FORM LOOSE FORM TAPE FORM TAPE FORM TAPE FORM TAPE FORM TAPE FORM LOOSE FORM TAPE FORM T	CAT	ALOG NUMI	BER			MAX.	07004		FITO	w		-	
60819-2 42747-2 42747-3 C Blue .160 .016 Tin Plated Brass .020 .250 .692 .250 .025 60818-1 42727-1 C Blue .160 .016 Brass .032 .250 .692 .250 .025 60818-2 42727-2 42727-3 C Blue .160 .016 Tin Plated Brass .032 .250 .692 .250 .025 CATALOG NUMBER STRIP FORM PIECE TAPE MOUNTED PIECE INSUL INSUL DIAMETER MAX. TYPE COLOR. INSUL. DIAMETER MAX. TYPE COLOR. INSUL. DIAMETER TIN DIAMETER FITS TAB NOM. MAX. NOM. MAX. NOM. MAX. NOM. NOM.		PIECE		TYPE		INSUL.		MATERIAL	TAB				NOM.
60818-1 42727-1 C Blue .160 .016 Brass .032 .250 .692 .250 .025 60818-2 42727-2 42727-3 C Blue .160 .016 Tin Plated Brass .032 .250 .692 .250 .025 CATALOG NUMBER STRIP FORM LOOSE FORM PIECE TAPE MOUNTED TYPE COLOR DIAMETER MAX. INSUL. DIAMETER THICK. THICK. MATERIAL TAB NOM. MAX. NOM. MAX. NOM. MAX. NOM. NOM. NOM. NOM. NOM. NOM. NOM. NOM. NOM. NOM.	60819-1	42747-1	42747-4	С	Blue	.160	.016	Brass	.020	.250	.692	.250	.025
60818-2 42727-2 42727-3 C Blue .160 .016 Tin Plated Brass .032 .250 .692 .250 .025 22-18 WIRE RANGE "250" Series (VINYL Insulation) CATALOG NUMBER STRIP FORM PIECE TAPE MOUNTED INSUL. DIAMETER STOCK THICK. MATERIAL FITS TAB W NOM. MAX. NOM. NOM.<	60819-2	42747-2	42747-3	С	Blue	.160	.016	Tin Plated Brass	.020	.250	.692	.250	.025
22-18 WIRE RANGE "250" Series (VINYL Insulation) CATALOG NUMBER STRIP FORM LOOSE FORM PIECE TAPE MOUNTED INSUL. DIAMETER STOCK THICK. MATERIAL FITS TAB W MAX. MAX. NOM. MAX. NOM. NOM. 60366-1 42599-1 42599-5 D Red .135 .018 Brass .032 .300 .850 .305 .065	60818-1	42727-1		С	Blue	.160	.016	Brass	.032	.250	.692	.250	.025
CATALOG NUMBER STRIP FORM LOOSE FORM PIECE TAPE MOUNTED INSUL. DIAMETER STOCK THICK. MATERIAL FITS TAB W NOM. L. B. NOM. NOM. 60366-1 42599-1 42599-5 D Red .135 .018 Brass .032 .300 .850 .305 .065	60818-2	42727-2	42727-3	С	Blue	.160	.016	Tin Plated Brass	.032	.250	.692	.250	.025
STRIP FORM LOOSE FORM PIECE TAPE MOUNTED TYPE LOOSE COLOR LINSUL. DIAMETER MAIL INSUL. DIAMETER STOCK THICK. MATERIAL FITS NOM. W MAX. L E NOM. TAPE NOM. 60366-1 42599-1 42599-5 D Red .135 .018 Brass .032 .300 .850 .305 .065	22-18	WIRE I	RANGE	"250	" Seri	es				(VI	NYL	Insula	tion)
STRIP FORM LOOSE FORM PIECE TAPE FORM MOUNTED TYPE COLOR DIAMETER INSUL. DIAMETER THICK. THICK. MATERIAL TAB NOM. MAX. NOM. NOM. NOM. NOM. NOM. NOM. NOM. NOM. 60366-1 42599-1 42599-5 D Red .135 .018 Brass .032 .300 .850 .305 .065	CAT	TALOG NU	JMBER		. No.	MAX.	CTOCK		FITE	w		-	
		FORM		TYPE		INSUL.		MATERIAL					NOM.
60366-2 42599-2 42599-4 D Red .135 .018 Tin Plated Brass .032 .300 .850 .305 .065	60366-1	42599-1	42599-5	D	Red	.135	.018	Brass	.032	.300	.850	.305	.065
	60366-2	42599-2	42599-4	D	Red	.135	.018	Tin Plated Brass	.032	.300	.850	.305	.065

60366-1	42599-1	42599-5	D	Red	.135	.018	Brass	.032	.300	.850	.305	.065
60366-2	42599-2	42599-4	D	Red	.135	.018	Tin Plated Brass	.032	.300	.850	.305	.065
60366-3	42599-3		D	Red	.135	.018	Silver Plated Brass	.032	.300	.850	.305	.065
60448-1	42628-1		D	Red	.135	.018	Brass	.032	.300	.850	.305	.065
60448-2	42628-2	42628-3	D	Red	.135	.018	Tin Plated Brass	.032	.300	.850	.305	.065
61204-1‡	61205-1‡	61205-4‡	E	Red	.135	.018	Brass	.032	.300	.850	.305	.065
61204-2‡	61205-2‡	61205-5‡	Е	Red	.135	.018	Tin Plated Brass	.032	.300	.850	.305	.065
61204-3‡	61205-3‡		Е	Red	.135	.018	Silver Plated Brass	.032	.300	.850	.305	.065
16-14	WIRE R	ANGE '	'250'	' Seri	es				(VI	NYL	Insula	tion)

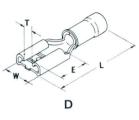
STRIP LOOSE TAPE				MAY							
LOOSE PIECE FORM	TAPE MOUNTED	TYPE	INSUL. COLOR	INSUL. DIAMETER	STOCK THICK.	MATERIAL	FITS TAB	W NOM.	MAX.	NOM.	NOM.
42332-1	42332-3	D	Blue	.160	.018	Brass	.032	.300	.850	.305	.065
42332-2	42332-4	D	Blue	.160	.018	Tin Plated Brass	.032	.300	.850	.305	.065
	LOOSE PIECE FORM 42332-1	LOOSE PIECE MOUNTED 42332-1 42332-3	LOOSE PIECE FORM TAPE MOUNTED TYPE 42332-1 42332-3 D	LOOSE PIECE MOUNTED TYPE COLOR 42332-1 42332-3 D Blue	LOOSE PIECE FORMTAPE MOUNTEDTYPEINSUL. COLORMAX. INSUL. DIAMETER42332-142332-3DBlue.160	LOOSE PIECE FORMTAPE MOUNTEDTYPEINSUL. COLORMAX. INSUL. DIAMETERSTOCK THICK.42332-142332-3DBlue.160.018	LOOSE PIECE FORM TAPE MOUNTED TYPE TYPE INSUL. COLOR MAX. INSUL. DIAMETER STOCK THICK. MATERIAL 42332-1 42332-3 D Blue .160 .018 Brass	LOOSE PIECE FORMTAPE MOUNTEDTYPEINSUL. COLORMAX. INSUL. DIAMETERSTOCK THICK.MATERIALFITS TAB42332-142332-3DBlue.160.018Brass.032	LOOSE PIECE FORMTAPE MOUNTEDTYPEINSUL. 	LOOSE FORM TAPE FORM TYPE TYPE INSUL. DIAMETER STOCK THICK. MATERIAL FITS TAB W MAX. 42332-1 42332-3 D Blue .160 .018 Brass .032 .300 .850	LOOSE PIECE FORMTAPE MOUNTEDTYPEINSUL. COLORMAX. INSUL. DIAMETERSTOCK THICK.MATERIALFITS TABW NOM.L MAX.E NOM.42332-142332-3DBlue.160.018Brass.032.300.850.305

•No Dimple ‡With Wire Stop



PIDG Receptacles 16-14 WIRE RANGE "250" Series

(VINYL Insulation)



CATA	LOG NUMB	ER			MAX.							
STRIP FORM	LOOSE PIECE FORM	TAPE MOUNTED	TYPE	INSUL. COLOR	INSUL. DIAMETER	STOCK THICK.	MATERIAL	FITS TAB	NOM.	MAX.	NOM.	NOM.
61170-1‡	61171-1‡	61171-3‡	Е	Blue	.160	.018	Brass	.032	.300	.850	.305	.065
61170-2‡	61171-2‡	61171-4‡	Е	Blue	.160	.018	Tin Plated Brass	.032	.300	.850	.305	.065
60449-1	60211-1	60211-3	D	Red	.160	.018	Brass	.032	.300	.850	.305	.065
60449-2	60211-2	60211-4	D	Red	.160	.018	Tin Plated Brass	.032	.300	.850	.305	.065
60450-1	60212-1	60212-3	D	Black	.160	.018	Brass	.032	.300	.850	.305	.065
60450-2	60212-2	60212-4	D	Black	.160	.018	Tin Plated Brass	.032	.300	.850	.305	.065
60451-1	60213-1	60213-3	D	White	.160	.018	Brass	.032	.300	.850	.305	.065
60451-2	60213-2	60213-4	D	White	.160	.018	Tin Plated Brass	.032	.300	.850	.305	.065
61428-1	61429-1	61429-2	D	Blue	.180	.018	Tin Plated Brass	.032	.300	.850	.305	.065

14-12† WIRE RANGE "250" Series

(VINYL Insulation)

	CAT	ALOG NUMI	BER			MAX.			92-94-FE	***			
>	STRIP FORM	LOOSE PIECE FORM	TAPE MOUNTED	TYPE	INSUL. COLOR	INSUL. DIAMETER	STOCK THICK		FITS TAB	NOM.	MAX.	NOM.	NOM.
•	60448-1	42628-1		D	Red	.135	.018	Brass	.032	.300	.850	.305	.065
	60448-2	42628-2	42628-3	D	Red	.135	.018	Tin Plated Brass	.032	.300	.850	.305	.065

E

12-10 WIRE RANGE "250" Series

(VINYL Insulation)

CA	TALOG NUM	BER			MAX.							
STRIP FORM	LOOSE PIECE FORM	TAPE MOUNTED	TYPE	INSUL. COLOR	INSUL. DIAMETER	STOCK THICK.	MATERIAL	FITS TAB	NOM.	MAX.	NOM.	T NOM.
61197-1	61198-1	61198-3	D	Yellow	.250	.018	Tin Plated Brass	.032	.300	1.012	.305	.065
61197-2	61198-2	61198-4	D	Yellow	.250	.018	Tin Pl. Phos. Bronze	.032	.300	1.012	.305	.065

22-18 WIRE RANGE "250" Series

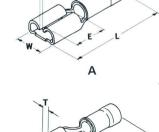
(NYLON Insulation)

CATA	LOG NUMB	ER			MAY							
STRIP FORM	LOOSE PIECE FORM	TAPE MOUNTED	TYPE	INSUL. COLOR	MAX. INSUL. DIAMETER	STOCK THICK.	MATERIAL	FITS TAB	NOM.	MAX.	NOM.	NOM.
60544-1	42844-1	42844-3	D	Yellow	.250	.018	Tin Plated Brass	.032	.300	1.012	.305	.065
60544-2	42844-2		D	Yellow	.250	.018	Tin Pl. Phos. Bronze	.032	.300	1.012	.305	.065

PLASTI-GRIP Receptacles

22-18 WIRE RANGE "187" Series

(VINYL Insulation)



В

CATALOG NUMBER			MAX.							
STRIP LOOSE TAPE FORM FORM MOUNTED	TYPE	INSUL. COLOR	INSUL. DIAMETER	STOCK THICK.	MATERIAL	FITS TAB	NOM.	MAX.	NOM.	NOM.
61516-2	Α	Red	.135	.016	Tin Plated Brass	.020	.230	.795	.250	.038
22-18 WIRE RANGE '	'250''	Serie	s				(VIN	YL In	sulati	ion)
61167-1 350176-1 350176-2	Α	Red	.135	.018	Tin Plated Brass	.032	.300	.880	.305	.065
16-14 WIRE RANGE "	250"	Series	6				(VII	NYL I	nsula	tion)
485059-1 485054-2 485054-1	Α	Blue	.170	.018	Tin Plated Brass	.032	.300	.930	.305	.065
350670-1‡350671-1‡350671-2	‡ В	Blue	.170	.018	Tin Plated Brass	.032	.300	.930	.305	.065
12-10 WIRE RANGE "	250''	Series	3		,		(VIN	IYL Ir	ısulat	ion)
350562-1 350563-1 350563-2	Α	Yellow	.250	.018	Tin Plated Brass	.032	.300	1.035	.305	.065

[‡]With Wire Stop

[†]Limited to 6,470 circular mil area

ENGINEERING NOTES







Terminals and Splices for Automatic Machine Application

OPEN BARREL RINGS AND SPADES

applied with automatic machines





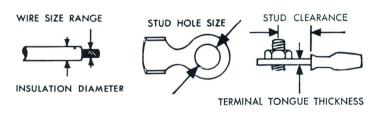
Explanatory Note This catalog contains a complete listing of AMP* open barrel terminals designed for automachine application. It is designed to fit into any technical catalog library concerned with electrical circuits and their terminations. This volume has been designed for maximum ease in locating any item. The specification tables are by tongue style. Within each of these categories, the catalog is further subdivided by wire barrel type. A final division is by wire range.

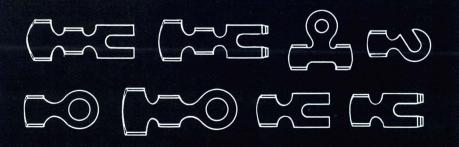
Before You Order

To help you choose the AMP product best suited to your requirements, the following information about each item is included in the tabular data where applicable: wire size range, insulation diameter accommodation, stock thickness, type of metal and plating used, and physical measurements.

With your initial order of AMP products for automachine application, please forward 50 feet of each type of wire you plan to use. If a wire sample is not available, a full description of your wire, including number of strands, individual strand size, and insulation diameter should be sent with your order.

AMP INCORPORATED has standardized its open barrel line on the products listed in this catalog. However, to fit unusual applications, AMP has developed many special items through its Development Engineering Department and stands ready to design and produce any type to meet your requirements.





"F" Crimp with Insulation Support

AMP Open Barrel Terminals are made in strip form, wound on reels. They all feature an open barrel construction. In the standard "F" crimp design, the open barrel consists of two wings that are wrapped around the conductor strands and butted together in a tight seam. The crimping action of the tool dies is a precise mechanical operation that creates the exact crimp with each cycle of the machine. You can be sure, therefore, of the unvarying uniformity of all units.

The insulation support feature was developed by AMP for applications where vibration tends to be excessive. This design offers the same fine quality characteristics found in the standard line plus firm, fully circumferential support to the wire insulation.

The additional insulation support consists of two extra wings on the standard "F" crimp barrel which are wrapped around the wire insulation. This prevents harmful flexing of the wire at the termination point and deters fraying of the wire insulation. Because it increases the already significant tensile strength of the regular crimp, the vibration resistance is great enough for severe vibration problems.



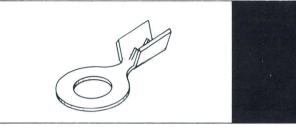


Insulation Piercing Crimp

The insulation piercing line enjoys a durable popularity with electrical circuitry manufacturers because of the simplicity of attachment. The barrel contains two perpendicular lances that drive through the wire insulation to make contact with the conductor within. Consequently, one step in circuitry termination, wire stripping, is eliminated.

Tensile characteristics vary, depending on the type of wire insulation. Because the barrel wraps around the insulation, it deters insulation fraying. The insulation piercing line is a low-cost, high-speed attachment suitable for many applications.

In general, insulation piercing items can be used on both stranded and tinsel wire, where high currents, intense vibration and mechanical loads are not critical factors.





Stud Sizes

STUD SIZE	MAJOR DIA. Stud	MIN. DIA. STUD HOLE
0	.060	.064
1	.073	.077
2	.086	.090
3	.099	.103
4	.112	.116
5	.125	.130
6	.138	.142
8	.164	.168
10	.190	.194
12	.216	.220

STUD SIZE	MAJOR DIA. Stud	MIN. DIA. STUD HOLE
14	.242	.246
1/4	.250	.260
5/16	.312	.323
3/8	.375	.385
7/16	.437	.448
1/2	.500	.510
5/8	.625	.651
3/4	.750	.776
7/8	.875	.901
1	1.000	1.026

RING TONGUE



A Wire Range: 24-10

INSULAT	ION S	UPPOR	т								
CATALOG		WIRE	INSULATION	HOLE	STUD	STOCK	MATERIAL/	T	NOM	INAL	
NUMBER	TYPE	RANGE	DIA. RANGE	DIA.	SIZE	THICK- NESS	FINISH	W	L	E	С
41695	Α	24-20	.080100	.070	_	.020	Brass	.290	.630	.485	.250
41696	Α	24-20	.080100	.070	_	.020	Brass/Tin	.290	.630	.485	.250
41575	Α	24-20	.080100	.119	4	.020	Brass	.290	.630	.485	.250
41579	Α	24-20	.080100	.119	4	.020	Brass/Tin	.290	.630	.485	.250
41576	Α	24-20	.080100	.145	6	.020	Brass	.290	.630	.485	.250
41580	А	24-20	.080100	.145	6	.020	Brass/Tin	.290	.630	.485	.250
41577	Α	24-20	.080100	.171	8	.020	Brass	.290	.630	.485	.250
41581	Α	24-20	.080100	.171	8	.020	Brass/Tin	.290	.630	.485	.250
60382-1	А	24-20	.080100	.171	8	.020	Brass/Pre-Tin Lead	.290	.630	.485	.250
41578	Α	24-20	.080100	.197	10	.020	Brass	.290	.630	.485	.250
41582	Α	24-20	.080100	.197	10	.020	Brass/Tin	.290	.630	.485	.250
60668-1	Α	24-20	.080100	.145	6	.018	Brass	.290	.630	.485	.250
60668-2	Α	24-20	.080100	.145	6	.018	Brass/Tin	.290	.630	.485	.250
60669-1	Α	24-20	.080100	.171	8	.018	Brass	.290	.630	.485	.250
60669-2	Α	24-20	.080100	.171	8	.018	Brass/Tin	.290	.630	.485	.250
60670-1	А	24-20	.080100	.197	10	.018	Brass	.290	.630	.485	.250
60670-2	Α	24-20	.080100	.197	10	.018	Brass/Tin	.290	.630	.485	.250
61149-1	Α	24-20	.080100	.197	10	.020	Brass/Tin	.290	.630	.485	.250
42165-1	A •	24-20	.048078	.128		.016	Brass	.186	.521	.428	.150
42165-2	A •	24-20	.048078	.128	_	.016	Brass/Tin	.186	.521	.428	.150
60553-1	A •	24-20	.048078	.145	6	.014	Brass/Tin	.250	.597	.447	.220
60554-1	A •	24-20	.048078	.171	8	.014	Brass/Tin	.300	.597	.447	.220
60555-1	A •	24-20	.048078	.197	10	.014	Brass/Tin	.300	.597	.447	.220
60555-2	A •	24-20	.048078	.197	10	.014	Brass	.300	.597	.447	.220
485003-1	Α	22-18	.120170	.171	8	.020	Steel/Pre-Nickel	.296	.637	.494	.234
60061-1	Α	20-18	.070100	.265	1/4	.031	Copper	.468	.982	.748	.437
60061-2	Α	20-18	.070100	.265	1/4	.031	Copper/Tin	.468	.982	.748	.437
41711	Α	20-18	.070100	.265	1/4	.030	Brass/Tin	.468	.982	.748	.437
42674-1	Α	20-18	.070100	.328	5/16	.030	Brass	.468	.982	.748	.437
41013	Α	20-18	.070100	.328	5/16	.030	Brass/Tin	.468	.982	.748	.437
42355-1	Α	20-18	.060110	.095	_	.020	Brass	.296	.642	.494	.234
42355-2	Α	20-18	.060110	.095	_	.020	Brass/Tin	.296	.642	.494	.234
42121-1	Α	20-18	.060110	.126	_	.020	Brass	.296	.642	.494	.234
42121-2	Α	20-18	.060110	.126	_	.020	Brass/Tin	.296	.642	.494	.234
40-31	Α	20-18	.060110	.145	6	.020	Brass	.296	.642	.494	.234
40697	Α	20-18	.060110	.145	6	.020	Brass/Tin	.296	.642	.494	.234
40732	Α	20-18	.060110	.171	8	.020	Brass	.296	.642	.494	.234
40698	Α	20-18	.060110	.171	8	.020	Brass/Tin	.296	.642	.494	.234
40733	Α	20-18	.060110	.197	10	.020	Brass	.296	.642	.494	.234
40699	Α	20-18	.060110	.197	10	.020	Brass/Tin	.296	.642	.494	.234
42036-0	A •	20-18	.080110	.145	6	.020	Brass	.296	.662	.514	.234
42037-0	A •	20-18	.080110	.145	6	.020	Brass/Tin	.296	.662	.514	.234
42036-3	A •	20-18	.080110	.145	6	.020	Copper	.296	.662	.514	.234
42036-1	A •	20-18	.080110	.171	8	.020	Brass	.296	.662	.514	.234
42037-1	A •	20-18	.080110	.171	8	.020	Brass/Tin	.296	.662	.514	.234
42036-4	A •	20-18	.080110	.171	8	.020	Copper	.296	.662	.514	.234
42036-2	A •	20-18	.080110	.197	10	.020	Brass	.296	.662	.514	.234
42037-2	A •	20-18	.080110	.197	10	.020	Brass/Tin	.296	.662	.514	.234
42036-5	A •	20-18	.080110	.197	10	.020	Copper	.296	.662	.514	.234
† Applica	ator fee	d from s	ide — all oth	ers ar	e end	feed.					

Serrated Wire Barrel

RING TONGUE (cont'd)



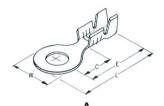
Wire Range: 24-10

INSIII AT	ION	SUPPORT	(Cont'd)								
		WIDE		HOLE	CTUD	STOCK	MATERIAL /		NON	IINAL	
CATALOG NUMBER	TYPE	WIRE RANGE	INSULATION DIA. RANGE	DIA.	STUD	THICK- NESS	MATERIAL/ FINISH	w	L	E	С
350187-1	Α	20-16	.125165	.171	8	.020	Brass/Tin	.300	.700	.550	.230
61447-1	Α	20-16	.125165	.197	10	.020	Brass	.300	.700	.550	.230
60700-1	Α	20-16	.080120	.345	_	.020	Steel/Tin	.468	.982	.748	.437
485002-1	Α	20-16	.080120	.312	_	.020	Brass/Tin	.468	.982	.748	.437
60700-2	Α	20-16	.080120	.265	1/4	.020	Brass/Tin	.468	.982	.748	.437
60700-3	Α	20-16	.080120	.265	1/4	.020	Brass	.468	.982	.748	.437
60547-1	A •	18-16	.075110	.145	6	.018	Brass/Tin	.250	.654	.505	.225
60548-1	A •	18-16	.075110	.171	8	.018	Brass/Tin	.300	.650	.505	.225
60549-1	A •	18-16	.075110	.197	10	.018	Brass/Tin	.300	.650	.505	.225
41519	Α	18-14	.100140	.145	6	.031	Copper/Tin	.342	.783	.612	.305
60260-1	Α	18-14	.100140	.127	_	.030	Brass	.342	.783	.612	.305
42017	Α	18-14	.100140	.127	_	.030	Brass/Tin	.342	.783	.612	.305
40659	Α	18-14	.100140	.145	6	.030	Brass	.342	.783	.612	.305
40723	Α	18-14	.100140	.145	6	.030	Brass/Tin	.342	.783	.612	.305
40660	Α	18-14	.100140	.171	8	.030	Brass	.342	.783	.612	.305
40724	Α	18-14	.100140	.171	8	.030	Brass/Tin	.342	.783	.612	.305
40661	Α	18-14	.100140	.197	10	.030	Brass	.342	.783	.612	.305
40725	Α	18-14	.100140	.197	10	.030	Brass/Tin	.342	.783	.612	.305
42569-1	Α	18-14	.100140	.206	_	.030	Brass	.342	.783	.612	.305
42007	Α	18-14	.100140	.206	_	.030	Brass/Tin	.342	.783	.612	.305
40879	Α	18-14	.100140	.218	_	.030	Brass	.342	.783	.612	.305
60744-1	Α	18-14	.120160	.197	10	.025	Brass	.342	.789	.618	.305
60744-2	Α	18-14	.120160	.197	10	.025	Brass/Tin	.342	.789	.618	.305
60024-1	Α	18-14	.100140	.171	8	.025	Brass	.342	.783	.612	.305
60024-2	Α	18-14	.100140	.171	8	.025	Brass/Tin	.342	.783	.612	.305
60433-1	Α	18-14	.100140	.197	10	.025	Brass	.342	.783	.612	.305
60433-2	Α	18-14	.100140	.197	10	.025	Brass/Tin	.342	.783	.612	.305
60625-1	Α	18-14	.100140	.265	1/4	.025	Brass/Tin	.342	.783	.612	.305
41558-1	Α	18-14	.120170	.145	6	.020	Steel/Pre-Nickel	.296	.640	.494	.234
61554-1	Α	18-14	.120170	.096	_	.020	Brass/Pre-Tin	.296	.640	.494	.234
41558	Α	18-14	.120170	.145	6	.020	Brass	.296	.640	.494	.234
41330	Α	18-14	.120170	.145	6	.020	Brass/Tin	.296	.640	.494	.234
40623	Α	18-14	.120170	.145	6	.020	Copper/Tin	.296	.640	.494	.234
41559	Α	18-14	.120170	.171	8	.020	Brass	.296	.640	.494	.234
41332	Α	18-14	.120170	.171	8	.020	Brass/Tin	.296	.640	.494	.234
40624	Α	18-14	.120170	.171	8	.020	Copper/Tin	.296	.640	.494	.234
41560	Α	18-14	.120170	.197	10	.020	Brass	.296	.640	.494	.234
41333	Α	18-14	.120170	.197	10	.020	Brass/Tin	.296	.640	.494	.234
350199-1	Α	18-14	.120175	.197	10	.020	Steel/Nickel	.342	.783	.612	.305
640102-1	Α	18-14	.140190	.171	8	.030	Brass/Tin	.342	.784	.608	.305
40625	Α	18-14	.120170	.197	10	.020	Copper/Tin	.342	.784	.608	.305
60516-1	A	18-14	.120170	.197	10	.020	Stainless Steel	.296	.640	.494	.234
41333-1	A	18-14	.120170	.197	10	.020	Steel/Pre-Nickel	.296	.640	.494	.234
61397-1	A	18-14	.140190	.197	10	.030	Brass/Tin	.342	.784	.479	.305
61071-1	A •	18-14	.130190	.171	8	.025	Steel/Nickel	.343	.787	.615	.220
61071-2	A •	18-14	.130190	.145	6	.025	Steel/Nickel	.343	.787	.615	.220
61563-1	A •	18-14	.130190	.197	10	.025	Steel/Nickel	.343	.787	.615	.220
42750-1	A	16-14	.120180	.197	10	.030	Brass		1.046	.811	.384
42750-2	A	16-14	.120180	.197	10	.030	Brass/Tin		1.046	.811	.384
42751-1	A	16-14	.120180	.257		.030	Brass		1.046	.811	.384
42751-2	A	16-14	.120180	.257		.030	Brass/Tin		1.046	.811	.384
42938-1	A	16-14	.120180	.281		.030	Brass		1.046	.811	.384
12333-1		10-14	.120100	.201		.000	51433				.504

[†] Applicator feed from side — all others are end feed.

• Serrated Wire Barrel

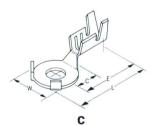
RING TONGUE (cont'd)



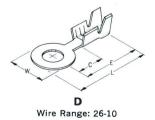
Wire Range: 24-10



Wire Range: 20-10



Wire Range: 24-20



INSULA	TIOIT	N SUP	PORT (Con	t'd)							
			A Seminario		STUD	STOCK	MATERIAL /	A STATE OF	NOM	INAL	
CATALOG NUMBER	TYPE	RANGE	DIA. RANGE	HOLE DIA.	SIZE	THICK- NESS	MATERIAL/ FINISH	W	L	E	С
42938-2	Α	16-14	.120180	.281		.030	Brass/Tin	.470 1.	046	.811	.384
42752-1	Α	16-14	.120180	.323	-	.030	Brass	.470 1.	046	.811	.384
42752-2	Α	16-14	.120180	.323	=	.030	Brass/Tin	.470 1.	046	.811	.384
350195-1	A •	16-12	.225275 or (2) .140 Max	.197	10	.025	Brass/Tin	.343 .	.786	.615	.280
350195-2	A•	16-12	.225275 or (2) .140 Max	.197	10	.025	Steel/Tin	.343	.786	.615	.280
60399-1	Α	12-10	.150210	.197	10	.040	Copper/Tin	.535 1.0	047	.780	.406
42722-1	Α	12-10	.150210	.197	10	.030	Brass	.470 1.0	072	.839	.406
41124	Α	12-10	.150210	.197	10	.030	Brass/Tin	.470 1.0	072	.839	.406
42622-1	Α	12-10	.190270	.197	10	.030	Steel/Nickel	.470 1.0	046	.811	.406
42723-1	Α	12-10	.150210	.257	_	.030	Brass	.470 1.0	072	.839	.406
41125	Α	12-10	.150210	.257	_	.030	Brass/Tin	.470 1.0	072	.839	.406
61844-1	Α	12-10	.150210	.265	1/4	.040	Copper/Tin	.535 1.0	048	.780	.406
42724-1	Α	12-10	.150210	.323	_	.030	Brass	.470 1.0	072	.839	.406
41126	Α	12-10	.150210	.323	-	.030	Brass/Tin	.470 1.0	072	.839	.406
60060-1	В	20-18	.070100	.204 S q	. —	.031	Copper	.468 .9	982	.748	.437
60060-2	В	20-18	.070100	.204 Sq	. —	.031	Copper/Tin	.468 .9	982	.748	.437
60400-1	В	12-10	.150210	.205 S q	. —	.040	Copper/Tin	.535 1.0	047	.780	.406
61623-1	c•	24-20 or (2) 24	.040095 or (2) .048 Max.	.200	_	.020	Brass/Tin	.375	750	.560	.310
61623-2	c•	24-20 or (2) 24	.040095 or (2) .048 Max.	.200		.020	Brass	.375 .:	750	.560	.310
										7/21	
60007-1	D	26-22	.040060	.100	_	.014	Brass	.190 .4	425	.330	.130
60007-2	D	26-22	.040060	.100	1	.014	Brass/Tin	.190 .4	425	.330	.130
42547-1	D	26-22	.040060	.119	4	.014	Brass	.190 .4	425	.330	.130
42547-2	D	26-22	.040060	.119	4	.014	Brass/Tin	.190 .4	425	.330	.130
42547-3	D	26-22	.040060	.119	4	.014	Brass/Gold	.190 .	425	.330	.130
42547-4	D	26-22	.040060	.119	4	.014	Brass/Pre-Tin Lead	.190 .4	425	.330	.130
61568-1	D	26-22	.040060	.130	_	.014	Brass	.190 .4	425	.330	.130
61312-1	D	26-22	.070110	.100	_	.016	Brass	.190 .	455	.365	.130
60974-1	D•	24-20	.030060	.215	_	.014	Brass/Tin	.345	573	.400	.210
42925-1	D	22-20	.070100	.071	_	.025	Brass	.210 .	457	.352	.165
42925-2	D	22-20	.070100	.071		.025	Brass/Tin	.210 .	457	.352	.165
42022-0	D	22-20	.070100	.099	_	.025	Brass	.210 .	457	.352	.165
42022-1	D	22-20	.070100	.099	-	.025	Brass/Tin	.210 .	457	.352	.165
42022-2	D	22-20	.070100	.119	4	.025	Brass	.210 .	457	.352	.165
42022-3	D	22-20	.070100	.119	4	.025	Brass/Tin	.210 .	457	.352	.165
42022-4	D	22-20	.070100	.125		.025	Brass	.210 .	457	.352	.165
42022-5	D	22-20	.070100	.125	-	.025	Brass/Tin	.210 .	457	.352	.165
60292-1	D	22-20	.070100	.132	_	.025	Brass	.210 .	457	.352	.165
60292-2	D	22-20	.070100	.132	_	.025	Brass/Tin	.210 .	457	.352	.165
60292-3	D	22-20	.070100	.132		.025	Stainless Steel	.210 .	457	.352	.165
60739-3	D	22-20	.070110	.078	-	.020	Brass	.210 .	457	.352	.165
60786-1	D•	22-20	.110150	.099		.020	Brass	.190 .	450	.352	.135
60786-2	D.	22-20	.110150	.099	-	.020	Brass/Tin	.190 .	450	.352	.135
350083-1	D	22-20	.070110	.082	-	.020	Brass/Tin	.210 .	457	.352	.165
60739-1	D	22-20	.070110	.099	-	.020	Brass	.210 .	457	.352	.165
60739-2		22-20	.070110	.099	-	.020	Brass/Tin	.210 .	457	.352	.165
† Applie • Serra			om side — all rel	others	are end	feed.					

RING TONGUE (cont'd)



Wire Range: 26-10

INSULA	TION	SUPPO	RT (Cont'd	1)							
CATALOG		WIRE	INSULATION	HOLE	STUD	STOCK	MATERIAL/	1511	NOM	INAL	
NUMBER	TYPE	RANGE	DIA. RANGE	DIA.	SIZE	THICK- NESS	FINISH	W	L	E	С
60299-1	D	22-20	.070110	.125	_	.020	Brass/Tin	.210	.457	.352	.165
41471	D	20-16	.100135	.156		.025	Brass	.246	.467	.352	.165
41472	D	20-16	.100135	.156	_	.025	Brass/Tin	.246	.467	.352	.165
42220-3	D	20-16	.075110	.065	_	.025	Brass	.246	.460	.352	.165
42220-1	D	20-16	.075110	.085	_	.025	Brass	.246	.460	.352	.165
42220-2	D	20-16	.075110	.085	_	.025	Brass/Tin	.246	.460	.352	.165
41406	D	20-16	.075110	.099	_	.025	Brass	.246	.460	.352	.165
60261-1	D	20-16	.075110	.119	4	.025	Brass	.246	.460	.352	.165
40799	D	20-16	.075110	.119	4	.025	Brass/Tin	.246	.460	.352	.165
42721-1	D	20-16	.075110	.132	_	.025	Brass	.246	.460	.352	.165
42721-2	D	20-16	.075110	.132	_	.025	Brass/Tin	.246	.460	.352	.165
41859	D	20-16	.075110	.155	_	.025	Brass	.246	.460	.352	.165
40544	D	20-16	.075110	.155	_	.025	Brass/Tin	.246	.460	.352	.165
42175-3	D	16-14	.120180	.145	6	.032	Steel	.375	.865	.678	.312
42175-4	D	16-14	.120180	.145	6	.032	Steel/Tin	.375	.865	.678	.312
42176-3	D	16-14	.120180	.171	8	.032	Steel	.375	.865	.678	.312
42176-4	D	16-14	.120180	.171	8	.032	Steel/Tin	.375	.865	.678	.312
42176-5	D	16-14	.120180	.171	8	.032	Steel/Nickel	.375	.865	.678	.312
42177-4	D	16-14	.120180	.197	10	.032	Steel/Tin	.375	.865	.678	.312
60155-1	D	16-14	.120180	.197	10	.032	Steel/Nickel	.375	.865	.678	.312
42178-3	D	16-14	.120180	.203	_	.032	Steel	.375	.865	.678	.312
42178-4	D	16-14	.120180	.203	_	.032	Steel/Tin	.375	.865	.678	.312
42179-3	D	16-14	.120180	.250	14	.032	Steel	.375	.865	.678	.312
42179-4	D	16-14	.120180	.250	14	.032	Steel/Tin	.375	.865	.678	.312
42180-3	D	16-14	.120180	.265	1/4	.032	Steel	.375	.865	.678	.312
42180-4	D	16-14	.120180	.265	1/4	.032	Steel/Tin	.375	.865	.678	.312
42177-6	D	16-14	.120180	.197	10	.031	Steel/Pre-Nickel	.375	.865	.678	.312
42175-1	D	16-14	.120180	.145	6	.030	Brass	.375	.865	.678	.312
42175-2	D	16-14	.120180	.145	6	.030	Brass/Tin	.375	.865	.678	.312
42176-1	D	16-14	.120180	.171	8	.030	Brass	.375	.865	.678	.312
42176-2	D	16-14	.120180	.171	8	.030	Brass/Tin	.375	.865	.678	.312
41017	D	16-14	.120180	.171	8	.030	Brass/Tin	.375	.873	.686	.312
41163	D	16-14	.120180	.197	10	.030	Brass	.375	.873	.686	.312
42177-1	D	16-14	.120180	.197	10	.030	Brass	.375	.865	.678	.312
42177-2	D	16-14	.120180	.197	10	.030	Brass/Tin	.375	.865	.678	.312
40994	D	16-14	.120180	.197	10	.030	Brass/Tin	.375	.873	.686	.312
42178-1	D	16-14	.120180	.203		.030	Brass	.375	.865	.678	.312
42178-2	D	16-14	.120180	.203		.030	Brass/Tin	.375	.865	.678	.312
42179-1	D	16-14	.120180	.250	14	.030	Brass	.375	.865	.678	.312
41032	D	16-14	.120180	.250	14	.030	Brass/Tin	.375	.873	.686	.312
42179-2	D	16-14	.120180	.250	14	.030	Brass/Tin	.375	.865	.687	.312
42180-1	D	16-14	.120180	.265	1/4	.030	Brass	.375	.865	.678	.312
42180-2	D	16-14	.120180	.265	1/4	.030	Brass/Tin	.375	.865	.678	.312
41415	D	16-14	.120180	.265	1/4	.030	Brass/Tin	.375	.873	.686	.312
42807-1	D	16-14	.120180	.150	-	.020	Steel/Pre-Nickel	.375	.873	.686	.312
41294	D	16-14	.120180	.197	10	.020	Brass	.375	.873	.686	.312
41632	D	16-14	.120180	.197	10	.020	Brass/Tin	.375	.873	.686	.312
41205	D	16-14	.120180	.197	10	.020	Steel/Tin	.375	.873	.686	.312
42807-2	D	16-14	.120180	.197	10	.020	Steel/Pre-Nickel	.375	.873	.686	.312
† Applic	ator fe	ed from	side — all ot	hers a	re end	feed.					

[†] Applicator feed from side — all others are end feed

Serrated Wire Barrel

RING TONGUE (cont'd)



Wire Range: 26-10



E Wire Range: 20-18



Wire Range: 22-16



G Wire Range: 20-16



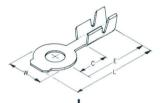
Wire Range: 14-6

CATALOG		WIRE	INSULATION	HOLE	STUD	STOCK	MATERIAL/	MARTI	NOM	INAL	
NUMBER	TYPE	RANGE	DIA. RANGE	DIA.	SIZE	THICK- NESS	FINISH	W	L	E	С
41660-1	D	16-14	.120180	.240	_	.020	Brass/Tin	.375	.873	.686	.31
41659	D	16-14	.120180	.265	1/4	.020	Brass	.375	.873	.686	.31
41660	D	16-14	.120180	.265	1/4	.020	Brass/Tin	.375	.873	.686	.31
61424-1	D	12-10	.170210	.145	6	.040	Brass/Tin	.343	.912	.750	.34
42863-1	D	12-10	.170210	.171	8	.040	Brass	.343	.912	.750	.34
42863-2	D	12-10	.170210	.171	8	.040	Brass/Tin	.343	.912	.750	.34
42864-1	D	12-10	.170210	.197	10	.040	Brass	.343	.912	.750	.34
42864-2	D	12-10	.170210	.197	10	.040	Brass/Tin	.343	.912	.750	.34
60043-1	E●	20-18	.060110	.071	_	.020	Brass	.246	.599	.514	.23
60043-2	E•	20-18	.060110	.071	_	.020	Brass/Tin	.246	.599	.514	.23
										110	
42348-1	F	22-18	.075120	.171	8	.020	Brass	.285	.610	.468	.21
42348-2	F	22-18	.075120	.171	8	.020	Brass/Tin	.285	.610	.468	.21
42996-1	F	20-16	.075120	.189		.030	Brass	.270	.603	.468	.21
42996-2	F	20-16	.075120	.189	_	.030	Brass/Tin	.270	.603	.468	.21
60840-1	F	20-16	.075120	.078		.020	Brass	.270	.603	.468	.21
61353-1	F	20-16	.075120	.145	6	.020	Brass/Tin	.270	.603	.468	.21
40505	F	20-16	.075120	.171	8	.020	Brass	.270	.603	.468	.21
40888	F	20-16	.075120	.171	8	.020	Brass/Tin	.270	.603	.468	.21
41199	F	20-16	.075120	.171	8	.020	Steel/Pre-Nickel	.270	.603	.468	.21
42062	F	20-16	.075120	.171	8	.020	Stainless Steel	.270	.603	.468	.21
41852	F	20-16	.075120	.189	_	.020	Brass	.270	.603	.468	.21
42901-1	F	20-16	.075120	.189		.020	Brass/Tin	.270	.603	.468	.21
120012		2010	10701120	.105		.020	D14337 1111				
61655-1	G	20-16	.075110	.084		.025	Brass	.204	.460	.352	.16
61906-1	G	20-16	.075110	.084		.025	Brass	.190	.460	.352	.16
61734-1	G	20-16	.075110	.099		.025	Brass	.185	.460	.352	.16
42065-0	G	20-16	.075110			.025		.204	.460	.352	.16
42065-0	G	20-16		.099	_		Brass /Tin	.204	.460	.352	.16
	- 186		.075110	100000000000000000000000000000000000000		.025	Brass/Tin	The second second		.352	
42065-1	G	20-16	.075110	.119	4	.025	Brass	.204	.460		.16
42065-4	G	20-16	.075110	.119	4	.025	Brass/Tin	.204	.460	.352	.16
42065-2	G	20-16	.075110	.125	_	.025	Brass	.204	.460	.352	.10
42065-5	G	20-16	.075110	.125		.025	Brass/Tin	.204	.460	.352	.10
41.601								تاروا ا		75.	_
41601	н	14-12	.170210	.145	6	.040	Brass		.972		
41602	Н	14-12	.170210	.171	8	.040	Brass	.425	.972	.750	-
41603	Н	14-12	.170210	.197	10	.040	Brass	.425			
42639-1	Н	14-12	.170210	.197	10	.040	Brass/Tin	.425	.972	.750	.3
41604	н	14-12	.170210	.265	1/4	.040	Brass	.425	.972	.750	.3
42607-1	Н	14-12	.170210	.265	1/4	.040	Brass/Tin	.425	.972	.750	.3
40604	Н	14-12	.130180	.145	6	.040	Brass	.425	200	.750	.3
40605	Н	14-12	.130180	.171	8	.040	Brass	.425		.750	.3
40605-1	Н	14-12	.130180	.171	8	.040	Brass/Tin		.972	.750	.3
40606	Н	14-12	.130180	.197	10	.040	Brass	.425		.750	.3
40960	Н	14-12	.130180	.197	10	.040	Brass/Tin	.425	.972	.750	.3

RING TONGUE (cont'd)



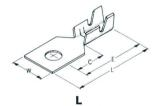
Wire Range: 14-6



Wire Range: 20-18



Wire Range: 24-20



Wire Range: 26-16



M Wire Range: 26-20

Serrated Wire Barrel

INSULA	TION	SUPPO	RT (Cont'd)						
CATALOG NUMBER	TYPE	WIRE RANGE	INSULATION DIA. RANGE	HOLE DIA.	STUD SIZE	STOCK THICK- NESS	MATERIAL/ FINISH	W L	MINAL E	С
40609	Н	14-12	.130180	.265	1/4	.040	Brass	.425 .97	2 .750	.344
40973	Н	14-12	.130180	.265	1/4	.040	Brass/Tin	.425 .97	2 .750	.344
60485-1	Н	14-12	.150210	.197	10	.030	Brass/Tin	.425 .97	2 .750	.344
60485-2	Н	14-12	.150210	.197	10	.030	Steel/Nickel	.425 .97	2 .750	.344
42181-1	Н	10-8	.190230	.145	6	.040	Brass	.425 .97	2 .750	.344
42181-2	Н	10-8	.190230	.145	6	.040	Brass/Tin	.425 .97	2 .750	.344
42182-1	Н	10-8	.190230	.171	8	.040	Brass	.425 .97	2 .750	.344
42182-2	Н	10-8	.190230	.171	8	.040	Brass/Tin	.425 .97	2 .750	.344
42183-1	Н	10-8	.190230	.197	10	.040	Brass	.425 .97	2 .750	.344
42183-2	Н	10-8	.190230	.197	10	.040	Brass/Tin	.425 .97	2 .750	.344
42183-3	Н	10-8	.190230	.197	10	.040	Copper/Tin	.425 .97	2 .750	.344
42184-1	Н	10-8	.190230	.265	1/4	.040	Brass	.425 .97	2 .750	.344
42184-2	Н	10-8	.190230	.265	1/4	.040	Brass/Tin	.425 .97	2 .750	.344
42184-3	Н	10-8	.190230	.265	1/4	.040	Copper/Tin	.425 .97	2 .750	.344
41807	Н	10-8	.220315	.171	8	.050	Copper/Tin	.550 1.10	5 .830	.350
41808	Н	10-8	.220315	.197	10	.050	Copper/Tin	.550 1.10	5 .830	.350
41809	Н	10-8	.220315	.265	1/4	.050	Copper/Tin	.550 1.10	5 .830	.350
60796-1	Н	10-8	.220315	.328	5/16	.050	Brass/Tin	.550 1.10	5 .830	.350
61352-1	Н	10-6	.220315	.197	10	.040	Brass/Tin	.550 1.10	5 .830	.350
42899-1	Н	10-6	.220315	.265	1/4	.040	Brass	.550 1.10	5 .830	.350
42899-2	Н	10-6	.220315	.265	1/4	.040	Brass/Tin	.550 1.10	5 .830	.350
42913-1	Н	10-6	.220315	.328	5/16	.040	Brass	.550 1.10	5 .830	.350
42913-2	Н	10-6	.220315	.328	5/16	.040	Brass/Tin	.550 1.10	5 .830	.350
42900-1	Н	10-6	.220315	.390	3/8	.040	Brass	.550 1.10	5 .830	.350
42900-2	Н	10-6	.220315	.390	3/8	.040	Brass/Tin	.550 1.10		.350
		1990-107			,,,					
42266-1	J	20-18	.075100	.086		.020	Brass	.250 .58	8 .468	.23
42266-2	J	20-18	.075100	.086		.020	Brass/Tin	.250 .58		.23
122002		20-10	.075100	.000		.020	Brass/Till	.230 .38	5 .408	.23
60556-1	K●	24-20	.048078	.119	4	.014	Brass/Tin	.187 .57	3 .447	.22
60968-1	L•	26-20	.048078	.093	_	.020	Brass/Tin	.182 .62	6 .452	.24
41591	L•	24-20	.080100	.119	4	.020	Brass	.290 .73	5 .490	.250
41595	L•	24-20	.080100	.119	4	.020	Brass/Tin	.290 .73	5 .490	.250
41592	L•	24-20	.080100	.145	6	.020	Brass	.290 .73	5 .490	.250
41596	L•	24-20	.080100	.145	6	.020	Brass/Tin	.290 .73	5 .490	.25
41593	L•	24-20	.080100	.171	8	.020	Brass	.290 .73	5 .490	.25
41597	L•	24-20	.080100	.171	8	.020	Brass/Tin	.290 .73	5 .490	.25
41594	L•	24-20	.080100	.197	10	.020	Brass	.290 .73	5 .490	.25
41598	L•	24-20	.080100	.197	10	.020	Brass/Tin	.290 .73	5 .490	.25
40082-1	L	20-16	.080120	.094	_	.020	Steel/Nickel	.256 .93	5 .748	.43
60123-1	M •	26-20	.048078	.142	_	.020	Brass	.250 .56	5 .444	.23
60123-2	M •	26-20	.048078	.142		.020	Brass/Tin	.250 .56		.23
61272-1	M •	26-20	.048078	.155		.020	Brass	.250 .62		.23
61432-1	M •	24-20	.048086	.130	_	.014	Brass	.250 .55	-	
61432-2	M •	24-20	.048086	.130		.014	Brass/Tin	.250 .55		.23
	141.2	21-20	10-10-1000	.100		.014	D1433/ 1111	.20000		.23

RING TONGUE (cont'd)



Wire Range: 24-10



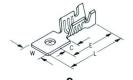
Wire Range: 20-16



Q Wire Range: 10-8



Wire Range: 20-18



Wire Range: 26-24

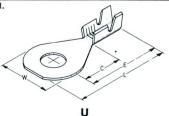
						STOCK			NOM	INAL	
CATALOG NUMBER	TYPE	WIRE RANGE	INSULATION DIA. RANGE	HOLE DIA.	STUD	THICK- NESS	MATERIAL/ FINISH	w	L	E	С
485035-1†	N•	24-20	.050100	.145	6	.020	Brass/Tin	.285	.605	.470	.22
485036-1†	N•	24-20	.050100	.197	10	.020	Brass/Tin	.375	.650	.470	.22
485037-1†	N•	24-20	.050100	.265	1/4	.020	Brass/Tin	.470	.815	.590	.34
485038-1†	N•	24-20	.050100	.328	5/16	.020	Brass/Tin	.470	.815	.590	.34
485027-1†	N•	18-14	.085140	.145	6	.025	Brass/Tin	.285	.730	.585	.22
485028-1†	N•	18-14	.085140	.197	10	.025	Brass/Tin	.375	.765	.585	.22
485029-1†	N•	18-14	.085140	.265	1/4	.025	Brass/Tin	.470	.930	.705	.34
485030-1†	N•	18-14	.085140	.328	5/16	.025	Brass/Tin	.470	.930	.705	.34
485023-1†	N•	12-10	.125220	.197	10	.030	Brass/Tin	.375	.830	.650	.2:
485021-1†	N•	12-10	.125220	.265	1/4	.030	Brass/Tin	.470	.995	.770	.34
485022-1†	N•	12-10	.125220	.328	5/16	.030	Brass/Tin	.470	.995	.770	.34
	JE I										70
61764-1	Р	20-16	.090120	.145	6	.025	Brass	.230	.459	.352	.1
61386-1	Р	20-16	.100135	.119	4	.025	Brass/Tin	.230	.459	.352	.1
60735-1	Р	20-16	.100135	.145	6	.025	Brass	.230	.459	.352	.1
60735-2	Р	20-16	.100135	.145	6	.025	Brass/Tin	.230	.459	.352	.10
									y is		
41605	Q	10-8	.210315	.145	6	.040	Brass	.425	.962	.750	.34
41606	Q	10-8	.210315	.171	8	.040	Brass	.425	.962	.750	.34
41607	Q	10-8	.210315	.197	10	.040	Brass	.425	.962	.750	.34
41607-1	Q	10-8	.210315	.197	10	.040	Brass/Tin	.425	.962	.750	.34
41608	Q	10-8	.210315	.265	1/4	.040	Brass	.425	.962	.750	.34
	250.50	1919		3 - 1/2				1 S 70 S 1			
61032-1	R	20-18	.080110	.119	4	.032	Brass	.248	.620	.520	.2!
61652-1	S•	26-24	.035065	.065		.013	Brass	.156	.375	.295	.10
61653-1	S•	26-24	.035065	.094		.013	Brass	.156	.375	.295	.10
						10 3 M-14 -					
42171-1	T•	18-14	.120170	.130		.032	Brass	.250	.805	.645	.2
42171-2	T•	18-14	.120170	.130		.032	Brass/Tin	.250	.805	.645	.2
61856-1†	U•	20-18	.070100	.197	10	.030	Brass/Tin	.375	.930	.750	.4
350179-1†	U•	18-14	.080150	.560		.050	Copper/Tin		.450 1		.68
61867-1†	U•	18-14	.090150	.265	1/	.030			1.050	.810	
61864-1†	U•	18-14	.090150	.390	1/4	.030	Brass/Tin				.6
61863-1†	U•	18-14	.090150		3/8		Brass/Tin	-	1.370)	-
				.515	1/2	.030	Brass/Tin		1.450		.6
60652-1†	U	18-14	.100140	.197	10	.030	Stainless Steel	.342	.783	.612	.3
61871-1†	U•	16-14	.120180	.145	6	.030	Brass/Tin	.375	.930	.750	.4
61869-1†	U•	16-14	.120180	.197	10	.030	Brass/Tin	.375	.930	.750	.4
61870-1†	U •	12-10	.135220	.171	8	.030	Brass/Tin	.375	.990	.810	.4
61865-1†	U•	12-10	.135220	.197	10	.030	Brass/Tin	.375	.990	.810	.4



Serrated Wire Barrel



Wire Range: 18-14



Wire Range: 20-6

RING TONGUE (cont'd)



Wire Range: 20-6



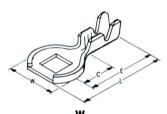
Wire Range: 24-8

INSIIIAT	ION S	SHIPPOH	RT (Cont'd						
	ION C					STOCK		NOMINAL	
CATALOG NUMBER	TYPE	WIRE	INSULATION DIA. RANGE	HOLE DIA.	STUD	THICK- NESS	MATERIAL/ FINISH	W L E	C
61872-1†	U•	12-10	.135220	.265	1/4	.040	Brass/Tin	.490 1.110 .870	.460
61860-1†	U•	12-10	.135220	.515	1/2	.040	Brass/Tin	.850 1.510 1.090	.680
61861-1†	U•	12-8	.135220	.390	3/8	.040	Brass/Tin	.688 1.430 1.090	.680
61866-1†	U•	10-6	.170290	.197	10	.040	Brass/Tin	.375 .992 .810	.400
61868-1†	U•	10-6	.170290	.265	1/4	.040	Brass/Tin	.490 1.110 .870	.460
61862-1†	U•	10-6	.170290	.390	3/8	.040	Brass/Tin	.688 1.430 1.090	.680
61903-1†	U•	10-6	.170290	.515	1/2	.040	Brass/Tin	.850 1.510 1.090	.680
MINIST									147
42163-1	V•	24-20	.048078	.145	6	.020	Brass	.312 .768 .612	.405
42163-2	V•	24-20	.048078	.145	6	.020	Brass/Tin	.312 .768 .612	.405
42508-1	V •	24-20	.048078	.171	8	.020	Brass	.312 .768 .612	.405
42508-2	V•	24-20	.048078	.171	8	.020	Brass/Tin	.312 .768 .612	.405
60506-1	V•	24-20	.048078	.171	8	.020	Brass/Tin	.406 .815 .612	.405
42164-1	V •	24-20	.048078	.171	10	.020		.312 .768 .612	.405
42164-2	V •	24-20					Brass /Tip		.405
42871-1	V•		.048078	.197	10	.020	Brass/Tin	.312 .768 .612	.405
	V	24-20	.048078	.223	12	.020	Brass	The second secon	.312
42933-1	V •	20-16	.100140	.145	6	.030	Brass		
	110	20-16	.100140	.145	6	.030	Brass /Tin	.342 .764 .593	.305
42933-2	V •	20-16	.100140	.145	6	.030	Brass/Tin		
41733	V	20-16	.100140	.145	6	.030	Brass/Tin	.342 .783 .612	.312
42934-1	V•	20-16	.100140	.171	8	.030	Brass	.342 .764 .593	.305
42934-2	V•	20-16	.100140	.171	8	.030	Brass/Tin	.342 .764 .593	.305
41456	V	20-16	.100140	.171	8	.030	Brass/Tin	.342 .783 .612	.312
41350	V	20-16	.100140	.197	10	.030	Brass	.342 .783 .612	.312
42842-1	V•	20-16	.100140	.197	10	.030	Brass	.342 .764 .593	.305
42842-2	V•	20-16	.100140	.197	10	.030	Brass/Tin	.342 .764 .593	.305
40955	V	20-16	.100140	.197	10	.030	Brass/Tin	.342 .783 .612	.312
41566	V	20-16	.100140	.223	12	.030	Brass	.342 .783 .612	.312
41567	V	20-16	.100140	.223	12	.030	Brass/Tin	.342 .783 .612	.312
640187-1	V	20-16	.100140	.230	_	.030	Brass/Tin	.342 .784 .612	.312
60392-1	V •	20-16	.100140	.145	6	.020	Brass	.342 .764 .593	.305
60393-1	V •	20-16	.100140	.171	8	.020	Brass	.342 .764 .593	.305
60394-1	V•	20-16	.100140	.197	10	.020	Brass	.342 .764 .593	.305
42842-3	V •	20-16	.100140	.197	10	.020	Brass/Silver	.342 .764 .593	.305
485006-1	٧	18-14	.090145	.390	3/8	.025	Steel/Pre-Tin	.687 1.245 .908	.500
350500-1	٧	18-14	.090145	.430	_	.025	Brass	.687 1.245 .908	.500
61777-1	٧	18-14	.090145	.515	1/2	.025	Steel/Pre-Tin	.687 1.245 .908	.500
61551-1	٧	18-14	.100140	.145	6	.020	Brass/Tin	.342 .833 .662	.312
60770-1	V •	18-14	.100140	.145	6	.018	Brass	.295 .734 .587	.282
60770-2	V •	18-14	.100140	.145	6	.018	Brass/Tin	.295 .735 .587	.282
60771-1	V •	18-14	.100140	.171	8	.018	Brass	.295 .734 .587	.282
60771-2	V •	18-14	.100140	.171	8	.018	Brass/Tin	.295 .735 .587	.282
60772-1	V •	18-14	.100140	.197	10	.018	Brass	.295 .734 .587	.282
60772-2	V •	18-14	.100140	.197	10	.018	Brass/Tin	.295 .734 .587	.282
60303-1	٧	18-14	.100140	.145	6	.020	Steel/Pre-Nickel	.342 .783 .612	.305
41551	٧	18-14	.100140	.145	6	.020	Stainless Steel	.342 .783 .612	.305
41682	٧	18-14	.100140	.171	8	.020	Stainless Steel	.342 .783 .612	.305
60235-1	٧	18-14	.100140	.197	10	.020	Brass	.342 .783 .612	.305
60235-2	٧	18-14	.100140	.197	10	.020	Brass/Tin	.342 .783 .612	.305
60235-3	٧	18-14	.100140	.197	10	.020	Steel/Pre-Nickel	.342 .783 .612	.305
† Applicat	tor fee	d from s	ide — all ot	hers ar	e end	feed.			

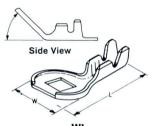
RING TONGUE (cont'd)



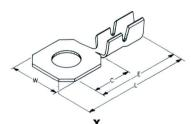
Wire Range: 24-8



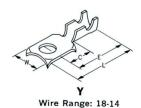
Wire Range: 18-14



Wire Range: 18-14

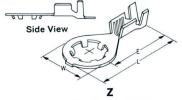


Wire Range: 26-20

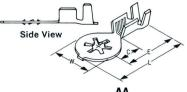


INSULAT	ION S	UPPO	RT (Cont'	d)							
CATALOG	TVDF	WIRE	INSULATION	HOLE	STUD	STOCK	MATERIAL/		NOM	NAL	
NUMBER	TYPE	RANGE	DIA. RANGE	DIA.	SIZE	THICK- NESS	FINISH	W	L	E	С
41683	٧	18-14	.100140	.197	10	.020	Stainless Steel	.342	.783	.612	.305
640210-1	V	18-14	.100140	.265	_	.020	Brass	.342	.783	.612	.305
61336-1	٧	16-14	.120180	.390	3/8	.040	Brass/Tin	.687	1.245	.906	.500
61337-1	٧	16-14	.120180	.515	1/2	.040	Brass/Tin	.687	1.245	.906	.500
61288-1	٧	12-8	.150220	.265	1/4	.040	Brass/Tin	.687	1.245	.906	.500
42946-1	٧	12-8	.150220	.344	_	.040	Brass	.687	1.249	.906	.500
42946-2	٧	12-8	.150220	.344	_	.040	Brass/Tin	.687	1.249	.906	.500
61289-1	٧	12-8	.150220	.390	3/8	.040	Brass/Tin	.687	1.245	.906	.500
42947-1	٧	12-8	.150220	.405	_	.040	Brass	.687	1.249	.906	.500
42947-2	٧	12-8	.150220	.405	_	.040	Brass/Tin	.687	1.249	.906	.500
61290-1	٧	12-8	.150220	.515	1/2	.040	Brass/Tin	.687	1.245	.906	.500
								1-,52		,	
61055-1†	W•	18-14	.080120	.205 Sq.	_	.031	Copper/Tin	.490	.800	.613	.333
61051-1†	W•	18-14	.120180	.205 Sq.	_	.031	Copper/Tin	.490	.800	.613	.333
61056-1†	WI •	18-14	.080120	.205 x .205	-	.031	Copper/Tin	.490	Max .710	. To	ngue nt 45°
61052-1†	WI •	18-14	.120180	.205 x .205	_	.031	Copper/Tin	.490	Max .710	. To	ngue nt 45°
61261-1†	WI •	18-14	.120180	.205 x .205	-	.031	Copper/Tin	.490	Max .660	. To	ngue nt 70°
42116-1	Х	26-20	.050060	.090	_	.012	Brass	.156	.490	.405	.102
42116-2	X	26-20	.050060	.090	_	.012	Brass/Tin	.156	.490	.405	.102
61359-1	Y	18-14	.090140	.328	5/16	.030	Steel/Tin	.592	1.150	.930	.615
											,
61588-1*	z•	22-16	.100140	Special .145	_	.025	Brass/Tin	.370	.772	.587	.282
61436-1*	z•	22-16	.100140	Special .177	_	.025	Brass	.370	.772	.587	.282
61556-1*	z•	22-16	.100140	Special .177	_	.025	Steel/Tin	.370	.772	.587	.282
61283-1**	Z•	22-16	.100140	Special .177	_	.025	Brass/Tin	.455	.805	.587	.282
350509-1	z•	22-16	.105 Max.	Special .177	_	.025	Brass	.370	.772	.587	.282
61624-1*	Z●	16-12	.130170	.177	-	.025	Brass	.370	.772	.587	.282
61793-1	AA•	18-14	.105145	.147	_	.025	Steel/Tin	.370	.772	.587	.282
61794-1	AA•	18-14	.105145	.173	_	.025	Steel/Tin	.370	.772	.587	.282
640051-1	AA •	18-14	.105145	.173	_	.024	Stainless Steel	.370	.772	.587	.282
350436-2	AA•	18-14	.105145	.204	_	.025	Steel/Tin	.370	.772	.587	.282
61795-1	AA•	18-14	.105145	.204	_	.025	Steel/Tin	.445	.772	.587	.282
	-										

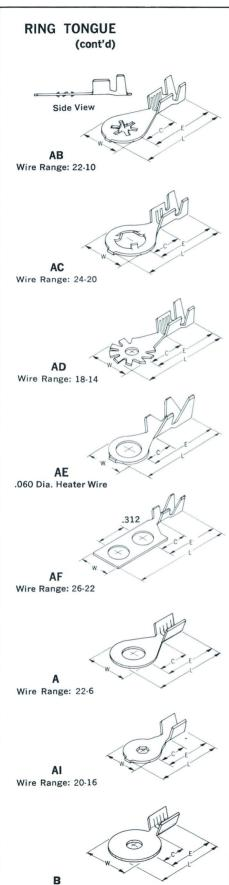
- *Five Teeth
 **Six Teeth
 † Applicator feed from side all others are end feed.
 Serrated Wire Barrel







Wire Range: 18-14



Wire Range: 28-14

	TION	SUPPORT	(Cor	nt'd)			STOCK			NON	ALMAI	
CATALOG NUMBER	TYPE	WIRE RANGE	INSUL DIA. I	ATION RANGE	HOLE DIA.	STUD SIZE	STOCK THICK- NESS	MATERIAL/ FINISH	w	L	IINAL E	С
540204	AB●	22-18	.080-	.120	.173		.025	Steel/Tin	.370	.772	.587	.282
485061-1	AB•	18-14	.105-	.145	.147		.025	Steel/Tin	.370	.915	.730	.38
485060-1	AB•	18-14	.105-	.145	.173	_	.025	Steel/Tin	.370	.915	.730	.38
185062-1	AB•	18-14	.105-	.145	.173		.025	Steel/Tin	.370	.915	.730	.38
540005-1†	AB•	12-10	.125220		.173	_	.029	Stainless Ste	el .470	.995	.770	.34
540019-1†	AB●	12-10	.125		.204	_	.029	Stainless Ste		.995	.770	.34
61705-1	AC•	24-20 or (2) 24	.0450 (2) .04!		Special .197	10	.014	Brass/Tin	.375	.634	.447	.25
350080-1†	AD•	18-14	.085	140	.197	10	.025	Steel/Tin	_	.940	.705	.34
350080-2†	AD•	18-14	.085	.140	.197	10	.025	Steel/Tin (Heat Treat)	_	.940	.705	.34
350409-1	AE	.060 Dia. Heater Wire	.125	.165	.171	_	.020	Steel/ Pre-Nickel	.300	.700	.550	.23
350340-1†	AF	26-22	.035	045	(2) .197	_	.020	Brass	.312	.970	.501	.28
NON-IN	SULAT	TION SUP	PORT									
		WIRE	HOLE	STUD	STOCK		MATE	RIAL /		NOMIN	IAL	
NUMBER	TYPE	WIRE	HOLE DIA.	STUD SIZE	STOCK THICK- NESS			RIAL/	w	NOMIN	IAL E	C
	A				THICK-			ISH '	.77.5	L	-	_
NUMBER		RANGE	DIA.	SIZE	THICK- NESS		FIN	Tin .:	312 .5	L	E	.28
NUMBER 41136†	Α	22-16	.171	SIZE 8	THICK- NESS		FIN Copper,	Tin (Tin	312 .5 312 .5	L 594	E .437	.28
41136† 41538†	A A	22-16 22-16	.171 .197	8 10	.031 .031	(Copper,	(Tin (Tin (Tin	312 .5 312 .5 468 .8	L 594 594 332	E .437 .437	.28 .28 .43
41136† 41538† 41295†	A A A•	22-16 22-16 22-16 22-16	.171 .197 .197	8 10	.031 .031 .030	(Copper, Copper,	/Tin /Tin /Tin /Tin /Tin /Tin	312 .5 312 .5 468 .8	L 594 594 332	.437 .437 .598	.28
41136† 41538† 41295† 41468†	A A A•	22-16 22-16 22-16 22-16 22-16	.171 .197 .197 .220	8 10 10	.031 .031 .030 .030	(Copper, Copper, Copper, Copper,	/Tin	312 .5 312 .5 468 .8 468 .8	L 594 594 332 332	£ .437 .437 .598	.28 .43 .43
41136† 41538† 41295† 41468† 41357†	A A • A • A •	22-16 22-16 22-16 22-16 22-16 22-16	.171 .197 .197 .220	8 10 10 — 1/4	.031 .031 .030 .030		Copper, Copper, Copper, Copper, Brass	(Tin	312 .5 312 .5 468 .8 468 .8 468 .8	L 594 594 332 332 332 332	£ .437 .437 .598 .598	.28 .28 .43
41136† 41538† 41295† 41468† 41357† 41342†	A A • A • A • A •	22-16 22-16 22-16 22-16 22-16 22-16 22-16	.171 .197 .197 .220 .265	8 10 10 — 1/4 1/4	.031 .031 .030 .030 .030 .030		Copper, Copper, Copper, Copper, Brass Brass/T	/Tin	312 .5 312 .5 468 .8 468 .8 468 .8	L 594 594 332 332 332 332	E437 .437 .598 .598 .598	.28 .43 .43 .43 .43
41136† 41538† 41295† 41468† 41357† 41342† 41135†	A A • A • A • A •	22-16 22-16 22-16 22-16 22-16 22-16 22-16 22-16	.171 .197 .197 .220 .265 .265	8 10 10 — 1/4 1/4	.031 .031 .030 .030 .030 .030 .030		Copper, Copper, Copper, Copper, Brass Brass/T	(Tin	312 .5 312 .5 468 .8 468 .8 468 .8 468 .8 468 .8	L 594 594 332 332 332 332 332	£ .437 .437 .598 .598 .598 .598	.28 .43 .43 .43
41136† 41538† 41295† 41468† 41357† 41342† 41135† 42150-1†	A A • A • A • A • A •	22-16 22-16 22-16 22-16 22-16 22-16 22-16 22-16 22-16	.171 .197 .197 .220 .265 .265 .265	8 10 10 — 1/4 1/4	.031 .031 .030 .030 .030 .030 .030 .030	1	Copper, Copper, Copper, Copper, Brass Brass/T Copper, Brass	(Tin	312 .53312 .53312 .5468 .8468	L 594 594 332 332 332 332 332 332 332	E437 .437 .598 .598 .598 .598 .598	.28 .43 .43 .43 .43 .43
41136† 41538† 41295† 41468† 41357† 41342† 41135† 42150-1† 42150-2†	A A • A • A • A • A •	22-16 22-16 22-16 22-16 22-16 22-16 22-16 22-16 22-16 22-16	.171 .197 .197 .220 .265 .265 .265 .317	8 10 10 — 1/4 1/4	.031 .031 .030 .030 .030 .030 .030 .030		Copper, Copper, Copper, Copper, Brass Brass/T Copper, Brass	(Tin	312 .5 312 .5 312 .5 468 .8 468 .8 468 .8 468 .8 468 .8 468 .8	L 594 594 332 332 332 332 332 332 332 332	E437 .437 .598 .598 .598 .598 .598 .598	.28 .43 .43 .43 .43 .43 .43
41136† 41538† 41295† 41468† 41357† 41342† 41135† 42150-1† 42150-2† 42150-3†	A A • A • A • A • A • A • A • A • A • A	22-16 22-16 22-16 22-16 22-16 22-16 22-16 22-16 22-16 22-16 22-16	.171 .197 .197 .220 .265 .265 .265 .317 .317	8 10 10 — 1/4 1/4	.031 .030 .030 .030 .030 .030 .030 .030		Copper, Copper, Copper, Copper, Brass Brass/T Copper, Brass Brass/T Steel/Ti	/Tin	312 .5	L 594 594 594 332 332 332 332 332 332 332 332 332 33	E437 .437 .598 .598 .598 .598 .598 .598 .598 .598	.28 .43 .43 .43 .43 .43
41136† 41538† 41295† 41468† 41357† 41342† 41135† 42150-1† 42150-2† 42150-3†	A A • A • A • A • A • A • A • A • A • A	22-16 22-16 22-16 22-16 22-16 22-16 22-16 22-16 22-16 22-16 22-16 22-16	.171 .197 .197 .220 .265 .265 .265 .317 .317 .317	8 10 10 — 1/4 1/4 — — — — — — — — — — — — — — — — — — —	.031 .030 .030 .030 .030 .030 .030 .030		Copper, Copper, Copper, Copper, Brass Brass/T Copper, Brass Brass/T Steel/Ti	/Tin	3312 .533	L 594 594 332 332 332 332 332 332 332 332 332 33	E437 .437 .598 .598 .598 .598 .598 .598 .598 .598	.28 .43 .43 .43 .43 .43 .43 .43 .43
41136† 41538† 41295† 41468† 41357† 41342† 41135† 42150-1† 42150-2† 42150-3† 41251† 60639-1	A A A A A A A A A A A A A A A A A A A	22-16 22-16 22-16 22-16 22-16 22-16 22-16 22-16 22-16 22-16 22-16 22-16 22-16	.171 .197 .197 .220 .265 .265 .265 .317 .317 .317 .093	8 10 10 — 1/4 1/4 — — — — — — — — — — — — — — — — — — —	.031 .030 .030 .030 .030 .030 .030 .030		Copper, Copper, Copper, Copper, Brass Brass/T Copper, Brass Brass/T Copper, Brass Brass/T Steel/Ti Copper, Brass/T	/Tin	3312 .5 3312 .5 468 .8 468 .8	L 594 332 332 332 332 332 332 332 332 332 33	E437 .437 .598 .598 .598 .598 .598 .598 .598 .598	.28 .43 .43 .43 .43 .43 .43 .43 .43

RING TONGUE (cont'd)



Wire Range: 28-14

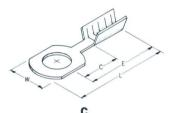
NON-INS	ULATI	ON SU	PPORT	(Cont	'd)					
CATALOC		WIRE	HOLE	STUD	STOCK	MATERIAL /	Perma	NOM	INAL	
CATALOG NUMBER	TYPE	RANGE	DIA.	SIZE	THICK- NESS	MATERIAL/ FINISH	W	L	E	С
40668	В●	20-16	.096		.020	Brass	.175	.360	.270	.125
40816	В●	20-16	.096		.020	Brass/Tin	.175	.360	.270	.125
41555	В●	20-16	.096		.020	Brass/Silver	.175	.360	.270	.125
42118-2	В●	20-16	.096		.020	Copper/Tin	.175	.360	.270	.125
41266	В	20-16	.100	1941	.020	Brass/Tin	.260	.400	.270	.145
42356-1	-B	20-16	.100	_	.020	Steel/Pre-Nickel	.260	.400	.270	.145
34533	В●	20-16	.106	_	.020	Brass	.175	.360	.270	.125
40815	В●	20-16	.106	_	.020	Brass/Tin	.175	.360	.270	.125
42118-3	В●	20-16	.106	_	.020	Copper/Tin	.175	.360	.270	.125
40747	В	20-16	.119	4	.020	Brass	.260	.400	.270	.145
40777	В●	20-16	.119	4	.020	Brass	.175	.360	.270	.125
40810	В	20-16	.119	4	.020	Brass/Tin	.260	.400	.270	.145
40818	В∙	20-16	.119	4	.020	Brass/Tin	.175	.360	.270	.125
42118-4	В●	20-16	.119	4	.020	Copper/Tin	.175	.360	.270	.125
61146-1	В●	20-16	.119	4	.020	Brass/Tin	.175	.360	.270	.125
34578	В	20-16	.130	_	.020	Brass	.234	.331	.234	.129
40884	В	20-16	.130		.020	Brass/Tin	.234	.331	.234	.129
41869	В	20-16	.130	_	.020	Steel/Pre-Nickel	.234	.331	.234	.129
40748	В	20-16	.145	6	.020	Brass	.260	.400	.270	.145
40811	В	20-16	.145	6	.020	Brass/Tin	.260	.400	.270	.145
40892	В	20-16	.145	6	.020	Steel/Nickel	.262	.400	.270	.145
40878	В	20-16	.145	6	.020	Stainless Steel	.262	.400	.270	.145
41524	В	20-16	.148	-	.020	Brass	.234	.331	.234	.129
41319	В	20-16	.148	_	.020	Brass/Tin	.234	.331	.234	.129
42854-1	В	20-16	.158	_	.020	Steel/Pre-Nickel	.262	.400	.270	.145
40749	В	20-16	.171	8	.020	Brass	.260	.400	.270	.145
40812	В	20-16	.171	8	.020	Brass/Tin	.260	.400	.270	.145
41025	В	20-16	.171	8	.020	Steel/Pre-Nickel	.262	.400	.270	.145
60146-1	В●	20-16	.184	_	.020	Brass	.270	.405	.270	.145
60146-2	В●	20-16	.184	_	.020	Brass/Tin	.270	.405	.270	.145
40702	В	20-14	.145	6	.020	Brass	.250	.395	.285	.160
42202-2	В	20-14	.145	6	.020	Brass/Silver	.250	.395	.285	.160
60283-1	В	18-16	.095	_	.020	Brass	.320	.445	.285	.160
61852-1	В	18-16	.101	_	.020	Steel/Nickel	.320	.445	.285	.160
40918	В	18-16	.145	6	.020	Brass	.320	.445	.285	.160
42145-1	В	18-16	.145	6	.020	Brass/Tin	.320	.445	.285	.160
42301-1	В	18-16	.145	6	.020	Steel/Pre-Nickel	.320	.445	.285	.160
40953	В	18-16	.171	8	.020	Brass	.320	.445	.285	.160
42145-2	В	18-16	.171	8	.020	Brass/Tin	.320	.445	.285	.160
42283-1	В	18-16	.171	8	.020	Steel/Pre-Nickel	.320	.445	.285	.160
40903	В	18-16	.197	10	.020	Brass	.320	.445	.285	.160
42145-3	В	18-16	.197	10	.020	Brass/Tin	.320	.445	.285	.160
41381	В	18-16	.197	10	.020	Steel/Pre-Nickel	.320	.445	.285	.160
41440	В	18-16	.197	10	.020	Steel/Pre-Copper	.320	.445	.285	.160
42054-0	В	18-14	.119	4	.025	Brass	.250	.460	.350	.160
42054-2	В	18-14	.119	4	.025	Brass/Tin	.250	.460	.350	.160
42054-1	В	18-14	.145	6	.025	Brass	.250	.460	.350	.160
42054-3	В	18-14	.145	6	.025	Brass/Tin	.250	.460	.350	.160
41006	В●	18-14	.096	_	.020	Brass	.175	.338	.250	.125
† Applica	tor fee	d from s	ide — al	l others	are end	feed.				

Serrated Wire Barrel

RING TONGUE (cont'd)



Wire Range: 28-14



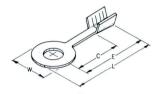
Wire Range: 22-14



Wire Range: 26-10

NON-INS	ULATI	ON SU	PPORT	(Cont	'd)					
					STOCK	MATERIAL		NON	IINAL	
CATALOG NUMBER	TYPE	RANGE	DIA.	SIZE	THICK- NESS	MATERIAL/ FINISH	W	L	E	С
41499	В●	18-14	.096	_	.020	Brass/Tin	.175	.338	.250	.125
42053-0	В	18-14	.119	4	.020	Brass	.250	.460	.350	.160
60828-1	В•	18-14	.119	4	.020	Brass/Tin	.175	.338	.250	.125
42053-2	В	18-14	.119	4	.020	Brass/Tin	.250	.460	.350	.160
61147-1	В•	18-14	.119	4	.020	Brass/Tin	.175	.338	.250	.125
485057-1	В●	18-14	.119	4	.020	Steel/Tin	.175	.337	.250	.125
42290-1	В	18-14	.119	4	.020	Stainless Steel	.250	.460	.350	.160
60250-1	В	18-14	.130		.020	Brass	.234	.331	.234	.129
60250-2	В	18-14	.130		.020	Brass/Tin	.234	.331	.234	.129
42053-1	В	18-14	.145	6	.020	Brass	.250	.460	.350	.160
42053-3	В	18-14	.145	6	.020	Brass/Tin	.250	.460	.350	.160
60797-1	C•	22-16	.119	4	.020	Brass	.234	.531	.406	.250
61805-1	С	22-16	.125	_	.020	Brass	.234	.505	.380	.224
42571-1	С	22-16	.125	_	.020	Brass	.234	.531	.406	.250
42571-2	С	22-16	.125		.020	Brass/Tin	.234	.531	.406	.250
41005	С	20-18	.281		.016	Brass	.375	.875	.662	.350
42058	С	20-18	.281	_	.016	Brass/Tin	.375	.875	.662	.350
42313-1	С	18-14	.145	6	.020	Steel/Pre-Nickel	.290	.668	.498	.344
42313-2	С	18-14	.145	6	.020	Brass	.290	.668	.498	.344
42313-3	С	18-14	.145	6	.020	Brass/Tin	.290	.668	.498	.344
485077-1	С	18-14	.453	7/16	.020	Brass	.600	1.000	.610	.450
1000// 1		10 14	.+55	/16	.020	Diass	.000	1.000	.010	.430
60745-1	D	26-22	.065	_	.012	Brass/Tin	.145	.444	.372	.200
60538-1	D	22-16	.096	_	.020	Brass/Tin	.175	.493	.406	.250
61306-1	D	22-16	.109	_	.020	Steel/Pre-Nickel	.250	.531	.406	.250
41344	D	22-16	.125	_	.020	Brass	.250	.531	.406	.250
42185-1	D	22-16	.125		.020	Steel/Tin	.250	.531	.406	.250
42185-2	D	22-16	.125		.020	Brass/Tin	.250	.531	.406	.250
41273	D	22-16	.145	6	.020	Brass/Tin	.250	.531	.406	.250
41912	D	22-16	.145	6	.020	Steel/Pre-Nickel	.250	.531	.406	.250
60049-1	D	22-16	.145	6	.020	Brass	.250	.531	.406	.250
60049-2	D	22-16	.145	6	.020	Brass/Tin	.250	.531	.406	.250
60306-1	D	20-18	.065	_	.012	Brass	.145	.444	.372	.200
60306-2	D	20-18	.065		.012	Brass/Tin	.145	.444	.372	.200
42480-1	D	20-16	.119	4	.020	Brass	.188	.416	.322	.167
42480-2	D	20-16	.119	4	.020	Brass/Tin	.188	.416	.322	.167
61315-1	D	20-14	.145	6	.020	Brass	.240	.405	.285	.160
61142-1	D	18-14	.145	6	.020	Brass	.281	.455	.335	.210
61142-2	D	18-14	.145	6	.020	Brass/Tin	.281	.455	.335	.210
41436	D	18-14	.145		.030	Brass	.340	.668	.498	.344
34807				6	.030		.340	.668	.498	.344
41362	D D	18-14	.145	6	.030	Brass/Tin	.340	.668	.498	.344
		18-14	.145			Steel/Tin				
41748	D	18-14	.145	6	.030	Steel/Pre-Nickel	.340	.668	.498	.344
40951	D	18-14	.171	8	.020	Brass	.281	.455	.335	.210
41011	D	18-14	.171	8	.020	Brass	.340	.668	.498	.344
41806	D	18-14	.171	8	.020	Brass/Tin	.281	.455	.335	.210
40946	D	18-14	.171	8	.020	Steel/Pre-Nickel	.340	.668	.498	.344
41011-1	D	18-14	.171	8	.020 are end f	Brass/Tin	.340	.670	.498	.344

RING TONGUE (cont'd)



Wire Range: 26-10



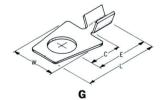
E Wire Range: 20-10



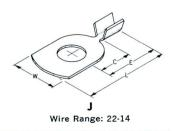
Wire Range: 22-18



Wire Range: 10-8



Wire Range: 22-18



NON-INS	OLAII	011 00		OULL C					<u> </u>	
CATALOG NUMBER	TYPE	WIRE RANGE	HOLE DIA.	STUD	STOCK THICK- NESS	MATERIAL/ FINISH	W	NOM	INAL E	С
61773-1	D	18-14	.171	8	.030	Brass/Tin	.340	.668	.498	.344
61774-1	D•	18-14	.171	8	.020	Brass	.281	.455	.335	.210
41437	D	18-14	.197	10	.030	Brass	.340	.668	.498	.344
34808	D	18-14	.197	10	.030	Brass/Tin	.340	.668	.498	.344
42715-1	D	18-14	.197	10	.020	Steel/Pre-Nickel	.340	.668	.498	.344
350086-1†	D	12-10	.171	8	.040	Copper/Tin	.500	.820	.570	.338
42555-2†	D	12-10	.199	_	.040	Brass/Tin	.500	.820	.570	.338
42555-1†	D	12-10	.199	_	.040	Copper/Tin	.500	.820	.570	.338
41356†	D	12-10	.265	1/4	.040	Brass/Tin	.500	.820	.570	.338
41341†	D	12-10	.265	1/4	.040	Copper/Tin	.500	.820	.570	.338
42890-1†	D	12-10	.328	5/16	.040	Copper/Tin	.500	.820	.570	.338
60286-1†	D	12-10	.343	-	.040	Copper/Tin	.500	.820	.570	.338
41269	E•	20-16	.145	6	.020	Steel/Nickel	.260	.522	.350	.194
61895-1	E	20-14	.145	6	.030	Brass	.245	.522	.350 .	.194
60338-1†	E•	12-10	.281		.040	Brass	.530	.965	.700	.435
60338-2†	E•	12-10	.281		.040	Brass/Tin	.530	.965	.700	.435
540144-1	E●	12-10	.328		.040	Steel/Tin	.530	.965	.700	.435
60193-1	F	22-18	.100 x .15	io —	.020	Brass	.187	.540	.462	.254
60193-2	F	22-18	.100 x .15	0 —	.020	Brass/Tin	.187	.540	.462	.254
40700	G	22-18	.145	6	.020	Brass	.286	.500	.343	.187
42421-1	G	22-18	.145	6	.020	Brass/Tin	.286	.500	.343	.187
42438-1	H •	10-8	.145	6	.040	Brass	.410	.752	.552	.340
42438-2	H•	10-8	.145	6	.040	Brass/Tin	.410	.752	.552	.340
42439-1	H●	10-8	.171	8	.040	Brass	.410	.752	.552	.340
42439-2	Н●	10-8	.171	8	.040	Brass/Tin	.410	.752	.552	.340
42673-1	H•	10-8	.197	10	.040	Brass	.385	.717	.547	.344
42673-2	H•	10-8	.197	10	.040	Brass/Tin	.385	.717	.547	.344
42440-1	Н●	10-8	.197	10	.040	Brass	.410	.752	.552	.340
42440-2	Н●	10-8	.197	10	.040	Brass/Tin	.410	.752	.552	.340
42441-1	Н●	10-8	.223	12	.040	Brass	.410	.752	.552	.340
42441-2	н•	10-8	.223	12	.040	Brass/Tin	.410	.752	.552	.340
42442-1	Н●	10-8	.265	1/4	.040	Brass	.410	.752	.552	.34
42442-2	Н●	10-8	.265	1/4	.040	Brass/Tin	.410	.752	.552	.340
		85 1 L			To Variety					
61392-1	J	22-16	.421	_	.020	Steel/Tin	.520	1.000	.610	.45
42997-1	J	18-14	.265	1/4	.020	Brass	.500	.765	.506	.35
42997-2	J	18-14	.265	1/4	.020	Brass/Tin	.500	.765	.506	.35
61435-1	J	18-14	.390	3/8	.020	Brass	.500	.765	.506	.35
61435-2	J	18-14	.390	3/8	.020	Brass/Tin	.500	.765	.506	.35
350387-1	J	18-14	.406		.020	Brass	.600	1.000	.610	.45

[†] Applicator feed from side — all others are end feed.

Serrated Wire Barrel

RING TONGUE (cont'd)



Wire Range: 18-14



Wire Range: 20-14



Wire Range: 24-14



Wire Range: 20-18



Wire Range: 20-14

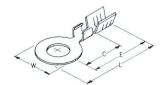
CATALOG		WIRE	HOLE	STUD	STOCK	MATERIAL /		NOM	INAL	
NUMBER	TYPE	RANGE	DIA.	SIZE	STOCK THICK- NESS	MATERIAL/ FINISH	w	L	E	С
40551	K	18-14	.093	2	.020	Brass	.315	.584	.389	.24
61717-1	K	18-14	.096		.020	Steel/Pre-Nickel	.315	.584	.389	.24
42064	K	18-14	.098		.020	Brass	.315	.584	.389	.24
40542	K	18-14	.130	_	.020	Brass	.315	.584	.389	.24
40621	K	18-14	.138		.020	Brass	.315	.584	.389	.24
40945	K	18-14	.138	_	.020	Steel/Nickel	.315	.584	.389	.24
40655	K	18-14	.145	6	.020	Brass	.315	.584	.389	.24
40548	K	18-14	.171	8	.020	Brass	.315	.584	.389	.24
41323	K	18-14	.171	8	.020	Brass/Tin	.315	.584	.389	.24
34814	K	18-14	.197	10	.020	Brass	.315	.584	.389	.24
41322	K	18-14	.197	10	.020	Brass/Tin	.315	.584	.389	.24
42376-1	K	18-14	.197	10	.020	Steel/Pre-Nickel	.315	.584	.389	.24
						Na President	Marie .		Ry T	
40639	L	20-16	.145	6	.020	Brass	.260	.522	.350	.19
41383	L	20-16	.145	6	.020	Brass/Tin	.260	.522	.350	.19
40939	L	20-14	.145	6	.030	Brass	.260	.522	.350	.19
							126			
61577-1†	М	24-20	.128	_	.014	Brass/Tin	.186	.440	.350	.13
42204-1	М	20-16	.096	_	.020	Steel/Pre-Nickel	.175	.338	.250	.12
60174-1†	М	20-16	.119	4	.020	Steel/Pre-Nickel	.175	.338	.250	.12
40599†	М	20-14	.145	6	.030	Brass	.312	.555	.427	.25
42689-1†	М	20-14	.145	6	.030	Brass/Tin	.312	.555	.427	.25
40600†	М	20-14	.171	8	.030	Brass	.312	.555	.427	.25
42690-1†	М	20-14	.171	8	.030	Brass/Tin	.312	.555	.427	.25
40601†	М	20-14	.197	10	.030	Brass	.312	.555	.427	.25
40813†	М	20-14	.197	10	.030	Brass/Tin	.312	.555	.427	.25
60567-1	N	20-18	.096	_	.020	Brass	.160	.364	.250	.12
										1
485052-1	Pe	20-16	.065		.020	Brass	.190	.325	.250	.12
60427-1	P	20-16	.084		.020	Brass	.190	.325	.250	.12
60426-1	P	20-16	.093	2	.020	Brass	.190	.325	.250	.12
485053-1	P	20-16	.095		.020	Brass	.190	.325	.250	.12
60959-1	P•	18-14	.084		.020	Brass	.190	.325	.250	.12
00303-1	-	10-14	.004		.020	D1033	.130	.525	.200	.12
60754-1	Q.	12-10	.145	6	.040	Copper/Tin	.230	.673	.502	.28
30734-1	Q.	12-10	.145	0	.040	Copper/ IIII	.230	.0/3	.502	.20
60782-1	R•	22-16	.130		.020	Brass	.280	.546	.406	.25
60782-1	R•	22-16	.130		.020	Steel/Pre-Nickel	.280	.546	.406	.25

- † Applicator feed from side all others are end feed.

 Serrated Wire Barrel



Wire Range: 12-10



Wire Range: 22-16

RING TONGUE (cont'd)



Wire Range: 8-4



Wire Range: 22-18



Wire Range: 22-16



Wire Range: 22-10

NON-INS	ULATI	ION SU	PPORT	(Cont						
CATALOG NUMBER	TYPE	WIRE	HOLE DIA.	STUD	STOCK THICK-	MATERIAL/ FINISH	W	NOM	INAL E	С
	•	- Productions		0.000-0.	.040	Brass			.743	
40797	S	8	.265	1/4			.428	.955		.335
40974	S	8	.265	1/4	.040	Brass/Tin	.428	.955	.743	.335
40902	S	4	.265	1/4	.040	Brass	.428	.955	.743	.335
41207	Т	22-18	.145	6	.016	Brass	.281	.717	.577	.265
42837-1	T	22-18	.145	6	.016	Brass/Tin	.281	.717	.577	.265
42037-1		22-16	.145	-	.010	Drass/ IIII	.201	./1/	.5//	.203
61333-1†	U	22-16	.145	6	.030	Brass/Tin	.468	.832	.598	.437
01333-11		22-10	.143		.050	Drass/ Till	.400	.032	.550	.437
485017-1	V•	22-18	.171	8	.020	Brass/Tin	.300	.485	.335	.230
60781-1	٧•	22-18	.171	8	.020	Brass	.300	.535	.394	.239
60607-1	٧•	22-18	.197	10	.020	Brass	.300	.535	.394	.239
60607-3	٧•	22-18	.197	10	.020	Brass/Tin	.300	.535	.394	.239
60095-1	٧	20-16	.145	6	.020	Brass	.218	.430	.319	.167
60095-2	٧	20-16	.145	6	.020	Brass/Tin	.218	.430	.319	.167
61572-1	٧	18-14	.197	10	.020	Steel/Pre-Nickel	.300	.535	.385	.230
42623-1	٧	18-14	.145	6	.020	Stainless Steel	.300	.535	.385	.230
40587	٧	18-14	.145	6	.025	Brass	.300	.535	.385	.230
42110-1	V	18-14	.145	6	.025	Brass	.300	.570	.420	.230
40752	V	18-14	.145	6	.025	Brass/Tin	.300	.535	.385	.230
42111-1	v	18-14	.145	6	.025	Brass/Tin	.300	.570	.420	.230
41334	v	18-14	.171	8	.025	Stainless Steel	.300	.535	.385	.230
34848	v	18-14	.145	6	.020	Brass	.300	.535	.385	.230
40593	v	18-14	.145	6	.020	Brass/Tin	.300	.535	.385	.230
40979	v	18-14	.145	6	.020	Steel/Pre-Nickel	.300	.535	.385	.230
40588	v	18-14	.171	8	.025	Brass	.300	.535	.385	.230
42110-2	v	18-14	.171	8	.025	Brass	.300	.570	.420	.230
42111-2	v	18-14	.171	8	.025	Brass/Tin	.300	.570	.420	.230
40753	v	18-14	.171	8	.025	Brass/Tin	.300	.535	.385	.230
34812	v	18-14	.171	8	.020	Brass	.300	.535	.385	:230
40594	v	18-14	.171	8	.020	Brass/Tin	.300	.535	.385	.230
41346	v	18-14	.171	8	.020	Steel/Pre-Nickel	.300	.535	.385	.230
40589	v	18-14	.197	10	.025	Brass	.300	.535	.385	.230
42110-3	v	18-14	.197	10	.025	Brass	.300	.570	.420	.230
40754	v	18-14	.197	10	.025	Brass/Tin	.300	.535	.385	.230
42111-3	v	18-14	.197	10	.025	Brass/Tin	.300	.570	.420	.230
42716-1	v	18-14	.197	10	.025	Stainless Steel	.300	.535	.385	.230
34839	v	18-14	.197	10	.020	Brass	.300	.535	.385	.230
40595	v	18-14	.197	10	.020	Brass/Tin	.300	.535	.385	.230
42314-1	v	18-14	.197	10	.020	Steel/Tin	.300	.535	.385	.230
41521	v							31324111		.230
60505-1	V •	18-14	.197	10	.020	Steel/Pre-Nickel Brass/Tin	.300	.535	.436	.275
40516	V•			- 6				.608	.436	.275
42424-1	V•	18-14	.145		.030	Brass/Tin Brass	.343	.608	.436	.275
40517	٧•	18-14	.171	8	.030		.343	.608	.436	.275
		18-14	.171	8	.030	Brass/Tin				
40977	V•	18-14	.197	10	.030	Brass/Tin	.343	.608	.436	.275
42611-1	V•	18-14	.234		.030	Brass /Tin	.343	.608	.436	.275
42611-2	V•	18-14	.234		.030	Brass/Tin	.343	.608	.436	.275
60956-1	V •	16-14	.130	-	.030	Brass/Tin	.281	.586	.446	.275

Serrated Wire Barre

RING TONGUE (cont'd)



Wire Range: 22-10



Wire Range: 18-14



Wire Range: 12-10



Wire Range: 18-14



Wire Range: 26-22



Wire Range: 26-22

CATALOG		WIRE	HOLE	STUD	STOCK	MATERIAL/		NOM	INAL	
NUMBER	TYPE	RANGE	DIA.	SIZE	THICK- NESS	FINISH	w	L	E	С
40796	٧•	16-14	.197	10	.030	Brass	.343	.608	.436	.275
40522	V•	12-10	.145	6	.040	Brass/Tin	.343	.677	.501	.281
42884-1	V •	12-10	.145	6	.040	Copper	.343	.677	.501	.281
42884-2	٧٠	12-10	.145	6	.040	Copper/Tin	.343	.677	.501	.281
42425-1	V •	12-10	.171	8	.040	Brass	.343	.677	.501	.281
40523	٧.	12-10	.171	8	.040	Brass/Tin	.343	.677	.501	.281
42425-3	V•	12-10	.171	8	.040	Copper	.343	.677	.501	.281
42425-5	V•	12-10	.171	8	.040	Copper/Tin	.343	.677	.501	.281
41911	۷•	12-10	.197	10	.040	Brass	.343	.677	.501	.281
40524	V •	12-10	.197	10	.040	Brass/Tin	.343	.677	.501	.281
41911-1	V•	12-10	.197	10	.040	Brass/Silver	.343	.677	.501	.281
41090	۷•	12-10	.197	10	.040	Copper/Tin	.343	.677	.501	.281
41090-1	V•	12-10	.197	10	.040	Steel/Nickel	.343	.677	.501	.281
40694	٧٠	12-10	.145	6	.030	Brass/Tin	.343	.677	.501	.281
40695	V •	12-10	.171	8	.030	Brass/Tin	.343	.677	.501	.281
40695-1	V •	12-10	.171	8	.030	Brass	.343	.677	.501	.281
640022-1	٧٠	12-10	.171	8	.040	Copper/Tin	.500	.810	.560	.360
60182-1	V•	12-10	.197	10	.030	Brass	.343	.677	.501	.281
40696	V •	12-10	.197	10	.030	Brass/Tin	.343	.677	.501	.281
40696-1	٧•	12-10	.197	10	.030	Steel/Nickel	.343	.677	.501	.281
- 15-15-15-1									-	
42146-1	W	18-14	.305 x .305	_	.020	Brass	.500	.765	.506	.350
42146-2	W	18-14	.305 x .305	_	.020	Brass/Tin	.500	.765	.506	.350
60407-1	W	18-14	.265 x .330	_	.016	Brass	.500	.765	.506	.350
61264-1	Х∙	12-10	.119	4	.030	Brass/Tin	.240	.659	.500	.281
61327-1	Υ	18-14	.171	8	.018	Brass/Tin	.295	.634	.487	.302
540128-1	Z	26-22	.060	_	.014	Brass/Tin	.190	.425	.330	.130
60329-1	z	26-22	.096		.014	Brass	.190	.425	.330	.130
60329-2	z	26-22	.096	_	.014	Brass/Tin	.190	.425	.330	.130
60181-1	z	26-22	.119	4	.014	Brass	.190	.425	.330	.130
60181-2	z	26-22	.119	4	.014	Brass/Tin	.190	.425	.330	.130

INSULATION PIERCING

CATALOG	TVDF	WIRE	INSULATION DIA PANCE	HOLE	STUD	STOCK	MATERIAL/		NOM	INAL	
NUMBER	TYPE	RANGE	DIA. RANGE	DIA.	SIZE	THICK- NESS	FINISH	W	L	E	С
41070	Α	26-22	.045060	.197	10	.020	Brass	.312	.767	.611	.406
41371	Α	22	.050065	.128		.012	Brass	.250	.580	.455	.250
42005	Α	22	.050065	.140	-	.012	Brass	.250	.580	.455	.250
60441-1	Α	22	.050065	.140	_	.012	Brass/Tin	.250	.580	.455	.250
41372	Α	22	.050065	.171	8	.012	Brass	.250	.580	.455	.250
42796-1	Α	22	.050065	.171	8	.012	Brass/Tin	.250	.580	.455	.250

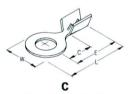
- † Applicator feed from side all others are end feed.

 Serrated Wire Barrel

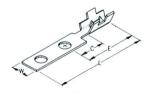
RING TONGUE (cont'd)



В Wire Range: 24-20



Wire Range: 22-16



Wire Range: 22-20



Wire Size: 20

CATALOC		WIRE	INSULATION	HOLE	STUD	STOCK THICK-	MATERIAL /		NOM	INAL	
CATALOG NUMBER	TYPE	RANGE	DIA. RANGE	DIA.	SIZE	THICK- NESS	MATERIAL/ FINISH	W	L	E	С
60308-1	В	24-20	.050070	.080		.016	Brass	.250	.626	.461	.25
60308-2	В	24-20	.050070	.080	_	.016	Brass/Tin	.250	.626	.461	.25
60572-1	В	24-20	.050070	.156	_	.016	Brass	.250	.626	.461	.25
42051	С	22-20	.050065	.065		.012	Brass	.186	.423	.330	.12
41148	С	22-20	.050065	.096		.012	Brass	.186	.423	.330	.12
41376	С	22-20	.050065	.096		.012	Brass/Tin	.165	.417	.330	.12
42836-1	С	22-20	.050065	.096		.012	Brass/Tin	.186	.423	.330	.12
60422-1	С	22-20	.050065	.096	- 00	.012	Brass/Gold	.165	.417	.330	.12
60368-1	С	22-20	.050065	.096		.012	Brass/Gold	.186	.423	.330	.12
60422-3	С	22-20	.050065	.096		.012	Brass/Nickel	.165	.417	.330	.12
60422-4	С	22-20	.050065	.096		.012	Brass/Gold	.165	.417	.330	.12
41149	С	22-20	.050065	.128		.012	Brass	.186	.423	.330	.12
41409	С	22-20	.050065	.128		.012	Brass/Tin	.186	.423	.330	.12
42023-0	С	20-16	.105120	.145	6	.020	Brass	.300	.655	.505	.24
42024-0	С	20-16	.105120	.145	6	.020	Brass/Tin	.300	.655	.505	.24
42023-7	С	20-16	.105120	.145	6	.020	Steel/Tin	.300	.655	.505	.24
42023-1	С	20-16	.105120	.171	8	.020	Brass	.300	.655	.505	.24
42023-1	С	20-16	.105120	.171	8	.020	Brass/Tin	.300	.655	.505	.24
42023-8	С	20-16	.105120	.171	8	.020	Steel/Tin	.300	.655	.505	.24
42023-8	С			.197	10	.020		.300	.655	.505	.24
	100000000000000000000000000000000000000	20-16	.105120			The state of the s	Brass		.655	.505	.24
42024-2	С	20-16	.105120	.197	10	.020	Brass/Tin	.300	All the second		
42023-9	С	20-16	.105120	.197	10	.020	Steel/Tin	.300	.655	.505	.24
42023-3	С	20-16	.105120	.197	10	.020	Stainless Steel	.300	.655	.505	.24
								010		407	-
40780†	D	22-20	.065085	(2).190		.020	Brass	.312	_	.437	.23
40781†	D	22-20	.065085	(2).190	_	.020	Brass	.312	1.093	.437	.23
41069	E	20	.065080	.197	10	.020	Brass	.312	.768	.612	.40
41533	F	20-18	.065080	.093	2	.020	Brass	.250	.570	.412	.20
41534	F	20-18	.065080	.093	2	.020	Brass/Tin	.250	.570	.412	.20
40745	F	20-18	.065080	.131	-	.020	Brass	.250	.570	.412	.20
40645	F	20-18	.065080	.131	_	.020	Brass/Tin	.250	.570	.412	.20
40677	F	20-18	.065080	.145	6	.020	Brass	.250	.570	.412	.20
41505	F	20-18	.065080	.145	6	.020	Brass/Tin	.250	.570	.412	.20
60258-1	G	20-18	.065080	.093	2	.020	Brass	.187	.570	.303	.09
60304-1	G	20-18	.065080	.093	2	.016	Brass	.187	.570	.303	.09
41628	G	20-18	.065080	.093	2	.020	Brass/Tin	.187	.570	.303	.09

- † Applicator feed from side all others are end feed.

 Serrated Wire Barrel



Wire Range: 20-18



Wire Range: 20-18

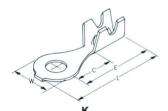
RING TONGUE (cont'd)



H Wire Range: 20-18



Wire Range: 20-18



Wire Range: 20-16



INSULATION PIERCING (Cont'd) STUD STOCK THICK-NESS NOMINAL WIRE INSULATION DIA. RANGE HOLE DIA. MATERIAL/ FINISH CATALOG NUMBER TYPE W С 41031 Н 20-18 .065-.080 .093 2 .020 Brass/Tin .250 .644 .464 .218 60421-1 20-18 .065-.080 .093 .016 J 2 Brass .187 .570 .348 .140 60569-1 J 20-18 .065-.080 .093 2 .012 Brass .187 .570 .348 .140 41024 20-16 .145 K .105-.120 6 .020 Brass .300 .650 .500 .234 42205-1 K 20-16 .105-.120 .145 6 .020 Steel/Tin .300 .650 .500 .234 40964 K 20-16 .105-.120 .171 8 .020 Brass .300 .650 500 .234 40900 20-16 .105-.120 .197 .020 K 10 Brass .300 .650 .500 .234 41465 K 20-16 .105-.120 197 020 Brass/Tin .300 650 500 10 234 .105-.120 Steel/Tin 40901 K 20-16 .197 10 .020 .300 .650 .500 .234 41982 М 18-16 .110-.130 .145 6 .016 Brass/Tin .281 .800 .660 .350 41981 М 18-16 .110-.130 .145 6 .016 Brass .281 .800 660 .350 61853-1 M 18-16 .110-.130 .197 10 .016 Brass .281 .800 .660 .350 41462 N 24-20 .050-.060 .090 .012 Brass/Tin .156 .470 .385 .102 .012 60203-1 N 24-20 .050-.060 .090 Brass .156 .470 .385 .102

† Applicator feed from side — all others are end feed.

.250-.300

.250-.300

.171

259

7MM

7MM

Serrated Wire Barrel

Р

41004

41851



.025

.025

Brass

Brass

8

Wire Range: 24-20



Wire Range: 18-16



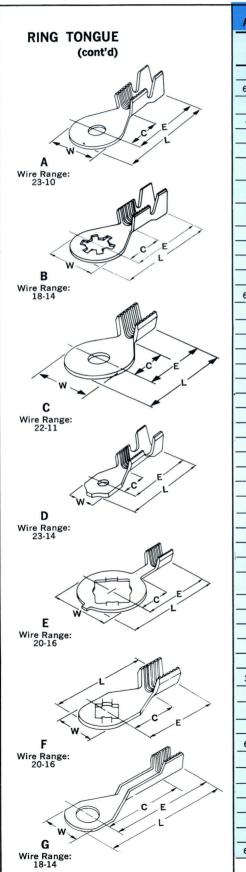
.342 .670

.380 .932

.500 .312

.742 .312

Wire Size: 7MM



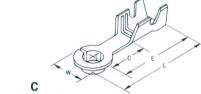
	R Cr	ттр								
CATALOG NUMBER	TYPE	MAGNET WIRE RANGE	INSULATION DIA. RANGE	HOLE DIA.	STUD	STOCK THICK- NESS		W L	E	С
61710-1	Α	11-13	.085150	.180	8	.025	Brass	.342 .833	.657	.312
540027-1	Α	14-11	.150190	.145	6	.025	Brass/Tin	.342 .82	7 .656	.312
61756-1	Α	12-10	.150190	.265	1/4	.025	Tin Plated Brass	.420 .872	2 .682	.312
485007-2	Α	15-12	.150190	.094	2	.025	Tin Plated Brass	.420 .870	.660	.312
61185-1	Α	15-12	.150190	.265	1/4	.025	Brass	.420 .870	.660	.312
61185-2	Α	15-12	.150190	.265	1/4	.025	Tin Plated Brass	.420 .870	.660	.312
61151-1	Α	(2)#17 or (2)#15	.150190 or (2) .115	.197	10	.025	Tin Plated Brass	.342 .827	.656	.312
60752-1	A	(2)#17 or (2)#15	.150190 or (2) .115	.171	8	.025	Brass	.342 .827	.656	.312
60752-2	Α	(2)#17 or (2)#15	.150190 or (2) .115	.171	8		Tin Plated Brass			
60318-1	Α	18-14	.100140	.197	10		Brass	.342 .833		
60318-2	A	18-14	.100140	.197	10	10000	Tin Plated Brass	.342 .833		
60320-1	A	18-14	.100140	.171	8	1550000	Brass	.342 .833		2000
60320-2	Α	18-14	.100140	.171	8	.020	Tin Plated Brass	.342 .833	.662	.312
640025-1	Α	20-16	.125165	.145	6	.020	Brass/Tin	.300 .70	0 .550	.23
60324-1	Α	20-16	.125165	.197	10	.020	Brass	.300 .700	.550	.23
60324-2	Α	20-16	.125165	.197	10	.020	Tin Plated Brass	.300 .700	.550	.230
60322-1	Α	20-16	.125165	.171	8	.020	Brass	.300 .700	.550	.230
60322-2	Α	20-16	.125165	.171	8	.020	Tin Plated Brass	.300 .700	.550	.230
60319-1	Α	23-19	.100140	.197	10	.020	Brass	.342 .833	.662	.31
60319-2	Α	23-19	.100140	.197	10	.020	Tin Plated Brass	.342 .833	.662	.312
60325-1	Α	23-19	.125165	.197	10	.020	Brass	.300 .700	.550	.230
60325-2	Α	23-19	.125165	.197	10	.020	Tin Plated Brass	.300 .700	.550	.230
60321-1	Α	23-19	.100140	.171	8	.020	Brass	.342 .833	3 .662	.31
60321-2	Α	23-19	.100140	.171	8	.020	Tin Plated Brass	.342 .833	.662	.31
60321-3	Α	23-19	.100140	.145	6	.020	Brass	.342 .833	.662	.31
60323-1	Α	23-19	.125165	.171	8	.020	Brass	.300 .700	.550	.23
60323-2	Α	23-19	.125165	.171	8	.020	Tin Plated Brass	.300 .700	.550	.23
485046-1	В	18-14	.080120	.204	10	.028	Lu-Bronze*	.370 .91	5 .730	.380
485044-1	В	18-14	.080120	.185	8	.028	Lu-Bronze*	.365 .882	2 .700	.380
485079-1	В	18-14	.080120	.173	8	.028	Lu-Bronze*	.370 .91	.730	.380
485045-1	В	18-14	.080120	.147	6	.028	Lu-Bronze*	.370 .91	.730	.38
61705-1	В	24-20 or (2)-24	.045080 or (2) .045 MAX	.197	10	.014	Tin Plated Brass	.375 .634	.447	.25
60224-1	С	22-18	<u> </u>	.132	_	.030	Brass	.290 .500	355	19
60536-1	c	22-18		.147		.030	Brass	.290 .500		
61719-1	c	22-18		.171	8	.030	Brass	.290 .500		_
485019-1	С	22-18		.090	2	.030	Brass	.290 .500	-	
350571-1	С	13-11		.180	_	.025	Brass/Tin	.342 .66		
61787-1	D	18-14	Special	.180	8	.020	Brass	.310 .833	3 ,662	.31
61787-2	D	18-14	Special	.180	8	.020	Tin Plated Brass			
640026-1	D	18-14	Special	.145	6	.020	Brass/Tin	.310 .83		
485070-1	D	23-19	.100140	.145	6	.020	Tin Plated Brass	.240 .833	.657	.312
505017-1	E	20-16	_	-	_	.020	Brass	.625 .940	.627	.46
505018-1	F	20-16			-	.020	Brass	.340 .830	.660	.500
640106-1	G	18-14		.180		.020	Brass	.310 1.0	50 877	60
040100-1	G	10-14		.180		.020	DIASS	.310 1.0	١١٥. ت	.09

EXTRUDED RING TONGUE

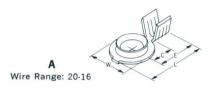




Wire Range: 20-16

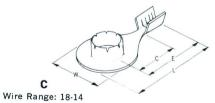


Wire Range: 20-18





Wire Range: 18-14





W	† Applica	ator fee
	41692†	D•
	41691†	D•

CATALOG	TYPE	WIRE	INSULATION	HOLE	STUD	STOCK THICK-	MATERIAL/		NOM	IINAL	
NUMBER	IIFE	RANGE	DIA. RANGE	DIA.	SIZE	NESS	FINISH	W	L	E	С
42481-1	Α	20-18	.075110	.194	_	.020	Brass	.335	.650	.468	.218
42481-2	Α	20-18	.075110	.194	_	.020	Brass/Tin	.335	.650	.468	.218
60546-1	Α	18-14	.120170 or (2) .115	.194	-	.020	Brass	.335	.650	.468	.218
61006-1†	В	20-16	.070100	* *	_	.020	Brass	.437	.963	.745	.460
350419-1	С	20-18	.060110	.126	_	.020	Brass	.225	.562	.455	.255

NON-INSULATION SUPPORT

TYPE	WIRE	HOLE	STUD	STOCK	MATERIAL/		NOM	INAL	
1112	RANGE	DIA.	SIZE	NESS	FINISH	W	L	E	С
A ·	20-16	.119	4	.020	Brass	.270	.408	.273	.145
A •	20-16	.119	4	.020	Brass/Tin	.270	.408	.273	.145
A •	20-16	.132	_	.020	Brass	.270	.408	.273	.145
A •	20-16	.132	_	.020	Brass/Tin	.270	.408	.273	.145
A •	20-16	.145	6	.020	Brass	.270	.408	.273	.145
A •	20-16	.145	6	.020	Brass/Tin	.270	.408	.273	.145
A •	20-16	.145	6	.020	Steel/Pre-Nickel	.270	.408	.273	.145
A •	20-16	.145	6	.020	Brass	.315	.440	.285	.160
A •	20-16	.145	6	.020	Brass/Tin	.315	.440	.285	.160
A •	20-16	.145	6	.020	Steel/Pre-Nickel	.315	.440	.285	.160
A •	20-16	.145	6	.020	Steel/Pre-Nickel	.315	.445	.285	.160
A •	20-16	.160	_	.020	Brass	.270	.408	.273	.145
A •	20-16	.160	_	.020	Brass/Tin	.270	.408	.273	.145
A •	20-16	.171	8	.020	Brass	.315	.445	.285	.160
A •	20-16	.171	8	.020	Brass	.270	.408	.273	.145
A •	20-16	.171	8	.020	Brass/Tin	.270	.408	.273	.145
A •	20-16	.171	8	.020	Brass	.315	.440	.285	.160
A •	20-16	.171	8	.020	Brass/Tin	.315	.440	.285	.160
A •	20-16	.171	8	.020	Steel/Pre-Nickel	.315	.440	.285	.160
A •	20-16	.171	8	.020	Brass/Tin	.315	.445	.285	.160
A •	20-16	.171	8	.020	Steel/Pre-Nickel	.315	.445	.285	.160
Α	20-16	.197	10	.020	Brass	.315	.445	.285	.160
A •	20-16	.197	10	.020	Brass	.315	.440	.285	.160
A •	20-16	.197	10	.020	Brass/Tin	.315	.440	.285	.160
A •	20-16	.197	10	.020	Steel/Pre-Nickel	.315	.440	.285	.160
A •	20-16	.197	10	.020	Steel/Pre-Nickel	.315	.445	.285	.160
В	18-14	*	_	.016	Brass	.500	.765	.506	.350
C•	18-14	* *	_	.016	Brass	.430	.690	.475	.265
C•	18-14	**	_	.016	Brass/Tin	.430	.690	.475	.265
D.	16-14	* *	_	.016	Brass	.430	.705	.490	.280
D•	16-14	* *		.016	Brass/Tin	.430	.705	.490	.280
	A • A • A • A • A • A • B C • C • D •	A • 20-16 A • 20	A 20-16 .145 A 20-16 .171 A 20-16 .197 A 20-16 .197 A 20-16 .197 A 20-16 .197 B 18-14 ** C 18-14 **	A	A ● 20·16 .119 4 .020 A ● 20·16 .119 4 .020 A ● 20·16 .132 — .020 A ● 20·16 .132 — .020 A ● 20·16 .145 6 .020 A ● 20·16 .160 — .020 A ● 20·16 .160 — .020 A ● 20·16 .171 8 .020 A ● 20·16 .171 8 .020 A ● <td>A ● 20-16 .119 4 .020 Brass A ● 20-16 .119 4 .020 Brass/Tin A ● 20-16 .132 — .020 Brass/Tin A ● 20-16 .132 — .020 Brass/Tin A ● 20-16 .145 6 .020 Brass/Tin A ● 20-16 .160 — .020 Brass/Tin A ● 20-16 .171 8 .020 Brass/Tin A ● 20-16</td> <td>A ● 20-16 .119 4 .020 Brass .270 A ● 20-16 .119 4 .020 Brass/Tin .270 A ● 20-16 .132 — .020 Brass/Tin .270 A ● 20-16 .132 — .020 Brass/Tin .270 A ● 20-16 .145 6 .020 Brass/Tin .315 A ● 20-16 .145 6 .020 Brass/Tin .315 A ● 20-16 .145 6 .020 Steel/Pre-Nickel .315 A ● 20-16 .145 6 .020 Brass .270 A ● 20-16 .171 8 .020</td> <td>TYPE RANGE DIA. SIZE THICK-NESS FINISH W L A ● 20·16 .119 4 .020 Brass .270 .408 A ● 20·16 .119 4 .020 Brass/Tin .270 .408 A ● 20·16 .132 — .020 Brass/Tin .270 .408 A ● 20·16 .145 6 .020 Brass/Tin .270 .408 A ● 20·16 .145 6 .020 Brass/Tin .270 .408 A ● 20·16 .145 6 .020 Brass/Tin .270 .408 A ● 20·16 .145 6 .020 Brass .315 .440 A ● 20·16 .145 6 .020 Brass/Tin .315 .440 A ● 20·16 .145 6 .020 Steel/Pre-Nickel .315 .449 A ● 20·16 .160<td>TYPE RANGE DIA. SIZE NESS THICK NESS FINISH FINISH W L E A ● 20-16 .119 4 .020 Brass .270 .408 .273 A ● 20-16 .132 — .020 Brass .270 .408 .273 A ● 20-16 .132 — .020 Brass/Tin .270 .408 .273 A ● 20-16 .145 6 .020 Brass/Tin .270 .408 .273 A ● 20-16 .145 6 .020 Brass/Tin .270 .408 .273 A ● 20-16 .145 6 .020 Brass/Tin .270 .408 .273 A ● 20-16 .145 6 .020 Brass/Tin .315 .440 .285 A ● 20-16 .145 6 .020 Steel/Pre-Nickel .315 .445 .285 A ● 20-16 <t< td=""></t<></td></td>	A ● 20-16 .119 4 .020 Brass A ● 20-16 .119 4 .020 Brass/Tin A ● 20-16 .132 — .020 Brass/Tin A ● 20-16 .132 — .020 Brass/Tin A ● 20-16 .145 6 .020 Brass/Tin A ● 20-16 .160 — .020 Brass/Tin A ● 20-16 .171 8 .020 Brass/Tin A ● 20-16	A ● 20-16 .119 4 .020 Brass .270 A ● 20-16 .119 4 .020 Brass/Tin .270 A ● 20-16 .132 — .020 Brass/Tin .270 A ● 20-16 .132 — .020 Brass/Tin .270 A ● 20-16 .145 6 .020 Brass/Tin .315 A ● 20-16 .145 6 .020 Brass/Tin .315 A ● 20-16 .145 6 .020 Steel/Pre-Nickel .315 A ● 20-16 .145 6 .020 Brass .270 A ● 20-16 .171 8 .020	TYPE RANGE DIA. SIZE THICK-NESS FINISH W L A ● 20·16 .119 4 .020 Brass .270 .408 A ● 20·16 .119 4 .020 Brass/Tin .270 .408 A ● 20·16 .132 — .020 Brass/Tin .270 .408 A ● 20·16 .145 6 .020 Brass/Tin .270 .408 A ● 20·16 .145 6 .020 Brass/Tin .270 .408 A ● 20·16 .145 6 .020 Brass/Tin .270 .408 A ● 20·16 .145 6 .020 Brass .315 .440 A ● 20·16 .145 6 .020 Brass/Tin .315 .440 A ● 20·16 .145 6 .020 Steel/Pre-Nickel .315 .449 A ● 20·16 .160 <td>TYPE RANGE DIA. SIZE NESS THICK NESS FINISH FINISH W L E A ● 20-16 .119 4 .020 Brass .270 .408 .273 A ● 20-16 .132 — .020 Brass .270 .408 .273 A ● 20-16 .132 — .020 Brass/Tin .270 .408 .273 A ● 20-16 .145 6 .020 Brass/Tin .270 .408 .273 A ● 20-16 .145 6 .020 Brass/Tin .270 .408 .273 A ● 20-16 .145 6 .020 Brass/Tin .270 .408 .273 A ● 20-16 .145 6 .020 Brass/Tin .315 .440 .285 A ● 20-16 .145 6 .020 Steel/Pre-Nickel .315 .445 .285 A ● 20-16 <t< td=""></t<></td>	TYPE RANGE DIA. SIZE NESS THICK NESS FINISH FINISH W L E A ● 20-16 .119 4 .020 Brass .270 .408 .273 A ● 20-16 .132 — .020 Brass .270 .408 .273 A ● 20-16 .132 — .020 Brass/Tin .270 .408 .273 A ● 20-16 .145 6 .020 Brass/Tin .270 .408 .273 A ● 20-16 .145 6 .020 Brass/Tin .270 .408 .273 A ● 20-16 .145 6 .020 Brass/Tin .270 .408 .273 A ● 20-16 .145 6 .020 Brass/Tin .315 .440 .285 A ● 20-16 .145 6 .020 Steel/Pre-Nickel .315 .445 .285 A ● 20-16 <t< td=""></t<>

- ed from side all others are end feed.
- Serrated Wire Barrel
- * Extrusion used as .203 Dia. locking pin for brush spring. ** Extrusion used as rivet in .250 Dia. hole.

EXTRUDED RING TONGUE (cont'd)



Wire Range: .090-.125 Calrod

FLAG RING TONGUE



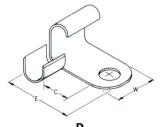
A Wire Range: 18-12



B Wire Range: 18-14



Wire Range: 18-10



Wire Range: 16-12

NON-IN	SULA [*]	TION SUF	PORT (Co	ont'd)					
CATALOG	TYPE	WIRE	HOLE	STUD	STOCK THICK-	MATERIAL/	gia.	NOM	INAL	127
NUMBER	TIPE	RANGE	DIA.	SIZE	NESS	FINISH	W	L	E	С
42994-1	E•	.090125 Calrod	8-32 NC-2 Thread	-	.032	Steel/Nickel	.300	.602	.425	.220
42994-2	E•	.090125 Calrod	8-32 NC-2 Thread	-	.032	Stainless Steel	.300	.602	.425	.220
640056-1	E•	24-20	6-32 NC-2 Thread	_	.025	Brass	.300	.602	.425	.280
61106-1	F	Tinsel	***	_	.012	Brass/Tin	.140	.360	.210	.100
61463-1†	G	24-20	***	_	.012	Annealed Brass	.200	.350	.245	.130
61463-3†	G	24-20	***	_	.012	Annealed Brass/Tin	.200	.350	.245	.130

*** Extrusion used as rivet in .100 Dia. hole. **** Extrusion used as rivet in .115 Dia. hole.





Wire Range: 24-20

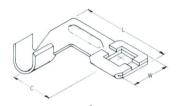
INSULATION SUPPORT

CATALOG	TYPE	WIRE	INSULATION	HOLE	STUD	STOCK THICK-	MATERIAL/		NOM	INAL	
NUMBER	ITPE	RANGE	DIA. RANGE	DIA.	SIZE	NESS	FINISH	W	L	E	C
61740-1†	A •	18-12	.110210	.171	8	.018	Brass/Tin	.354	.740	.532	.263
C1110.11			100 140	176		200	D (D T)	200			070
61443-1†	В•	18-14	.100140	.176	_	.020	Brass/Pre-Tin	.380	_		.270
41892†	C•	18-12	.110210	.146	_	.018	Brass	.376	.720	.532	.263
42189-1†	C•	18-12	.110210	.146	_	.018	Brass/Tin	.376	.720	.532	.263
41893†	C•	18-12	.110210	.172	_	.018	Brass	.376	.720	.532	.263
42190-1†	C•	18-12	.110210	.172		.018	Brass/Tin	.376	.720	.532	.263
41894†	C •	18-12	.110210	.203	_	.018	Brass	.376	.720	.532	.263
42191-1†	C•	18-12	.110210	.203	_	.018	Brass/Tin	.376	.720	.532	.263
42191-4†	C•	18-12	.110210	.203	_	.018	Steel/Nickel	.376	.720	.532	.263
42903*1†	C•	18-12	.110210	.265	1/4	.018	Brass	.376	.720	.532	.263
42903-2†	C•	18-12	.110210	.265	1/4	.018	Brass/Tin	.376	.720	.532	.263
61282-1†	C•	12-10	.110210	.145	6	.018	Brass	.376	.720	.532	.263
61525-1†	C•	12-10	.110210	.171	8	.018	Brass	.376	.720	.532	.263
42898-1†	C•	12-10	.110210	.203	_	.018	Brass	.376	.720	.532	.263
42898-2†	C•	12-10	.110210	.203	_	.018	Brass/Tin	.376	.720	.532	.263
											Ε, ,
41702†	D	16-12	.090120	.093	2	.030	Brass/Tin	.375	.620	_	.35
42317†	D	16-12	.090120	.171	8	.030	Brass	.375	.620	_	.35
41562†	D	16-12	.090120	.171	8	.030	Brass/Tin	.375	.620	_	.35
40998†	D	16-12	.090120	.197	10	.030	Brass/Tin	.375	.620	_	.35
40910†	D	16-12	.090120	.197	10	.030	Steel/Tin	.375	.620	-	.35

† Applicator feed from side — all others are end feed.

Serrated Wire Barrel

FLAG RING TONGUE (cont'd)



Wire Range: 20-16



B Wire Range: 18-16



Wire Range: 18-16

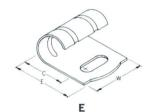
SPADE TONGUE



NON-INS	ULATIO	ON SUPI	PORT							
CATALOG NUMBER	TYPE	WIRE	HOLE DIA.	STUD	STOCK THICK-	MATERIAL/ FINISH	W	NOM	INAL E	С
					NESS					
42803-1†	A	20-16	.260 Sq.	_	.025	Steel/Pre-Nickel	.500	.995	_	.584
41984-1†	В	18-16	.096		.020	Brass	.280	.496	.342	.220
41984†	В	18-16	.096	_	.020	Brass/Tin	.280	.496	.342	.220
41764†	В	18-16	.096	_	.020	Steel/Pre-Nickel	.280	.496	.342	.220
41443†	В	18-16	.145	6	.020	Brass/Tin	.280	.496	.342	.220
42754-1†	В	18-16	.171	8	.020	Brass	.280	.496	.342	.220
42754-2†	В	18-16	.171	8	.020	Brass/Tin	.280	.496	.342	.220
41329†	В	18-16	.197	10	.020	Brass/Tin	.280	.496	.342	.220
	-									
42316-1†	С	18-16	.171	8	.020	Brass	.370	.465	.343	.208
40703†	С	18-16	.171	8	.020	Brass/Tin	.370	.465	.343	.208
		13, 61								
41457†	D	18-16	.197	10	.020	Brass	.370	.465	.343	.208
41458†	D	18-16	.197	10	.020	Brass/Tin	.370	.465	.343	.208
				g Albert						
42719-1†	E	Special	.172 x .210	_	.016	Brass	.343	.484	_	_
42719-2†	E	Special	.172 x .210	_	.016	Brass/Tin	.343	.484	-	_



Wire Range: 18-16



INSULATION SUPPORT

CATALOG	TYPE	WIRE	INSULATION	HOLE	STUD	STOCK THICK-	MATERIAL/		NOM	IINAL	
NUMBER	ITPE	RANGE	DIA. RANGE	DIA.	SIZE	NESS	FINISH	W	L	E	С
61346-1	A •	26-20	.048078	.065	-	.020	Brass/Tin	.250	.553	.425	.215
60124-1	A •	26-20	.048078	.142	_	.020	Brass	.250	.563	.422	.215
60124-2	A •	26-20	.048078	.142	_	.020	Brass/Tin	.250	.563	.422	.215
60403-1*	Α	24-22	.060100	.171	8	.020	Brass	.275	.657	.465	.175
60403-2*	Α	24-22	.060100	.171	8	.020	Brass/Tin	.275	.657	.465	.175
42160-1*	A •	24-20	.048071	.115	_	.020	Brass	.187	.517	.392	.185
42160-2*	A •	24-20	.048071	.115	_	.020	Brass/Tin	.187	.517	.392	.185
42161-1	A •	24-20	.048071	.128	_	.020	Brass	.187	.517	.392	.185
42161-2	A •	24-20	.048071	.128	_	.020	Brass/Tin	.187	.517	.392	.185
42156-1	A •	24-20	.048071	.133	_	.020	Brass	.250	.578	.422	.215
42445-2	A •	24-20	.048071	.133	_	.020	Brass/Tin	.250	.578	.422	.215
60445-1	A •	24-20	.048078	.145	6	.014	Brass	.250	.598	.442	.215
60445-2	A •	24-20	.048078	.145	6	.014	Brass/Tin	.250	.598	.442	.215
60499-1	A •	24-20	.048078	.119	4	.014	Brass/Tin	.190	.573	.442	.215
60344-1	A •	24-20	.048078	.133	-	.014	Brass	.250	.598	.442	.215
60344-2	A •	24-20	.048078	.133	-	.014	Brass/Tin	.250	.598	.422	.215
60500-1	A •	24-20	.048078	.171	8	.014	Brass/Tin	.300	.590	.442	.215

- † Applicator feed from side all others are end feed.
- Serrated Wire Barrel
- Terminal also available with flange on spade tongue formed by applicator during crimping operation. Add suffix letter (A) to part no. when ordering applicator tooling.



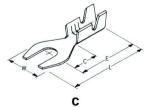
SPADE TONGUE (cont'd)



Wire Range: 26-14



Wire Range: 24-6



Wire Range: 24-20

		0			4700					TE SE	
INSULAT	ION S	SUPPO	RT (Cont'c	1)							
CATALOG		WIRE	INSULATION	HOLE	STUD	STOCK	MATERIAL/		NOM	INAL	
NUMBER	TYPE	RANGE	DIA. RANGE	DIA.	SIZE	THICK- NESS	FINISH	W	L	E	С
60501-1	A •	24-20	.048078	.197	10	.014	Brass/Tin	.300	.590	.442	.215
40897*	Α	22-18	.060100	.145	6	.020	Brass	.275	.657	.465	.175
41077*	Α	22-18	.060100	.145	6	.020	Brass/Tin	.275	.657	.465	.175
41077-1*	Α	22-18	.060100	.145	6	.020	Brass/Tin	.275	.657	.465	.175
41030*	Α	22-18	.060100	.171	8	.020	Brass	.275	.657	.465	.175
41382*	Α	22-18	.060100	.171	8	.020	Brass/Tin	.275	.657	.465	.175
40622*	Α	20-16	.090130	.145	6	.020	Brass	.275	.657	.463	.175
40763*	Α	20-16	.090130	.145	6	.020	Brass/Tin	.275	.657	.463	.175
42939-1*	Α	20-16	.090130	.145	6	.020	Copper/Tin	.275	.657	.463	.175
41811*	Α	20-16	.090130	.171	8	.020	Brass	.275	.657	.463	.175
41343*	Α	20-16	.090130	.171	8	.020	Brass/Tin	.275	.657	.463	.175
60550-1*	A •	18-16	.075110	.145	6	.018	Brass/Tin	.250	.664	.495	.215
60551-1	A •	18-16	.075110	.171	8	.018	Brass/Tin	.300	.664	.495	.215
60552-1	A •	18-16	.075110	.197	10	.018	Brass/Tin	.300	.664	.495	.215
60773-1*	A •	18-14	.100140	.145	6	.018	Brass	.295	.748	.540	.235
60773-2*	A •	18-14	.100140	.145	6	.018	Brass/Tin	.295	.748	.540	.235
60774-1*	A •	18-14	.100140	.171	8	.018	Brass	.295	.748	.540	.235
60774-2*	A •	18-14	.100140	.171	8	.018	Brass/Tin	.295	.748	.540	.235
61431-1	Α	18-14	.100140	.171	8	.030	Brass/Tin	.390	.752	.612	.312
61430-1	Α	18-14	.100140	.197	10	.030	Brass/Tin	.390	.752	.612	.312
60775-1*	A •	18-14	.100140	.197	10	.018	Brass	.295	.748	.540	.235
60775-2*	A •	18-14	.100140	.197	10	.018	Brass/Tin	.295	.748	.540	.235
60725-1	Α	18-14	.130180	.145	6	.020	Brass/Tin	.275	.657	.463	.175
60140-1	Α	18-14	.130180	.171	8	.020	Brass	.275	.657	.463	.175
60140-2	Α	18-14	.130180	.171	8	.020	Brass/Tin	.275	.657	.463	.175
				1100				A STATE			
485039-1†	В.•	24-20	.050100	.145	6	.020	Brass/Tin	.285	.605	.470	.220
485040-1†	В●	24-20	.050100	.197	10	.020	Brass/Tin	.375	.650	.470	.220
485041-1†	В●	24-20	.050100	.265	1/4	.020	Brass/Tin	.470	.815	.590	.340
485042-1†	В●	24-20	.050100	.328	5/16	.020	Brass/Tin	.470	.815	.590	.340
485031-1†	В●	18-14	.085140	.145	6	.025	Brass/Tin	.285	.730	.585	.220
485032-1†	В●	18-14	.085140	.197	10	.025	Brass/Tin	.375	.765	.585	.220
485033-1†	В●	18-14	.085140	.265	1/4	.025	Brass/Tin	.470	.930	.705	.340
485034-1†	В●	18-14	.085140	.328	5/16	.025	Brass/Tin	.470	.930	.705	.340
61859-1†	В●	18-14	.090150	.171	8	.030	Brass/Tin	.375	.930	.750	.400
61857-1†	В●	18-14	.090150	.197	10	.030	Brass/Tin	.375	.930	.750	.400
485024-1†	В●	12-10	.125220	.197	10	.030	Brass/Tin		.830		.220
485026-1†	В●	12-10	.125220	.265	1/4	.030	Brass/Tin	.470	.995	.770	.340
485025-1†	В●	12-10	.125220	.328	5/16	.030	Brass/Tin	.470	.995	.770	.340
61858-1†	В●	12-10	.135220	.197	10	.040	Brass/Tin		.990	.810	.400
61855-1†	В●	10-6	.170290	.197	10	.040	Brass/Tin		1.015	.810	.400
rene sa					- 111						
42158-1	C•	24-20	.048071	.171	8	.020	Brass	.375	.590	.465	.258
42158-2	C•	24-20	.048071	.171	8	.020	Brass/Tin	.375	.590	.465	.258
42159-1	C•	24-20	.048071	.187	_	.020	Brass	.375	.590	.465	.258
42159-2	C•	24-20	.048071	.187		.020	Brass/Tin	.375	.590	.465	.258
42509-1	C•	24-20	.048071	.197	10	.020	Brass	.375	.590	.465	.258
42509-2	C•	24-20	.048071	.197	10	.020	Brass/Tin	.375	-	.465	.258
Serrate			.0.0.071				ed from side — a				.230

Serrated Wire Barrel

Serrated Wire Barrel † Applicator feed from side — all others are end feed.

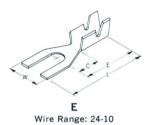
Terminals also available with flange on spade tongue — formed by applicator during crimping operation. Add suffix letter (A) to part no. when ordering applicator tooling.

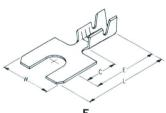


SPADE TONGUE (cont'd)



Wire Range: 24-20





Wire Range: 26-18



Wire Range: 24-18



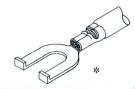
Wire Range: 20-14

		00110	RT (Cont'	<u>u, </u>		2000					
ATALOG NUMBER	TYPE	WIRE RANGE	INSULATION DIA. RANGE		STUD SIZE	STOCK THICK- NESS	MATERIAL/ FINISH	- w	NOM	IINAL	
60539-1	D	24-20	.048078	(2) .196	_	.014	Brass	.300	1.290	.540	.3:
60539-21	D	24-20	.048078	(2) .196	_	.014	Brass/Tin	.300	1.290	.540	.3
	414	R. L.									
60494-1	E	24-20	.045080	.119	4	.020	Brass/Tin	.290	.621	.470	.2
60495-1	E	24-20	.045080	.145	6	.020	Brass/Tin	.290	.621	.470	.2
60466-1	Е	24-20	.045080	.171	8	.020	Brass	.290	.621	.470	.2
60466-2	Е	24-20	.045080	.171	8	.020	Brass/Tin	.290	.621	.470	.2
60467-1	Е	24-20	.045080	.197	10	.020	Brass	.290	.621	.470	.2
60467-2	Е	24-20	.045080	.197	10	.020	Brass/Tin	.290	.621	.470	.2
41583*	E	24-20	.080100	.119	4	.020	Brass	.290	.621	.470	.2
41587*	Е	24-20	.080100	.119	4	.020	Brass/Tin	.290	.621	.470	.2
41584*	E	24-20	.080100	.145	6	.020	Brass	.290	.621	.470	.2
41588*	E	24-20	.080100	.145	6	.020	Brass/Tin	.290	.621	.470	.2
41585*	E	24-20	.080100	.171	8	.020	Brass	.290	.621	.470	.2
41589*	E	24-20	.080100	.171	8	.020	Brass/Tin	.290	.621	.470	.2
41586*	E	24-20	.080100	.197	10	.020	Brass	.290	.621	.470	.2
41590*	E	24-20	.080100	.197	10	.020	Brass/Tin	.290	.621	.470	.2
60671-1*		24-20	.080100	.145	6	.018	Brass	.290	.621	.470	.2
60671-2*		24-20	.080100	.145	6	.018	Brass/Tin	.290	.621	.470	.2
60672-1*	_	24-20	.080100	.171	8	.018	Brass	.290	.621	.470	.2
60672-2*		24-20	.080100	.171	8	.018	Brass/Tin	.290	.621	.470	.2
60673-1*		24-20	.080100	.197	10	.018	Brass	.290	.621	.470	.2
60673-2*		24-20	.080100	.197	10	.018	Brass/Tin	.290	.621	.470	.2
61338-1	E	12-10	.150210	.197	10	.030	Brass/Tin	.400		.765	.3
01330-1		12-10	.130210	.137	10	.030	Drass/ IIII	.400	1.0+0	., 05	5
41.450		25.00	252 225	1.15	_	200		205		440	_
41469	F•	26-20	.050095	.145	6	.020	Brass	.295	.570	.443	.1
41470	F•	26-20	.050095	.145	6	.020	Brass/Tin	.295	.570	.443	.1
41610	F	20-18	.065090	.145	6	.025	Brass/Tin	.375	.750	.555	.2
41635	F	20-18	.065090	.145	6	.025	Brass/Tin	.437	.750	.555	.2
41611	F	20-18	.065090	.173	_	.025	Brass/Tin	.375	.750	.555	.2
41636	F	20-18	.065090	.173	_	.025	Brass/Tin	.437	.750	.555	.2
41612	F	20-18	.065090	.197	10	.025	Brass/Tin	.375	.750	.555	.2
41637	F	20-18	.065090	.197	10	.025	Brass/Tin	.437	.750	.555	.2
						10 7 1					
61238-1	G	24-20	.075100	.119	4	.020	Brass/Tin	.250	.535	.442	.2
42413-1	G	20-18	.075100	.119	4	.020	Brass	.235	.535	.442	.2
40880	G	20-18	.075100	.119	4	.020	Brass	.250	.532	.442	.2
42413-2	G	20-18	.075100	.119	4	.020	Brass/Tin	.235	.535	.442	.2
40644	G	20-18	.075100	.119	4	.020	Brass/Tin	.250	.535	.442	.2
41734	Н	20-16	.100140	.145	6	.030	Brass/Tin	.343	.752	.612	.3
60071-1	Н	20-16	.100140	.171	8	.030	Brass	.343	.752	.612	.3
41735	Н	20-16	.100140	.171	8	.030	Brass/Tin	.343	.752	.612	.3
41957	Н	20-16	.100140	.197	10	.030	Brass	.343	.752	.612	.3
40969	Н	20-16	.100140	.197	10	.030	Brass/Tin	.343	.752	.612	.3
40650	Н	20-16	.100140	.197	10	.031	Copper/Tin	.343	.752	.612	.3
40656	Н	18-14	.100140	.145	6	.030	Brass	.343	.752	.612	.3

 $[\]dagger$ Applicator feed from side — all others are end feed.

Serrated Wire Barrel

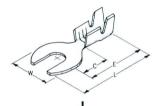
Terminals also available with flange on spade tongue — formed by applicator during crimping operation. Add suffix letter (A) to part no. when ordering applicator tooling.



SPADE TONGUE (cont'd)



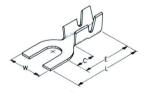
Wire Range: 20-14



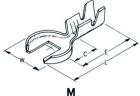
Wire Range: 18-14



Wire Range: 18-14



Wire Range: 24-14



Wire Range: 18-14

CATALOG		WIRE	INSULATION	HOLE	STUD	STOCK THICK-	MATERIAL/		NOM	IINAL	
NUMBER	TYPE	RANGE	DIA. RANGE	DIA.	SIZE	THICK- NESS	FINISH	W	L	E	
40806	Н	18-14	.100140	.145	6	.030	Brass/Tin	.343	.752	.612	.3
40657	Н	18-14	.100140	.171	8	.030	Brass	.343	.752	.612	.3
40865	Н	18-14	.100140	.171	8	.030	Brass/Tin	.343	.752	.612	.3
42291-1	Н	18-14	.100140	.171	8	.025	Brass	.343	.752	.612	.3
42291-2	Н	18-14	.100140	.171	8	.025	Brass/Tin	.343	.752	.612	.3
40658	Н	18-14	.100140	.197	10	.030	Brass	.343	.752	.612	.3
40808	Н	18-14	.100140	.197	10	.030	Brass/Tin	.343	.752	.612	.3
40808-1	Н	18-14	.100140	.197	10	.031	Steel/Nickel	.343	.752	.612	.3
42813-1	Н	18-14	.100140	.223	12	.025	Brass	.343	.752	.612	.3
42813-2	Н	18-14	.100140	.223	12	.025	Brass/Tin	.343	.752	.612	.3
60077.1	1.0	10.14	100 170	171	0	020	D (T)	200	744	545	
60977-1	J.	18-14	.120170	.171	8	.030	Brass/Tin	.300	.744	.545	.2
41380	К	18-14	.130180	.195	_	.025	Brass/Tin	.312	.646	.552	.2
the life							The residual is				
60509-1*	L	24-20	.045080	.145	6	.020	Brass	.296	.818	.544	.:
41259*	L	22-16	.100130	.145	6	.031	Copper/Tin	.296	.818	.592	.2
60576-1*	L	22-16	.100130	.145	6	.031	Steel/Nickel	.296	.818	.592	.2
42047*	L	22-16	.100130	.171	8	.031	Copper/Tin	.406	.818	.592	.2
61712-1*	L	22-18	.140185	.197	10	.020	Brass	.343	.657	.465	.1
41609	L	18-14	.130180	.145	6	.025	Brass	.312	.646	.552	.2
60456-1	L	18-14	.130180	.145	6	.025	Brass/Tin	.312	.646	.552	.2
60251-1	L	18-14	.130180	.171	8	.025	Brass	.312	.645	.520	.2
60251-2	L	18-14	.130180	.171	8	.025	Brass/Tin	.312	.645	.520	.2
50000 11		10.11	100 100	.205 x		000	O	400	000	610	
60998-1†	М•	18-14	.120180	.291		.030	Copper/Tin	.490	.800	.613	.3
61053-1†	M •	18-14	.080120	.205 x .291	_	.030	Copper/Tin	.490	.800	.613	.3
60999-1†	N•	18-14	.120180	.205 x .291	-	.030	Copper/Tin	.490	Max. .715	_	
61054-1†	N•	18-14	.080120	.205 x .291	-	.030	Copper/Tin	.490	Max. .710	-	-
60389-1*	P•	20-16	.100140	.145	6	.020	Brass	.280	.757	.530	.:
60390-1*	Pe	20-16	.100140	.171	8	.020	Brass	.280	.757	.530	.2
60391-1*	Pe	20-16	.100140	.197	10	.020	Brass	.280	.757	.530	.2
								.200			
50502-1	Q.	26-22	.035045	.133		.016	Brass/Tin	.250	.545	.435	.2
50502-2	Q.	26-22	.035045	.133		.016	Brass	.250	.545	.435	.2

- Serrated Wire Barrel
 Terminals also available with flange on spade tongue formed by applicator during crimping operation. Add suffix letter (A) to part no. when ordering applicator tooling.



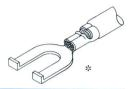
Wire Range: 18-14



Wire Range: 20-16



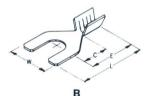
Q Wire Range: 26-22



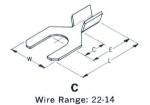
SPADE TONGUE (cont'd)



Wire Range: 22-14



Wire Range: 12-10



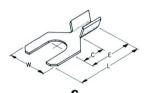
NON-INS	ULATI	ON SUF	PPORT							
CATALOG		WIRE	HOLE	STUD	STOCK	MATERIAL /		NOM	INAL	
NUMBER	TYPE	RANGE	DIA.	SIZE	THICK- NESS	MATERIAL/ FINISH	W	L	E	С
42725-1	Α	22-16	.125	- I	.020	Brass	.250	.531	.406	.250
40608	Α	22-16	.125	_	.020	Brass/Tin	.250	.531	.406	.250
41879	Α	22-16	.125	_	.020	Steel/Pre-Nickel	.250	.531	.406	.250
34568	Α	20-16	.145	6	.020	Brass	.260	.472	.350	.194
40687	Α	20-16	.145	6	.020	Brass/Tin	.260	.472	.350	.194
40950	Α	20-14	.145	6	.030	Brass	.260	.472	.350	.194
41441	Α	18-14	.145	6	.030	Brass	.339	.688	.500	.344
34815	Α	18-14	.145	6	.030	Brass/Tin	.339	.688	.500	.344
41363	Α	18-14	.145	6	.030	Steel/Tin	.339	.688	.500	.344
61381-2	Α	18-14	.171	8	.030	Brass	.339	.688	.500	.344
61381-1	Α	18-14	.171	. 8	.030	Brass/Tin	.339	.688	.500	.344
40944	Α	18-14	.171	8	.020	Steel/Nickel	.315	.537	.389	.249
41442	Α	18-14	.197	10	.030	Brass	.339	.688	.500	.344
34816	Α	18-14	.197	10	.030	Brass/Tin	.339	.688	.500	.344
									-	
60158-1†	В•	12-10	.197	10	.040	Brass	.530	.965	.700	.435
60158-2†	В●	12-10	.197	10	.040	Brass/Tin	.530	.965	.700	.435
60515-1†	В•	12-10	.218	_	.040	Brass/Tin	.530	.965	.700	.435
60159-1†	В●	12-10	.265	1/4	.040	Brass	.530	.965	.700	.435
60159-2†	В●	12-10	.265	1/4	.040	Brass/Tin	.530	.965	.700	.435
60313-1†	В•	12-10	.281		.040	Brass	.530	.965	.700	.435
60313-2†	В●	12-10	.281	_	.040	Brass/Tin	.530	.965	.700	.435
60160-1†	В•	12-10	.328	5/16	.040	Brass	.530	.965	.700	.435
60160-2†	В●	12-10	.328	5/16	.040	Brass/Tin	.530	.965	.700	.435
60161-1†	В●	12-10	.390	3/8	.040	Brass	.530	.965	.700	.435
60161-2†	В•	12-10	.390	3/8	.040	Brass/Tin	.530	.965	.700	.435
			e leaning							
42268-1	С	22-18	.145	6	.020	Brass	.250	.578	.422	.215
42268-2	С	22-18	.145	6	.020	Brass/Tin	.250	.578	.422	.215
42318-1	С	20-16	.145	6	.020	Brass	.275	.527	.330	.194
42318-2	С	20-16	.145	6	.020	Brass/Tin	.275	.527	.330	.194
40636*	С	20-16	.145	6	.020	Brass/Tin	.275	.492	.295	.175
34594*	С	20-16	.145	6	.020	Brass	.275	.492	.295	.175
42319-1	С	20-16	.171	8	.020	Brass	.275	.527	.295	.175
42319-2	С	20-16	.171	8	.020	Brass/Tin	.275	.527	.295	.175
41402*	С	20-16	.171	8	.020	Brass/Tin	.275	.492	.295	.175
350435-1	С	18-14	.125	_	.025	Brass	.275	.492	.295	.175
40576*	С	18-14	.145	6	.030	Brass	.275	.492	.330	.175
40783*	С	18-14	.145	6	.030	Brass/Tin	.275	.492	.295	.175
40577*	С	18-14	.145	6	.025	Brass	.275	.482	.295	.175
42320-1	С	18-14	.145	6	.025	Brass	.275	.527	.330	.175
42320-2	С	18-14	.145	6	.025	Brass/Tin	.275	.527	.330	.175
40819*	С	18-14	.145	6	.025	Brass/Tin	.275	.482	.295	.175
60266-1*	С	18-14	.145	6	.020	Brass	.275	.527	.330	.175
60266-2*	С	18-14	.145	6	.020	Brass/Tin	.275	.527	.330	.175
41751*	С	18-14	.145	6	.020	Brass	.275	.492	.295	.175
41751-1*	С	18-14	.145	6	.020	Brass/Tin	.275	.492	.295	.175
40782*	С	18-14	.171	8	.020	Brass	.275	.492	.295	.175

Applicator feed from side — all others are end feed.

Serrated Wire Barrel

Terminals also available with flange on spade tongue — formed by applicator during crimping operation. Add suffix letter (A) to part no. when ordering applicator tooling.

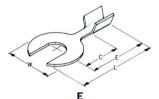
SPADE TONGUE (cont'd)



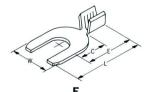
Wire Range: 22-14



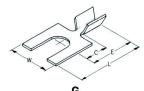
Wire Range: 20-14



Wire Range: 20-14



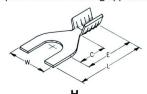
Wire Range: 18-10



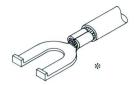
Wire Range: 22-16

0171105			HOLE	OTHE	STOCK			NON	IINAL	
CATALOG NUMBER	TYPE	WIRE RANGE	HOLE DIA.	STUD	THICK- NESS	MATERIAL/ FINISH	W	L	E	С
40782-1*	С	18-14	.171	8	.020	Steel Pre-Nickel	.275	.492	.295	.17
60267-1*	С	18-14	.171	8	.020	Brass	.275	.527	.330	.17
60267-2*	С	18-14	.171	8	.020	Brass/Tin	.275	.527	.330	.17
40705*	С	18-14	.171	8	.025	Brass	.275	.482	.295	.17
42321-1	С	18-14	.171	8	.025	Brass	.275	.527	.330	.17
42321-2	С	18-14	.171	8	.025	Brass/Tin	.275	.527	.330	.17
41473*	С	18-14	.171	8	.025	Brass/Tin	.275	.482	.295	.17
40602†	D	20-14	.145	6	.030	Brass	.281	.555	.420	.25
60438-1†	D	20-14	.145	6	.030	Brass/Tin	.281	.555	.420	.25
40603†	D	20-14	.171	8	.030	Brass	.281	.555	.420	.25
40814†	D	20-14	.171	8	.030	Brass/Tin	.281	.555	.420	.25
60144-1†	Е	20-14	.171	8	.030	Brass	.312	.549	.417	.25
60144-2†	E	20-14	.171	8	.030	Brass/Tin	.312	.549	.417	.25
41109†	E	18-14	.197	10	.020	Brass/Tin	.312	.562	.437	.27
40917	F	18-14	.145	6	.020	Brass	.315	.537	.389	.24
42403-1	F	18-14	.145	6	.020	Brass/Tin	.315	.537	.389	.24
40519	F●	18-14	.145	6	.030	Brass/Tin	.343	.629	.437	.27
60925-1	F●	18-14	.171	8	.030	Brass	.343	.629	.437	.27
40520	F●	18-14	.171	8	.030	Brass/Tin	.343	.629	.437	.27
60189-1	F●	18-14	.171	8	.030	Brass/Silver	.343	.629	.437	.27
40543	F	18-14	.171	8	.020	Brass	.315	.537	.389	.24
40701	F	18-14	.171	8	.020	Brass/Tin	.315	.537	.389	.24
34813	F	18-14	.197	10	.020	Brass	.315	.537	.389	.24
41318	F	18-14	.197	10	.020	Brass/Tin	.315	.537	.389	.24
40521	F●	18-14	.197	10	.030	Brass/Tin	.343	.629	.437	.27
350515-1	F●	16-12	.197	10	.040	Brass	.375	.680	.500	.28
40525	F•	12-10	.145	6	.040	Brass/Tin	.372	.669	.506	.28
40526	F●	12-10	.171	8	.040	Brass/Tin	.372	.669	.506	.28
40527	F•	12-10	.197	10	.040	Brass/Tin	.372	.669	.506	.28
			,,	-0	,,,,,	_,,u00/, .,,,	.5,2			.23
41023*	G	22-16	.145	6	.030	Brass	.297	.549	.350	.20
41003*	G	22-16	.145	6	.030	Brass/Tin	.297	.549	.350	.20
Facility and			,0		.000	21000,	,	.0 13	.550	.20
61550-1	H •	18-14	.119	4	.018	Brass	.295	.660	.415	.23
60821-1*	Н●	18-14	.145	6	.018	Brass	.295	.660	.415	.23
60822-1*	H•	18-14	.171	8	.018	Brass	.295	.660	.415	.23
60822-2*	н•	18-14	.171	8	.018	Brass/Tin	.295	.660	.415	.23

- † Applicator feed from side all others are end feed.
- Serrated Wire Barrel
- Terminals also available with flange on spade tongue formed by applicator during crimping operation. Add suffix letter (A) to part no. when ordering applicator tooling.



Wire Range: 18-14



SPADE TONGUE (cont'd)



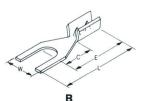
Wire Range: 12-10



Wire Range: 18-14



Wire Range: 26-18



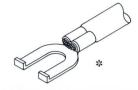
Wire Range: 26-22

NON-INS	ULATI	ON SUF	PORT	(Cont'c	1)					
CATALOG NUMBER	TYPE	WIRE	HOLE DIA.	STUD	STOCK THICK-	MATERIAL/ FINISH	- plan	NOM	INAL	
NUMBER		RANGE	DIA.	SIZE	NESS	rinian	W	L	E	С
42112-1*	J•	12-10	.145	6	.030	Brass	.312	.688	.450	.235
42113-1*	J•	12-10	.145	6	.030	Brass/Tin	.312	.688	.450	.235
42113-3*	J•	12-10	.145	6	.030	Brass/Silver	.312	.688	.450	.235
42112-2*	J•	12-10	.171	8	.030	Brass	.312	.688	.450	.235
42113-2*	J•	12-10	.171	8	.030	Brass/Tin	.312	.688	.450	.235
42113-4*	J•	12-10	.171	8	.030	Brass/Silver	.312	.688	.450	.235
42093-1*	J•	12-10	.197	10	.030	Brass	.420	.688	.450	.235
40891*	J•	12-10	.197	10	.030	Brass	.312	.688	.450	.235
42094-1*	J•	12-10	.197	10	.030	Brass/Tin	.420	.688	.480	.235
41495*	J•	12-10	.197	10	.030	Brass/Tin	.312	.688	.450	.235
42787-1*	Je	12-10	.223	12	.030	Brass	.420	.688	.480	.270
42093-2*	J•	12-10	.265	1/4	.030	Brass	.420	.688	.480	.265
42094-2*	J•	12-10	.265	1/4	.030	Brass/Tin	.420	.688	.480	.265
		healer l								
61328-1	K•	18-14	.171	8	.018	Brass/Tin	.295	.700	.525	.340

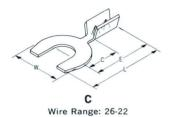
INSULATION PIERCING

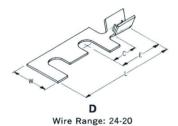
CATALOG	TYPE	WIRE	INSULATION	HOLE	STUD	STOCK THICK-	MATERIAL/		NOM	IINAL	
NUMBER	TIPE	RANGE	DIA. RANGE	DIA.	SIZE	NESS	FINISH	W	L	E	С
61498-1	Α	26-22	.035045	.133	-	.016	Brass	.250	.578	.422	.215
61498-2	Α	26-22	.035045	.133	-	.016	Brass/Tin	.250	.578	.422	.215
61385-1	Α	26-22	.035045	.145	6	.016	Brass	.250	.547	.422	.215
61385-2	Α	26-22	.035045	.145	6	.016	Brass/Tin	.250	.547	.422	.215
42389-1*	Α	26-22	.045050	.133	_	.020	Brass	.250	.578	.422	.215
40997	Α	26-22	.045050	.133	-	.020	Brass	.250	.578	.422	.215
41162	Α	26-22	.045050	.133	_	.020	Brass/Tin	.250	.578	.422	.215
60234-1	Α	26-22	.045050	.133	_	.016	Brass	.250	.578	.422	.215
60234-2	Α	26-22	.045050	.133	_	.016	Brass/Tin	.250	.578	.422	.215
60234-3	Α	26-22	.045050	.133		.016	Brass/Pre-Tin	.250	.578	.472	.215
61519-1	Α	26-22	.045050	.133	_	.016	Brass	.250	.578	.472	.265
61519-2	Α	26-22	.045050	.133		.016	Brass/Tin	.250	.578	.472	.265
61519-3	Α	26-22	.045050	.133	_	.016	Brass/Pre-Tin	.250	.578	.472	.265
42783-1	Α	26-22	.045050	.145	6	.020	Brass	.250	.578	.422	.215
42783-2	Α	26-22	.045050	.145	6	.020	Brass/Tin	.250	.578	.422	.215
41068	Α	26-22	.045060	.115		.020	Brass	.187	.522	.392	.187
41408	Á	26-22	.045060	.115	_	.020	Brass/Tin	.187	.522	.392	.187
41072	Α	26-22	.045060	.128		.020	Brass	.187	.522	.392	.187
42309-1	Α	26-22	.058062	.133	-	.020	Brass	.250	.500	.392	.187
41933	Α	26-22	.058062	.133	_	.020	Brass/Tin	.250	.500	.392	.187
60307-1	Α	24-20	.050070	.145	6	.016	Brass	.250	.578	.422	.215
60307-2	Α	24-20	.050070	.145	6	.016	Brass/Tin	.250	.578	.422	.215
42339-1	Α	20-18	.065080	.133	-	.020	Brass	.250	.542	.412	.206
42339-2	Α	20-18	.065080	.133	-	.020	Brass/Tin	.250	.542	.412	.206
60425-1	Α	20-18	.065080	.133		.016	Brass/Tin	.250	.542	.412	.206
		1	-X-114								
41544	В	26-22	.058062	.115		.020	Brass/Tin	.187	.500	.392	.187

- Applicator feed from side all others are end feed.
 Serrated Wire Barrel
 Terminals also available with flange on spade tongue formed by applicator during crimping operation. Add suffix letter (A) to part no. when ordering applicator tooling.



SPADE TONGUE (cont'd)







Wire Range: 20-18

~
F
Wire Range: 20-18

CATALOG	TYPE	WIRE	INSULATION		STUD	STOCK THICK-	MATERIAL/	1	NOM	INAL	
NUMBER	TIPE	RANGE	DIA. RANGE	DIA.	SIZE	NESS	FINISH	W	L	E	C
41066	С	26-22	.045060	.187	-	.020	Brass	.375	.585	.460	.26
41494	С	26-22	.045060	.187	_	.020	Brass/Tin	.375	.585	.460	.26
40674-0†	D	24-20	.050070	(2) .196		.016	Brass	.300	1.250	.500	.31
41067	E	20-18	.065080	.115	_	.020	Brass	.187	.518	.393	.18
41693	E	20-18	.065080	.115	_	.020	Brass/Tin	.187	.518	.393	.18
41321	Ε	20-18	.065080	.117	_	.020	Brass/Tin	.250	.578	.412	.20
41071	E	20-18	.065080	.128	_	.020	Brass	.187	.518	.393	.18
34809	E	20-18	.065080	.133	_	.020	Brass	.250	.578	.412	.20
40582	E	20-18	.065080	.133	_	.020	Brass/Tin	.250	.578	.412	.20
60242-1	E	20-18	.065080	.133	_	.020	Brass/Silver	.250	.578	.412	.20
42149-1	F	20-18	.065080	.135		.020	Brass	.250	.578	.468	.21
42149-2	F	20-18	.065080	.135		.020	Brass/Tin	.250	.578	.468	.21
41543	G	20-18	.065080	.135		.020	Brass	.250	.578	.468	.21
40685	G	20-18	.065080	.135	_	.020	Brass/Tin	.250	.578	.468	.21
42077	Н	20-16	.085105	.117	_	.020	Brass/Tin	.322	.665	.545	.28
42532-1*	J	26-22	.045050	.065		.020	Brass	.250	.578	.422	.21
42532-2*	J	26-22	.045050	.065		.020	Brass/Tin	.250	.578	.422	.21

- Serrated Wire Barrel
- Terminals also available with flange on spade tongue formed by applicator during crimping operation. Add suffix letter (A) to part no. when ordering applicator tooling.



Wire Range: 20-18



Wire Range: 20-16



Wire Range: 26-22





SPADE TONGUE (cont'd)



Wire Range: 26-22



Wire Range: 20-18

SPRING SPADE TONGUE



Wire Range: 18-14



Wire Range: 20-14

FLAG SPRING SPADE TONGUE



Wire Range: 18-12

INSULAT	ION P	IERCIN	G (Cont'd)								
CATALOG	TYPE	WIRE	INSULATION	HOLE	STUD	STOCK THICK-	MATERIAL/		NOM	INAL	
NUMBER	ITPE	RANGE	DIA. RANGE	DIA.	SIZE	NESS	FINISH	W	L	E	С
60915-1	K	26-22	.045050	.133	_	.016	Brass/Tin	.250	.578	.488	.281
						- 1					
60317-1	L	20-18	.065080	.187	_	.016	Brass	.375	.590	.465	.262
41009	L	20-18	.065080	.187	_	.020	Brass	.375	.590	.465	.262
41493	L	20-18	.065080	.187	_	.020	Brass/Tin	.375	.590	.465	.262
41160	L	20-18	.065080	.204	_	.020	Brass/Tin	.375	.590	.465	.262

INSULATION SUPPORT

CATALOG	TV05	WIRE	INSULATION	HOLE	STUD	STOCK	MATERIAL)		NOM	INAL	
NUMBER	TYPE	RANGE	DIA. RANGE	DIA.	SIZE	THICK- NESS	FINISH	W	L	E	С
60476-1	Α	18-14	.100140	.146	_	.030	Brass	.307	.752	.612	.312
60187-1	Α	18-14	.100140	.146	_	.030	Brass	.343	.752	.612	.312
60187-2	Α	18-14	.100140	.146	_	.030	Brass/Tin	.343	.752	.612	.312
60476-2	Α	18-14	.100140	.146	_	.030	Brass/Tin	.307	.752	.612	.312
42168-1	Α	18-14	.100140	.171	8	.030	Brass	.343	.752	.612	.312
60474-1	Α	18-14	.100140	.171	8	.030	Brass	.307	.752	.612	.312
42168-2	Α	18-14	.100140	.171	8	.030	Brass/Tin	.343	.752	.612	.312
60474-2	Α	18-14	.100140	.171	8	.030	Brass/Tin	.307	.752	.612	.312
42169-1	Α	18-14	.100140	.197	10	.030	Brass	.343	.752	.612	.312
42169-2	Α	18-14	.100140	.197	10	.030	Brass/Tin	.343	.752	.612	.312
60347-1	Α	18-14	.100140	.197	10	.030	Brass/Tin	.343	.752	.612	.312

NON-INSULATION SUPPORT

CATALOG	TYPE	WIRE	HOLE	STUD	STOCK	MATERIAL/		NOM	INAL	
NUMBER	IIIE	RANGE	DIA.	SIZE	THICK- NESS	FINISH	W	L	E	С
485073-1	В	20-16	.138	_	.020	Brass/Tin	.260	.472	.350	.194
350568-1	В	18-14	.171	8	.020	Brass/Tin	.315	.554	.394	.249

INSULATION SUPPORT

CATALOG				INSULATION	HOLE	STUD	STOCK	MATERIAL/		NON	IINAL	
NUMBER	ITPE	RANGE	DIA. RANGE		SIZE	THICK- NESS	FINISH '	W	L	E	С	
42851-1†	A •	18-12	.110210	.147	_	.018	Brass	.376	.720	.535	.263	
42851-2†	A •	18-12	.110210	.147	_	.018	Brass/Tin	.376	.720	.535	.263	
61902-1†	A •	18-12	.110210	.197	_	.018	Brass	.315	.720	.535	.263	
60784-1†	В•	18-12	.110210	.196	_	.018	Brass	.307	.832	.682	.285	

- † Applicator feed from side all others are end feed.
- Serrated Wire Barrel



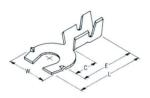
Wire Range: 18-12

FLAG SPADE TONGUE



Wire Range: 18-10

SPADE-LOK TONGUE



Wire Range: 18-14



B Wire Range: 18-14



Wire Range: 20-16



D Wire Range: 26-22

INSULAT	ION S	UPPOR	T								
CATALOG	TYPE	WIRE	INSULATION	HOLE	STUD	STOCK THICK-	MATERIAL/		NOM	IINAL	
NUMBER	IIIE	RANGE	DIA. RANGE	DIA.	SIZE	NESS	FINISH	W	L	E	C
41887†	A •	18-12	.110210	.146	_	.018	Brass	.376	.720	.535	.263
42226-1†	A •	18-12	.110210	.146	_	.018	Brass/Tin	.376	.720	.535	.263
60976-1†	A •	18-12	.110210	.171	8	.018	Brass	.315	.720	.538	.263
41888†	A •	18-12	.110210	.172	_	.018	Brass	.376	.720	.535	.263
42187-1†	A •	18-12	.110210	.172	_	.018	Brass/Tin	.376	.720	.535	.263
41889†	A •	18-12	.110210	.203	_	.018	Brass	.376	.720	.535	.263
42188-1†	A •	18-12	.110210	.203		.018	Brass/Tin	.376	.720	.535	.263
42867-1†	A •	12-10	.110210	.203	_	.018	Brass	.376	.720	.535	.263
42867-2†	A •	12-10	.110210	.203	_	.018	Brass/Tin	.376	.720	.535	.263

INSULAT	TION S	SUPPO	RT								
CATALOG	TVDF	WIRE	INSULATION	HOLE	STUD	STOCK	MATERIAL/		NON	IINAL	
NUMBER	TYPE	RANGE	DIA. RANGE	DIA.	SIZE	THICK- NESS	FINISH '	W	L	E	С
40802	Α	18-14	.130180	.143	-	.025	Brass	.312	.645	.520	.209
40760	Α	18-14	.130180	.143	_	.025	Brass/Tin	.312	.645	.520	.209
40803	Α	18-14	.130180	169	_	.025	Brass	.312	.645	.520	.209
40761	Α	18-14	.130180	.169	_	.025	Brass/Tin	.312	.645	.520	.209
41886	Α	18-14	.130180	.169	_	.025	Brass/Silver	.312	.645	.520	.209
60600-1	Α	18-14	.130180	.169	_	.025	Steel/Pre-Nickel	.312	.645	.520	.209
40784	Α	18-14	.130180	.195	_	.025	Brass	.312	.645	.520	.209
60355-1	Α	18-14	.130180	.195	_	.025	Brass/Tin	.312	.645	.520	.209
41209	Α	18-14	.130180	.195	_	.025	Steel/Pre-Nickel	.312	.645	.520	.209

NON-INS	ULATI	ON SUP	PORT					ihe li	a ku siji	
CATALOG	TYPE	WIRE	HOLE	STUD	STOCK THICK-	MATERIAL/		NOM	IINAL	
NUMBER		RANGE	DIA.	SIZE	NESS	FINISH	W	L	E	C
40584	В	18-14	.143	-	.025	Brass	.312	.490	.365	.209
40678	В	18-14	.143	_	.025	Brass/Tin	.312	.490	.365	.209
40585	В	18-14	.169	_	.025	Brass	.312	.490	.365	.209
40679	В	18-14	.169		.025	Brass/Tin	.312	.490	.365	.209
40586	В	18-14	.195		.025	Brass	.312	.490	.365	.209
40680	В	18-14	.195	_	.025	Brass/Tin	.312	.490	.365	.209
41338	В	18-14	.169	_	.020	Steel/Tin	.312	.490	.365	.209

CATALOG	TYPE	WIRE	INSULATION	HOLE	STUD	STOCK	MATERIAL/		NOM	INAL	
NUMBER	IIFE	RANGE	DIA. RANGE	DIA.	SIZE	THICK- NESS	FINISH	W	L	E	C
40954	С	20-16	.085105	.117	_	.020	Brass	.322	.665	.545	.281
40756	С	20-16	.085105	.117	_	.020	Steel/Tin	.322	.665	.545	.281
40726	С	20-16	.085105	.143		.020	Brass	.322	.665	.545	.281
40764	С	20-16	.085105	.143		.020	Brass/Tin	.322	.665	.545	.281
40757	С	20-16	.085105	.143	_	.020	Steel/Tin	.322	.665	.545	.281
40727	С	20-16	.085105	.169	_	.020	Brass	.322	.665	.545	.281
40765	С	20-16	.085105	.169	-	.020	Brass/Tin	.322	.665	.545	.281
40758	С	20-16	.085105	.169	-	.020	Steel/Tin	.322	.665	.545	.281
40728	С	20-16	.085105	.195	_	.020	Brass	.322	.665	.545	.281
40766	С	20-16	.085105	.195	_	.020	Brass/Tin	.322	.665	.545	.281
40759	С	20-16	.085105	.195	_	.020	Steel/Tin	.322	.665	.545	.281
350457-1	D	26-22	.045050	.133		.016	Brass/Pre-Tin	.250	.585	.472	.265

[†] Applicator feed from side — all others are end feed.

Serrated Wire Barrel

HOOK TONGUE



Wire Range: 20-16



Wire Range: 18-14

CROWN CRIMP





Wire Range: 20-14

INSULAT	ION S	UPPOR	т								
CATALOG NUMBER	TYPE	WIRE RANGE	INSULATION DIA. RANGE	HOLE DIA.	STUD SIZE	STOCK THICK- NESS	MATERIAL/ FINISH	w	NOM	IINAL E	С
60072-1	A •	20-16	.100140	.197	10	.030	Brass	.337	.771	.600	.305
60072-2	A •	20-16	.100140	.197	10	.030	Brass/Tin	.337	.771	.600	.305

NON-INS	SULAT	ION SU	PPORT				-11. 74			
CATALOG	TVDE	WIRE	HOLE	STUD	STOCK THICK-	MATERIAL/		NOM	INAL	
NUMBER	TYPE	RANGE	DIA.	SIZE	NESS	FINISH	W	L	E	С
41685	В●	18-14	.171	8	.025	Brass/Tin	.300	.535	.365	.200
40958	В	18-14	.145	6	.020	Brass	.300	.535	.385	.230
40916	В	18-14	.145	6	.020	Brass/Tin	.300	.535	.385	.230
42420-1	В	18-14	.145	6	.020	Steel/Nickel	.300	.535	.385	.230
41063	В	18-14	.171	8	.020	Brass	.290	.535	.385	.230
41460	В	18-14	.171	8	.020	Brass/Tin	.290	.535	.385	.230
40962	В	18-14	.171	8	.020	Steel/Nickel	.290	.535	.385	.230
41331	В	18-14	.197	10	.020	Brass	.280	.535	.369	.214
41461	В	18-14	.197	10	.020	Brass/Tin	.280	.535	.369	.214

CATALOG	WIRE	HOLE	STUD	STOCK THICK-	MATERIAL/ FINISH	NOM	INAL
NUMBER	RANGE	DIA.	SIZE	NESS	FINISH	W	L
60542-2A*	20-18	.145	6	.012	Brass	.320	.320
60542-1A*	20-18	.145	6	.012	Brass/Tin	.320	.320
60542-1B*	20-18	.155	6	.012	Brass/Tin	.320	.320
40631-B*	18-14	.135	6	.012	Brass/Stearic Wax	.348	.375
40631-C*	18-14	.135	6	.012	Brass/Stearic Wax	.323	.375
40631-A*	18-14	.150	6	.012	Brass/Stearic Wax	.348	.375
60238-1S**	18-14	.155	6	.012	Brass	.348	.375
60239-1S**	18-14	.155	6	.012	Brass/Tin	.348	.375
40630	18-14	.175	6	.012	Brass/Stearic Wax	.348	.375
40896	18-14	.175	8	.012	Steel/Nickel/Stearic Wax	.348	.375
60238-2 S **	18-14	.180	8	.012	Brass	.348	.375
60239-2 S **	18-14	.180	8	.012	Brass/Tin	.348	.375
60240-2S**	18-14	.180	8	.012	Steel/Nickel	.348	.375
40629-A*	18-14	.182	10	.012	Brass/Stearic Wax	.385	.375
60640-1A*	18-14	.182	10	.012	Brass/Stearic Wax	.385	.375
40629-B*	18-14	.194	10	.012	Brass/Stearic Wax	.385	.375
42517-1	18-14	.194	10	.012	Brass/Tin/Stearic Wax	.385	.375
60640-1B*	18-14	.194	10	.012	Brass/Stearic Wax	.385	.375
60238-35**	18-14	.199	10	.012	Brass	.385	.375
60239-3 S **	18-14	.199	10	.012	Brass/Tin	.385	.375
60240-3S**	18-14	.199	10	.012	Steel/Nickel	.385	.375
40629-C*	18-14	.209	10	.012	Brass/Stearic Wax	.385	.375
60640-1C*	18-14	.209	10	.012	Brass/Stearic Wax	.385	.375
62376-1	18-14	.209	10	.012	Brass (.016 Stock)	.385	.375

- NOTE: Terminals 60640-1A, -1B and -1C are identical to their counterparts 40629-A, -B and -C, respectively, except for a heavier stearic wax coating.


 * Suffix letters A, B and C designate the specific stud hole diameter (D dimension) to be formed in the applicator during the crimping operation and are to be used only when ordering the applicator tooling.
- ** Suffix letter S is to be used only when ordering applicator tooling that bends the tab 90 to the .135" dimension. Applicators ordered without the letter S will automatically cut off the tab during the crimping operation.



Terminals and Splices for Automatic Machine Application

PINS, PLUGS, POSTS & RECEPTACLES

applied with automatic machines



[©] Copyright 1964, 1967, 1970 and 1972 by AMP Incorporated, Harrisburg, Pa. All International Rights Reserved. AMP U.S.A. and Foreign. AMP products covered by U.S. and foreign patents and/or patents pending.

Pins, Plugs, Posts & Receptacles

Explanatory Note

The tremendous diversity of solderless pins, plugs and their appropriate receptacles seems to be limited only by the ingenuity of engineers and the countless new requirements that appear regularly.

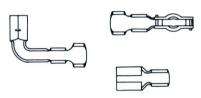
The comprehensive line of solderless pins, plugs and receptacles offered by AMP Incorporated is probably the largest on the market. Certainly, AMP has had a depth of experience with these products and their development that is unrivalled in the world. Each year, AMP develops more and more of these special products to meet the growing demands of electrical/electronic applications.

Bear in mind that AMP Incorporated manufactures many different products for modern circuitry requirements. If your needs include such other items as patchcord programming systems, basic terminal items, taper pins, or any other circuit connection/termination products, we will be happy to forward appropriate literature to you.

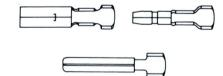
Before You Order

To help you choose the item best suited to your requirements, the following information about each of the AMP* Pins, Plugs, Posts and Receptacles is included in the tabular data: wire size range, insulation diameter accommodation, thickness of the metal used, type of metal and finish plus standard dimensions.

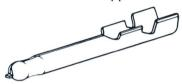
When you order any of these AMP products, please forward with your initial order, 50 feet of each type of wire you plan to use. If a wire sample is not available, a full description of your wire, including number of strands and individual strand size, should be sent with your order.




The catalog pages that follow contain the complete listing of AMP Pins, Plugs, Posts and their Receptacles. The engineer will find that one or more of these products will fit his general requirements. However, for unusual problems in design and electrical performance, AMP is ready to work closely with customers for developing the precise shape needed.



NOTE: Specifications subject to change. Consult AMP INCORPORATED for latest specifications prior to final design. ALL DIMENSIONS ARE IN INCHES. Standard "F" Crimp With Insulation Support







AMP Pins, Plugs, Posts and Receptacles are made in strip form, wound on reels. They all feature an open barrel construction. In the standard "F" Crimp design, the open barrel consists of two wings that are wrapped around the conductor strands and butted together in a tight seam. The crimping action of the AMP tool dies is a precise mechanical operation that creates the exact crimp with each cycle of the machine. You can be sure, therefore, of the unvarying uniformity of all units.

The insulation support feature was developed by AMP for applications where vibration tends to be excessive. This design offers the same fine quality characteristics found in the standard line plus firm, fully circumferential support to the wire insulation.

The additional insulation support consists of two extra wings on the standard "F" Crimp barrel which are wrapped around the wire insulation. This prevents harmful flexing of the wire at the termination point and deters fraying of the wire insulation. Because it increases the already significant tensile strength of the regular crimp, the vibration resistance is great enough for severe vibration problems.

Insulation Piercing Crimp








The insulation piercing line enjoys a durable popularity with electrical circuitry manufacturers because of the simplicity of attachment. The barrel contains two perpendicular lances that drive through the wire insulation to make contact with the conductor within. Consequently, one step in circuitry termination; wire stripping, is eliminated.

Tensile characteristics vary, depending on the type of wire insulation. Because the barrel wraps around the insulation, it deters insulation fraying. The insulation piercing line is a low cost, high speed attachment suitable for many requirements.

In general, insulation piercing items can be used where high currents, intense vibration and mechanical loads are not critical factors on both stranded and tinsel wire.

AMPLIVAR* Receptacle





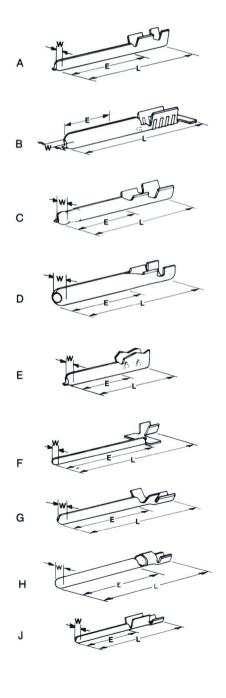


The receptacle member of AMP's tab type terminal is supplied in continuous strip form for use with varnished or other coated wires. Specially designed teeth on the receptacle barrel penetrate the wire coating as the receptacle is crimped, thereby eliminating the need for pre-stripping operations.

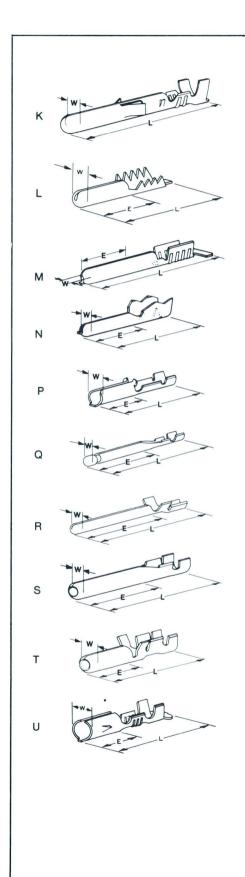
MATERIALS AND FINISH CODE

Ag.Brass—Silver Plated Brass
Ag.Phos.Bronze—Silver Plated Phosphor Bronze
Au.Phos.Bronze—Gold Plated Phosphor Bronze
Au.Be.Copper—Gold Plated Beryllium Copper
Au.Brass—Gold Plated Brass
Be.Copper—Beryllium Copper
Ni.Brass—Nickel Plated Brass
Ni.Steel—Nickel Plated Steel
Phos.Bronze—Phosphor Bronze
S.Steel—Stainless Steel
Tre Ni.Steel—Pre Nickel Plated Steel
T.Be.Copper—Tin Plated Beryllium Copper

Pre T.Be.Copper—Pre Tin Plated Beryllium Copper T.Brass—Tin Plated Brass
Pre T.Brass—Pre Tin Plated Brass
T.Copper—Tin Plated Copper
T.L.Brass—Tin Lead Plated Brass
T.Ni.Brass—Tin Lead Plated Brass
T.Ni.Brass—Tin over Nickel Plated Brass
T.Phos.Bronze—Tin Plated Phosphor Bronze
Pre T.Phos.Brz.—Pre Tin Plated Phosphor Bronze
Ni.Phos.Bronze—Nickel Plated Phosphor Bronze
T.Ni.Phos.Bronze—Tin over Nickel Plated
Phosphor Bronze
Lu.Bronze—Lutetium Bronze

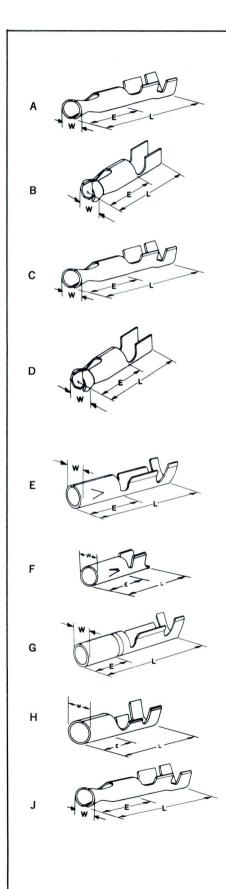


Type	Wire Size	Ins. Dia.	Material	Stock Thick-		Nominal		Part	Remarks
турс	Range	Range	material	ness	E	L	W	Number	nomarka
069	Diamet	or Din							
Α	22-18	.070090	Brass	.018	.515	.820	.068	60928-1	
	ZZ IO	.070.000	Didoo	.010	.010	.020	.000	000201	
.080	Diamet	er Pin							
Α	30-26	.042073	T. Brass	.010	1.000	1.280	.080	350053-1	
Α	24-20	.042073	T. Brass	.010	.720	1.000	.080	62358-1	
100				120		7			
	Diamet	er Pin							
В	26-22		T. Brass	.016	.685	.860	.083	62328-2	Can be molded
000	Di	Dia							
.086 C	Diamete 22-20	.070090	Brass	.018	.510	.855	.086	42073-0	
C	22-20		T. Brass				.086	42073-0	
C	22-20	.070090	Ag. Brass	.018	.510	.855	.086	42073-1	
C	22-20	.070090	Ay. Diass	.010	.510	.655	.000	42073-2	
.093	Diamet	er Pin							
D	26-22	.045065	T. Brass	.016	.345	.640	.093	42823-2	60044 can be
D	26-22	.045065	T. Brass	.016	.360	.745	.093	60044-2	molded.
E	22-20	.068075	T. Brass	.020	.350	.595	.093	41212	Insulation
Е	22-20	.068075	S. Steel	.020	.350	.595	.093	41810-2	piercing can
E	22-20	.056066	Brass	.020	.350	.595	.093	42074-0	be molded for multiple pin
Е	22-20	.056066	T. Brass	.020	.350	.595	.093	42074-1	plug.
F	Spec.	.085100	Brass	.016	1.325	1.670	.093	42103-1	Blanket pin. Insulation crimp. Special wire.
G	Spec.		Brass	.016	.740	1.060	.093	42104-1	Blanket pin. Special wire and crimp.
Н	24-20		T. Brass	.012	.740	1.050	.093	62059-1	Negativa at Advi
J	Spec.		Brass	.016	.745	1.195	.093	42106-1	Blanket pin. Special wire and crimp. One or two wires.

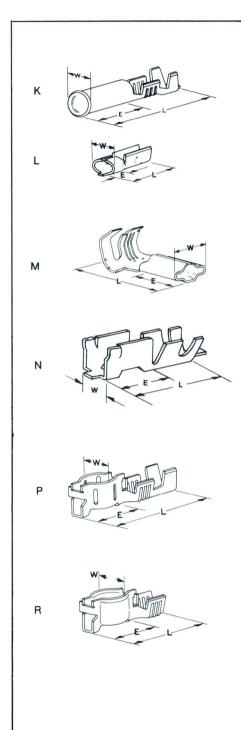


Wire	Ins. Dia.	Material	Stock Thick-	- 1	Nominal		Part	Remarks
Range	Range	material	ness	E	L	W	Number	nemarks
Diame	ter Pin—(Co	ont'd)						
26-18	.130 max.	T. Brass	.010	.755	1.015	.093	61105-1	Special wire and crimp. One or two wires.
18 max.	075100	T. Brass	.018	_	-	_	60420-1	Insulation crimp. Only wire soldered in pin.
-	.020040	T. Brass	.010	.305	.610	.093	350043-1	Insulating piercing. Can be molded.
Diame	ter Pin							
20-16	.056099	Brass	.020	.750	1.060	.109	62116-1	
18-14		Brass	.016	.500	.925	.109	61013-1	Conhamila
18-14		Brass	.020	.350	.595	.109	61837-1	Can be molded
22-20	.068075	Brass	.020	.350	.595	.109	60988-1	Insulation piercing. Can be molded.
Flat	Flat	Brass	.020	.350	.595	.109	61674-1	Ins. piercing.
Diame	ter Pin							
24-20	.060103	Brass	.016	.450	.705	.125	62074-1	
22-20	.075100	T. Brass	.010	.330	.690	.125	40907	
22-20	.075100	T. Brass	.010	.330	.690	.125	41367	41367 same as 40907 except ears flat.
24-20	.060103	Brass	.016	.450	.705	.125	62344-1	
22-20	.075090	Brass	.016	.800	1.393	.125	60115-1	Can be molded
22-20	.075090	Ag. Brass	.016	.800	1.393	.125	60115-2	Can be morded.
Diame	ter Pin							
Spec.	-	Brass	.016	.740	1.060	.126	42105-1	Blanket pin. Special wire and crimp.
Diame	ter Pin							
18-16	.110 max.	Brass	.020	.600	.955	.154	42265-1	
Diame	ter Pin							
20-16	.090120	Brass	.020	.365	.780	.156	42538-1	
	.090120		016	420	785	215	61817-1	
20-16	.090	(Spec	(Special)	(Special)	(Special)	(Special)	(Special)	(Special)

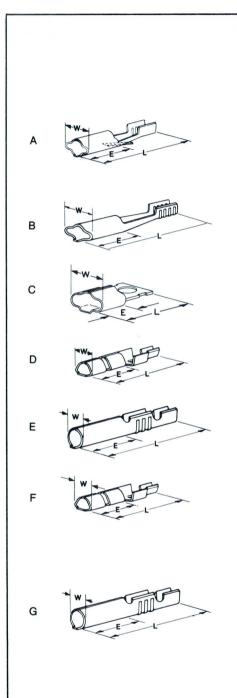
Receptacles



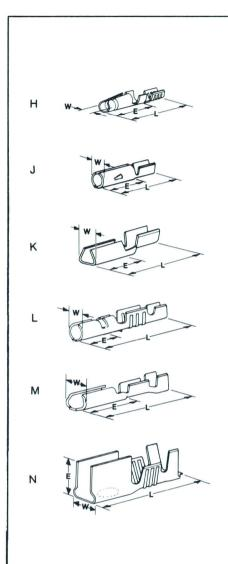
Twee	Wire Size	Ins. Dia.	Material	Stock Thick-	HEE	Nomi	inal	Part	Remarks
Туре	Range	Range	material	ness	E	L	W	Number	Kemarks
Dag	antaal		Diameter Din						
A	24-20	.048071	Diameter Pin T.Brass	.012	.220	.450	.095 max.	60373-1	
A	24-20	.048071	T.Phos.Bronze	.012	.220	.450	.095 max.	60373-1	
^	24-20	.046071	1.Filos.biolize	.012	.220	.450	.095 Illax.	00373-2	
Rec	eptacl	e for .039	Diameter Pin						
В	24-20	_	Phos.Bronze	.012	.220	.360	.090 max.	60005-1	
В	24-20		T.Phos.Bronze	.012	.220	.360	.090 max.	60005-2	
Por	antacl	o for 040	Diameter Pin						
C	24-20	.048071	Phos.Bronze	.012	220	450	.095 max.	42428-1	
C	24-20	.048071	T.Phos.Bronze	.012		_	.095 max.	42428-2	
C	24-20	.048071	Ag.Phos.Bronze	.012	.220	.450	.095 max.	42428-3	
C	24-20	.048071	Au.Phos.Bronze	.012	.220	.450	.095 max.	42428-4	
C	24-20	.048071	T.Be.Cu.	.012	.220	.450	.095 max.	42428-9	
С	24-20	.048071	T.Be.Cu.	.012			.095 max.		Reverse reel of 42428-9
- C	24-20	.048071	Brass	.012	.220	.450	.095 max.	60088-1	01 42420-9
C	24-20	.048071	T.Brass	.012	.220	0.000	.095 max.	60088-2	
D	24-20	_	T.Phos.Bronze	.012	.220	.360	.090 max.	42869-2	
D	24-20		Au.Phos.Bronze	.012	.220		.090 max.	42869-4	
D	24-20		T.Phos.Bronze	.012	.220		.090 max.	62160-1	Flat transitio
D	24-20		Au.Phos.Bronze	.012	.220	.360	.090 max.	62160-2	for bending.
Rec	eptacl 28-26	e for .048 —	Diameter Pin T.Phos.Bronze	.012	.220	.370	.090 max.	350064-1	
Rec	eptacl	e for .050	Diameter Pin						
С	24-20	.048071	Ag.Phos.Bronze	.012	.220	.450	.095 max.	60348-1	
С	24-20	.048071	T.Phos.Bronze	.012	.220	.450	.095 max.	60348-2	
С	24-20	.048071	T.Be.Cu.	.012	.220	.450	.095 max.	60348-5	
Е	32-30	.060 max.	Pre T.Brass	.008	.150	.330	.070 max.	61582-1	
_	32-26	_	Pre T.Brass	.008	.150	.280	.070 max.	350001-1	
F	32-20				150	.280	.070 max.	62389-1	
	32-26		T.Be.Cu.	.008	.150	.200	.oro max.	DAY TO BE OF THE PARTY OF THE P	
F		 .060 max.	T.Be.Cu. Pre T.Brass	.008	.100	.370	.070 max.	61439-1	
F	32-26			100000000000000000000000000000000000000					
F G	32-26 32-30		Pre T.Brass	.008	.100	.370	.070 max.	61439-1	
F G H	32-26 32-30 32-26	.060 max.	Pre T.Brass Pre T.Brass	.008	.100 .150	.370	.070 max.	61439-1 61547-1	
F F G H H	32-26 32-30 32-26 32-26 32-26	.060 max. .060 max. .060 max.	Pre T.Brass Pre T.Brass Pre T.Phos.Brz.	.008 .008	.100 .150 .150	.370 .330 .330	.070 max. .070 max. .070 max.	61439-1 61547-1 61547-2	
F F G H H	32-26 32-30 32-26 32-26 32-26	.060 max. .060 max. .060 max.	Pre T.Brass Pre T.Brass Pre T.Phos.Brz. T.Be.Cu.	.008 .008	.100 .150 .150 .150	.370 .330 .330 .330	.070 max. .070 max. .070 max.	61439-1 61547-1 61547-2	
F F G H H	32-26 32-30 32-26 32-26 32-26	.060 max. .060 max. .060 max.	Pre T.Brass Pre T.Brass Pre T.Phos.Brz. T.Be.Cu. Diameter Pin	.008 .008 — .008	.100 .150 .150 .150	.370 .330 .330 .330	.070 max. .070 max. .070 max. .070 max.	61439-1 61547-1 61547-2 62390-1	
F G H H H	32-26 32-30 32-26 32-26 32-26 24-20	.060 max. .060 max. .060 max. e for .055 .048071	Pre T.Brass Pre T.Brass Pre T.Phos.Brz. T.Be.Cu. Diameter Pin Phos.Bronze	.008 .008 — .008	.100 .150 .150 .150	.370 .330 .330 .330 .450	.070 max. .070 max. .070 max. .070 max.	61439-1 61547-1 61547-2 62390-1 42429-1	
F G H H J	32-26 32-30 32-26 32-26 32-26 24-20 24-20	.060 max. .060 max. .060 max. .060 max. e for .055 .048071	Pre T.Brass Pre T.Brass Pre T.Phos.Brz. T.Be.Cu. Diameter Pin Phos.Bronze T.Phos.Bronze	.008 .008 — .008	.100 .150 .150 .150	.370 .330 .330 .330 .450	.070 max. .070 max. .070 max. .070 max. .095 max.	61439-1 61547-1 61547-2 62390-1 42429-1 42429-2	



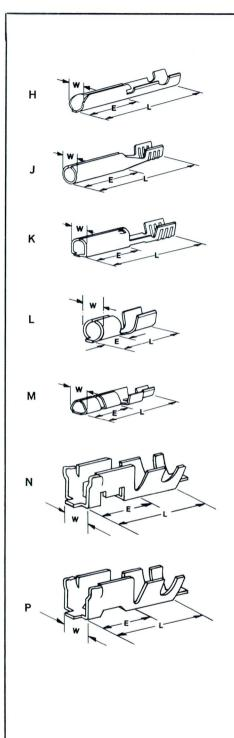
	Wine	lee		Ctook							
Туре	Wire Size Range	Ins. Dia. Range	Material	Stock Thick- ness	E	Nominal L	W	Part Number	Remarks		
Rec	eptacl	e for .062	Diameter Pin						A 045		
K	24-20	.070 max.	T.Brass	.010	.190	.430	.100	61622-1	Accepts .045 square post.		
Rec	Receptacle for .086 Diameter Pin										
L	22-20	.050060	Brass	.016	.075	.295	.120	41147			
L	22-20	.050060	T.Brass	.016	.075	.295	.120	41375	Insulation		
L	22-20	.050060	Be.Copper	.016	.075	.295	.120	41512	piercing.		
M	20-14	.120170	Diameter Pin Phos.Bronze	.018	.250	.550	.235	42745-1			
M	20-14	.120170	T.Phos.Bronze	.018	.250	.550	.235	42745-1			
М	20-14	.120170	Be.Copper	.018	.250	.550	.235	42745-3			
М	20-14	.120170	T.Be.Copper	.018	.250	.550	.235	42745-4			
M	20-14	.120170	Ni.Phos.Bronze	.018	.250	.550	.235	42745-5			
М	20-14	.120170	Au.Be.Copper	.018	.250	.550	.235	42745-6			
М	20-14	.120170	T.Phos.Bronze	.018	.250	.550	.235	60376-1			
М	20-14	.120170	Be.Copper	.018	.250	.550	.235	60376-2	Without locking dimple.		
М	20-14	.120170	T.Be.Copper	.018	.250	.550	.235	60376-3	dillipio.		
									.090 cluster pin receptacle		
N	18-16	.059103	Be.Copper	.016	.313	.670	.115	62131-1	used in molded		
N	18-16	.059103	T.Be.Copper	.016	.313	.670	.115	62131-2	housing on hermetic seal		
N	18-16	.059103	T.Phos.Bronze	.016	.313	.670	.115	62131-3	type applica- tions.		
Р	18-16	.135160	Phos.Bronze	.016	.310	.680	.145	42670-1	.090 cluster pin		
Р	18-16	.135160	T.Phos.Bronze	.016	.310	.680	.145	42670-2	receptacle used in molded		
Р	18-16	.135160	Ag.Phos.Bronze	.016	.310	.680	.145	42670-3	housing on		
Р	18-16	.135160	T.Phos.Bronze	.018	.310	.680	.145	60343-1	hermetic seal type applica-		
Р	18-16	.135160	Ag.Phos.Bronze	.018	.310	.680	.145	60343-2	tions.		
R	18-16		Brass	.016	.310	.680	.145	505002-1	Side slots removed for		
R	18-16	_	T.Brass	.016	.310	.680	.145	505002-2	molding.		
R	12-14		Brass	.016	.310	.680	.145	505003-1	No insulation		
R	12-14	_	T.Brass	.016	.310	.680	.145	505003-2	barrel.		



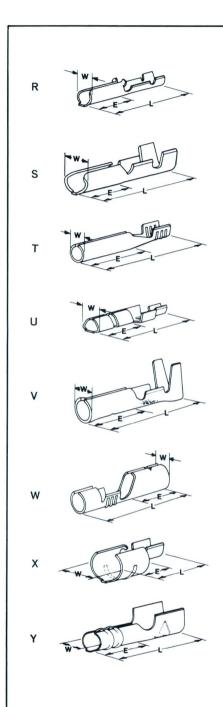
Type	Wire Size	Ins. Dia.	Material	Stock Thick-		Nominal		Part	Remarks	
Type	Range	Range	material	ness	E L		W	Number	nemarks	
Ked	The same of the sa	e tor .090	Diameter Pin—(C							
Α	20-16	<u> </u>	T.Beryllium Cop.	.018	.255	.660	.235	60861-2	Corrugated	
Α	20-16	_	Au.Be.Copper	.018	.255	.660	.235	60861-3	serrations	
Α	20-16		Phos.Bronze	.018	.255	.660	.235	60177-1		
Α	21-16	-	T.Phos.Bronze	.018	.255	.660	.235	60177-2	AMPLIVAR	
Α	21-16		Beryllium Cop.	.018	.255	.660	.235	60177-3	product with	
Α	21-16		T.Beryllium Cop.	.018	.255	.660	.235	60177-4	serrations for magnet wire.	
Α	27-20		Phos.Bronze	.018	.255	.660	.235	60246-1		
Α	27-20		T.Phos.Bronze	.018	.255	.660	.235	60246-2		
В	20-16		T.Phos.Bronze	.018	.255	.660	.235	60733-1	Corrugated serrations	
В	24-20		Au.Brass	.018	.255	.660	.235	60760-1	60733 can be bent 90°.	
С			T.Phos.Bronze	.018	.255	.520	.235	60734	.133 dia. hole.	
Red	Receptacle for .093 Diameter Pin									
D	24-22		Phos.Bronze	.012	.310	.655	.160	42131-1		
D	24-22		T.Brass	.012	.310	.655	.160	42131-3		
E	24-20	.090130	Brass	.010	.250	.560	.115	60469-1		
E	24-20	.090130	T.Brass	.010	.250	.560	.115	60469-2		
F	24-22	-	Brass	.012	.310	.655	.160	41761		
F	24-18		Ag.Brass	.012	.310	.665	.160	60079-2		
F	24-18		Phos.Bronze	.012	.310	.665	.160	60079-3		
F	24-18		Ag.Phos.Bronze	.012	.250	.560	.115	60079-4		
F	34-30	_	S.Steel	.012	.310	.665	.160	61641-1		
G	24-18	.045085	Brass	.012	.250	.560	.115	42827-1		
G	24-18	.045085	T.Brass	.012	.250	.560	.115	42827-2		
G	22-18	.090130	T.Brass	.012	.250	.560	.115	41854		
G	22-18	.090130	Brass	.012	.250	.560	.115	41870		
G	22-18	.090130	Ag.Brass	.012	.250	.560	.115	60031-1		
G	22-18	.090130	Brass	.010	.250	.560	.115	60431-1		
	20-16	.090130	T.Brass	.012	.250	.560	.115	61673-1	Outside swag	



Type	Wire Size	Ins. Dia.	Material	Stock Thick-		Nominal		Part	Remarks	
урс	Range	Range	material	ness	E	L	W	Number	nomarks	
Rec	entacl	e for .093	Diameter Pin—(0	Cont'd)						
Н	22-18		T.Brass	.010	.345	.530	.115	40730	TOVANSIA SE	
Н	22-18	_	Brass	.010	.345	.530	.115	60402-1		
н	22-18	_	Brass	.010	.345	.530	.115	60440-1		
Н	20-18		Brass	.012	.200	.365	.153	42322-1		
J	22-18		T.Brass	.012	.218	.375	.153	42467-2	Across detent	
J	22-18	_	Brass	.012	.218	.375	.115	60644-1	No detents.	
J	22-18		Brass	.012	.218	.375	.115	350069-1	Chamfer lead-	
K	20-18		T.Brass	.010	.225	.470	.130	41270		
L	18-16	.090120	Brass	.014	.150	.560	.115	42101-1		
L	18-16	.090120	T.Brass	.014	.150	.560	.115	42101-2	Has locking	
L	18-16	.090120	T.Phos.Bronze	.014	.150	.560	.115	42101-3	feature for pin	
L	24-18	.045085	T.Brass	.012	.148	.566	.111	61022-1	with indent.	
L	24-18	.045085	T.Phos.Bronze	.012	.148	.566	.111	61022-2		
М	20-16	.090130	T.Brass	.012	.277	.625	.128	60899-1		
Rec	eptacl	e for .080-	.095 Diameter Pi	n						
N	22-18	.100 max.	Brass	.012	.150	.480	.130	60884-1	Right angle pin entry.	
N	22-18	.100 max.	Brass	.012	.150	.480	.130	61800-1		
Rec	eptacl	e for .096	Diameter Pin							
J	22-18		Brass	.010	.218	.375	.115	62360-1	No detents.	



	Wire	ins.		Stock		Nominal		Part	
Туре	Size Range	Dia. Range	Material	Thick- ness	E	L	w	Number	Remarks
Doo	ontool	- for 100	Diameter Din						
		The second secon	Diameter Pin	040	040	000	450	10700.1	
<u>H</u>	22-20	.075100	T.Brass	.010	.310	.690	.150	42729-1	
H	22-20	.075100	Pre T.Brass	.010	.310	.690	.150	61501-1	w/o ears
<u>H</u>	24-20	.075100	T.Brass	.012	.360	.690	.150	60908-1	
H	22-18	.060120	T.Brass	.012	.360	.690	.150	62402-1	
J	22-18	-	Brass	.014	.375	.635	.132	60992-1	
Rec	entacl	for 109	Diameter Pin						
K	18-14	_	Brass	.014	.300	.645	.133	61012-1	
K	18-14		T.Brass	.014	.300	.645	.133	61012-1	Can be molded.
- '	10 1-		1.01000	.014	.000	.040	.100	CIOIES	
Rec	eptacle	e for .119	Diameter Pin						
L	20-18	3) <u> – </u>	Brass	.016	.125	.375	.145	40652	
							7		
Rec	eptacle	e for .125	Diameter Pin						
М	24-22	/- = · it	Phos.Bronze	.012	.310	.655	.190	42132-1	Section 19 Section
М	24-22		Ag.Phos.Bronze	.012	.310	.655	.190	42132-2	
N	18-16	.130 max.	Be.Copper	.018	.400	.825	.156	62244-1	405 dia alwatan
N	18-16	.130 max.	Pre T.Be.Copper	.018	.400	.825	.156	62244-2	.125 dia. cluster pin receptacle
N	18-16	.130 max.	PreT.Phos.Bronze	.018	.400	.825	.156	62244-3	used in molded
N	18-16	.130 max.	Ag.Phos.Bronze	.018	.400	.825	.156	62244-4	housing on hermetic seal
N	14-12	.170 max.	Be.Copper	.018	.400	.825	.156	62243-1	type applica-
N	14-12	.170 max.	Pre T.Be.Copper	.018	.400	.825	.156	62243-2	tions. Standard insertion
N	14-12	.170 max.	PreT.Phos.Bronze	.018	.400	.825	.156	62243-3	force.
N	14-12	.170 max.	Ag.Phos.Bronze	.018	.400	.825	.156	62243-4	
P	18-16	.130 max.		.018	.400	.825	.156	62325-1	
P	18-16	.130 max.	Pre T.Be.Copper	.018	.400	.825	.156	62325-2	.125 dia. cluster pin receptacle
P	18-16	.130 max.	PreT.Phos.Bronze	.018	.400	.825	.156	62325-3	used in molded
Р	18-16	.130 max.	Ag.Phos.Bronze	.018	.400	.825	.156	62325-4	housing on hermetic seal
Р		.170 max.	Be.Copper	.018	.400	.825	.156	62324-1	
Р	14-12	.170 max.	Pre T.Be.Copper	.018	.400	.825	.156	62324-2	type applica- tions. Increased
P		.170 max.	PreT.Phos.Bronze	.018	.400	.825	.156	62324-3	insertion force.
Р		.170 max.	Ag.Phos.Bronze	.018	.400	.825	.156	62324-4	
									_



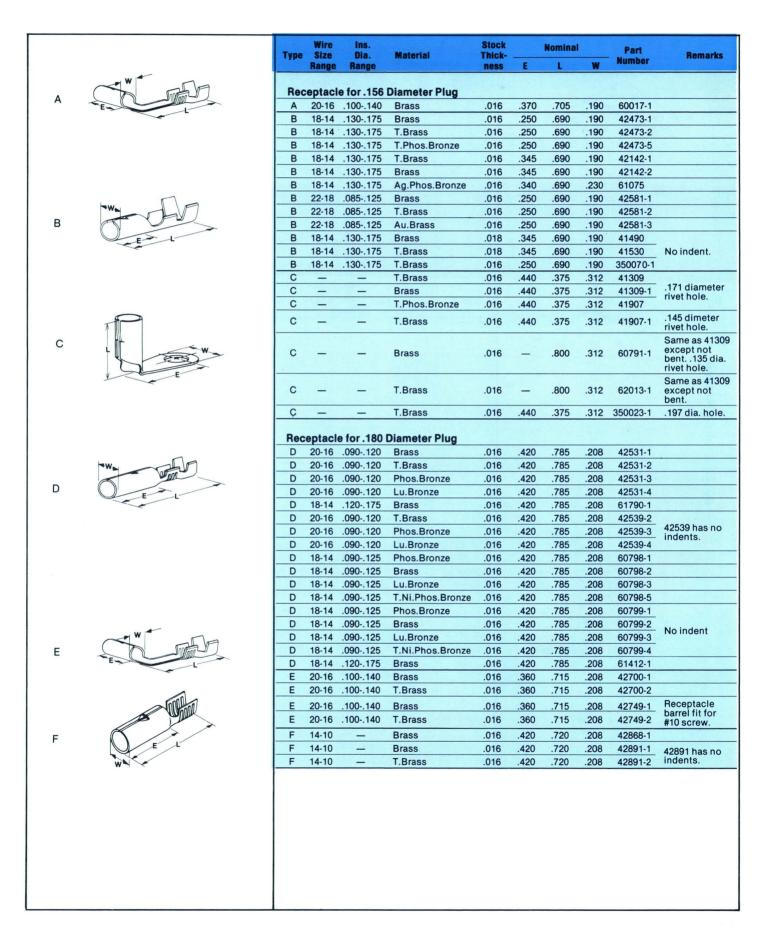
Гуре	Wire Size	Ins. Dia.	Material	Stock Thick-		Nomina		Part	Remarks
ype	Range	Range	material	ness	E L		W	Number	nemarks
Rec	eptacl	e for .125	Diameter Pin—(C	ont'd)					
R	22-20	.075100	T.Brass	.010	.330	.688	.141	41961	
s	22-20	.090130	T.Brass	.014	.250	.560	.155	42109-2	42354 same as 42109 except
S	22-20	.090130	Brass	.014	.187	.500	.155	42354-1	shorter recep- tacle portion.
т	22-18		Brass	.014	.375	.635	.150	60580-1	For molded applications. Receptacles may be commoned by leaving carrier strip attached.
U	24-18		Brass	.012	.310	.655	.190	60067-1	
U	24-18	_	Phos.Bronze	.012	.310	.655	.190	60067-3	
U	24-18	_	Ag.Phos.Bronze	.012	.310	.655	.190	60067-4	
Rec	eptacl	e for .147	Diameter Pin						
٧	22-18	.085125	Au.Brass	.016	.250	.690	.190	61040-1	With locking
٧	22-18	.085125	T.Brass	.016	.250	.690	.190	61040-2	indent.
٧	22-18	.085125	Brass	.016	.250	.690	.190	61126-1	61444-1 has pin stop.
٧	24-18	.140 max.	T.Brass	.012	.270	.600	.190	61444-1	pin stop.
Rec	eptacle	e for .190	Diameter Pin						
w	18-14	.130175	Brass	.016	.250	.690	.220	42308-1	Receptacle to
W	18-14	.130175	T.Brass	.016	.250	.690	.220	42308-2	fit over #10 screw stud.
Rec	eptacle	e for .250	Diameter Pin						
X	16-14		T.Brass	.020	.250	.465	.290	40626	For automotive
X	16-14	_	Brass	.020	.250	.465	.290	41557	fuse.
X	16-14	-	T.Brass	.020	.250	.465	.290	60654-1	W/embossmer
Χ	16-14	_	Brass	.020	.250	.465	.290	60654-2	
Y	7MM	.250300	Ni.Steel	.018	.595	1.155	.285	40800	For ignition wiring (spark plug). Insulation piercing.

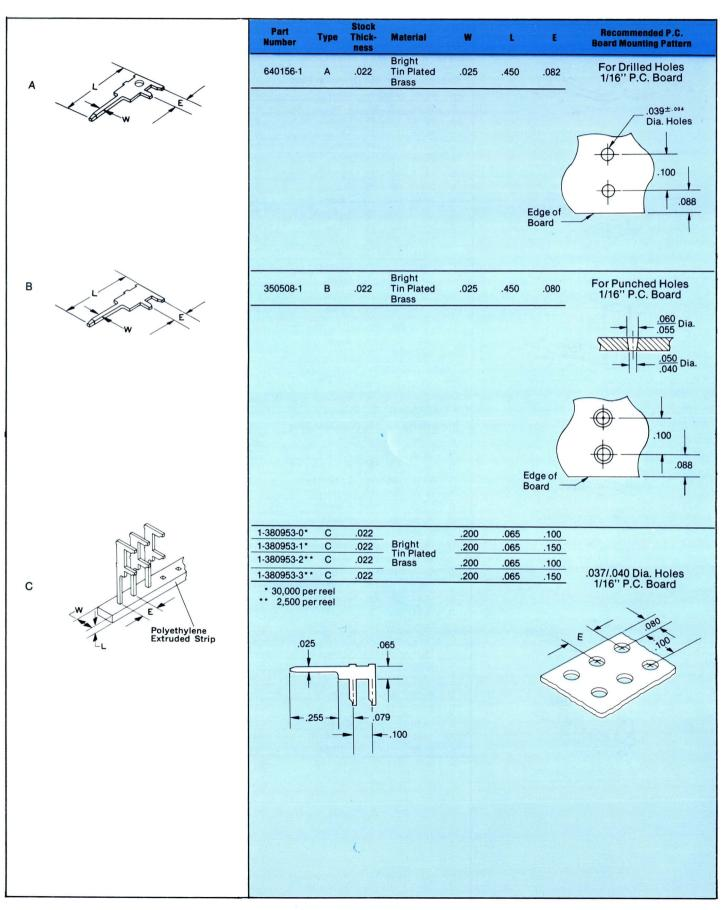
Shur Plug Terminals

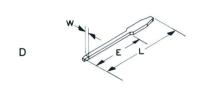
Α	TW PART OF THE PAR
В	W L
С	E L
D	W L
E	W L
F	
G	W E
н	W

	Wire	ins.		Stock		Nominal		Part	
Туре	Size Range	Dia. Range	Material	Thick- ness	E	ı	W	Number	Remarks
150	Diame	day Dive							
	18-14	eter Plug	Desce	000	045	070	450	44050	
A		.140180	Brass	.020	.345	.670	.156	41053	
A	18-14	.140180	T.Brass Brass	.020	.345	.670	.156	41377	
A	18-14		T.Brass	.018	.345	.710		60766-1	60766 can be molded.
A	18-14	.085125	1.Brass	.018	.345	.710	.159	60766-2	
Α	18-14 Special	.085110	T.Brass	.018	.345	.710	.159	61065-1	Crimps heater wire along insulation.
Α	20-16	.095115	T.Brass	.018	.345	.710	.159	61388-1	
Α	18-14	.085210	T.Brass	.018	.350	.710	.159	61891	
В	18-14	.140165	T.Brass	.020	.345	.595	.156	40610	
В	18-14	.140165	Ag.Brass	.020	.345	.595	.156	40684	
В	18-14	.110125	T.Brass	.020	.345	.595	.156	41720	
В	18-14	.110125	Ag.Brass	.020	.345	.595	.156	41721	Insulation piercing type.
В	18-14	.110125	Brass	.020	.345	.595	.156	41722	processing type.
В	18-14	.125140	Ag.Brass	.020	.345	.595	.156	41724	
В	18-14	.125140	Brass	.020	.345	.595	.156	41725	
C	18-14	.125160	Ag.Brass	.020	.345	.535	.156	41639	Insulation crimp only— nose is solder dipped.
С	18-14	.125160	Brass	.020	.345	.535	.156	41697	
С	18-14	.125160	T.Brass	.020	.345	.535	.156	41698	Nose crimp, no
С	18-14	.125160	Ag.Brass	.020	.345	.535	.156	41699	solder required.
C,	18-16	.110125*	Ag.Brass	.020	.345	.530	.156	42170-3	Same as 41697 plug except insul. bbl. for 2 #18 or #16 wires. Nose crimp type.
С	18-14	_	T.Brass	.018	.300	.515	.159	61802	No insulation support.
.180	Diame	ter Plug							
D	18-16	.075110	Brass	.020	.450	.705	.180	42060-0	
D	18-16	.075110	T.Brass	.020	.450	.705	.180	42060-1	
D	18-16	.075110	Ag.Brass	.020	.450	.705	.180	42060-2	
Е	18-16	.075110	Brass	.018	.435	.885	.180	42530-1	States Inc.
E	18-16	.075110	T.Brass	.018	.435	.885	.180	42530-2	Can be molded.
Е	18-16	.075110	T.Ni.Brass	.018	.435	.885	.180	42530-3	
F	18-14	.120175	T.Brass	.018	.447	.740	.180	60660-1	
F	18-14	.120175	Brass	.018	.447	.740	.180	60660-2	Can be molded.
F	18-14	.090125	T.Brass	.018	.447	.740	.180	60793-1	Can be morded.
F	18-14	.090125	Brass	.018	.447	.740	.180	60793-2	
G	16-14	.100140	Brass	.020	.447	.700	.180	60047-1	
G	16-14	.100140	T.Brass	.020	.447	.700	.180	60047-2	
Н	14-10	-115	Brass	.018	.435	.855	.180	42865-1	Can be molded.
Н	14-10		T.Brass	.018	.435	.855	.180	42865-2	Can be morded.
* Tal	kes two	wires.							

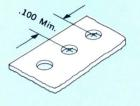
Shur Plug Receptacles





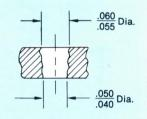


Part Number	Туре	Stock Thick- ness	Material	w	L	E	Recommended P.C. Board Mounting Pattern
350097-1	D	.022	Bright Tin Plated Brass	.025	.360	.255	.036/.040 Dia. Hole 1/16" P.C. Board
640120-1	D	.022	Bright Tin Plated Brass	.025	.360	.255	.037/.043 Dia. Hole 1/16" P.C. Board



	W
Е	
	L'

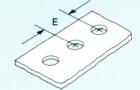
640006-1	E	.022	Tin Plated Brass	.025	.435	.325
----------	---	------	---------------------	------	------	------



w E

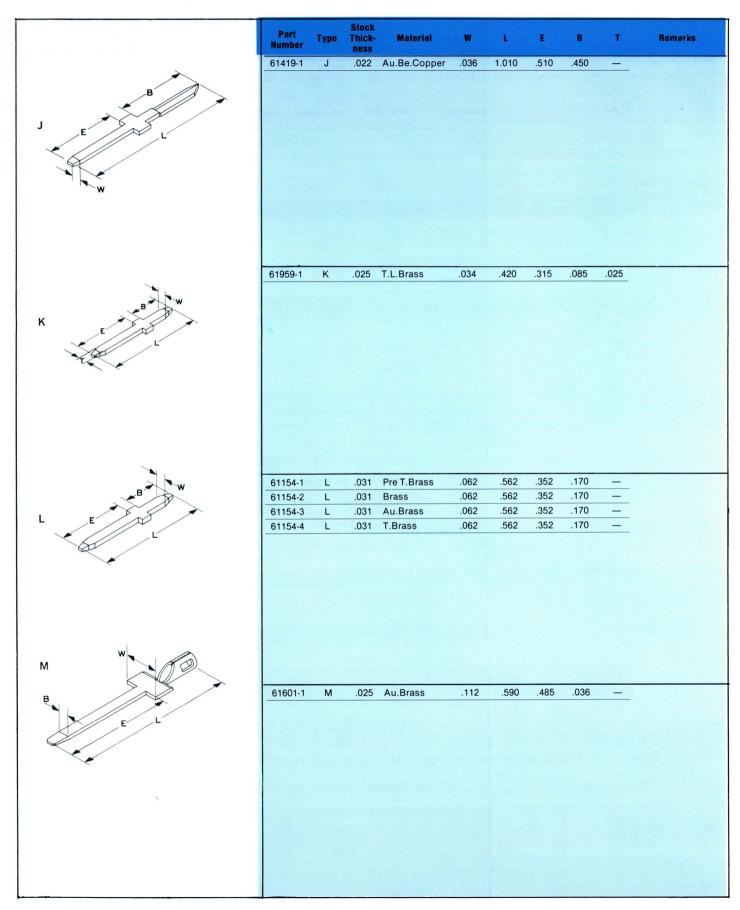
350098-1*	F	.022		.065	.200	.100
350098-2*	F	.022	Tin Plated	.065	.200	.150
350098-3**	F	.022	Brass	.065	.200	.100
350098-4**	F	.022		.065	.200	.150

.036/.040 Dia. Hole 1/16" P.C. Board

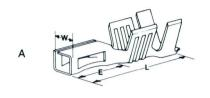


*	30,	000	per	reel
**	2.	500	per	reel

Posts (cont'd)

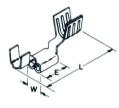


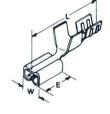
Tab Receptacles





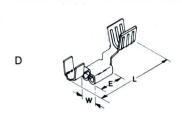
C



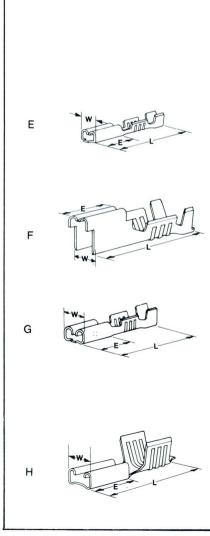


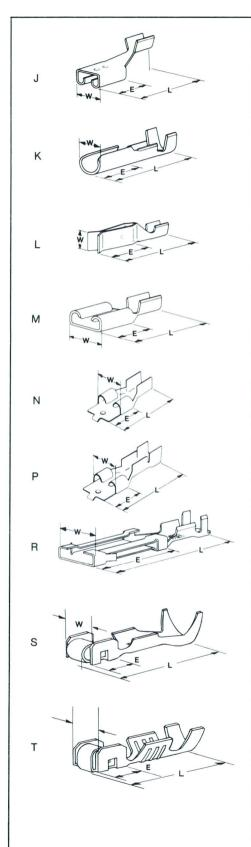
Туре	Wire Size	Ins. Dia.	Material	Stock Thick-	1	lomina	ıl	Fits	Part	Remarks
Type	Range	Range	material	ness	E	L	W	Tabs	Number	nemarks
Pos	ontool	e for .020	Tob							
A	24-20	.035065	Pre T.Brass	.010	.125	.355	055	.020x.020	61094-1	Reverse
	24-20	.035065	FIE I.DIASS	.010	.125	.335	.055	.020x.020	01094-1	reel of
Α	24-20	.035065	Pre T.Brass	.010	.125	.355	.055	.020x.020	61094-2	61094-1.
Rec	entacl	e for .045	Tah							
В	24-20	.040080	Brass	.010	.130	.372	.090	.045x.045	60524-1	
В	24-20	.040080	T.Brass	.010	.130	.372		.045x.045	60524-2	Receptacle
В	24-20	.040080	Au.Brass	.010	.130	.372		.045x.045	60524-3	for Wrap
В	24-20	.040080	T.Bery.Cu.	.010	.130	.372		.045x.045	60524-4	_ Type Tabs.
				10 - 24 F 10 - 10	1 1	-		Leading to the same		Reverse
В	24-20	.040080	T.Be.Cu.	.010	.130	.372	.090	.045x.045	60524-5	reel of -4.
В	24-20	.040080	T.Brass	.010	.130	.372	.090	.045x.045	60524-6	Reverse reel of -2.
В	24-20	.040080	Brass	.010	.130	.372	090	.045x.045	60524-7	Reverse
		.040.000	Braco	.010		.012	.000	.0100.010	000211	reel of -1.
В	24-20	.040080	Au.Brass	.010	.130	.372	.090	.045x.045	60524-8	Reverse reel of -3.
						0.4				
Rec		e for .050								
В	24-20	.040080	T.Ph.Bz.	.010	.130	.372		.035x.050	61225-1	Reverse
В	24-20	.040080	T.Ph.Bz.	.010	.130	.372	.100	.035x.050	61225-2	reel of
В	24-20	.040080	Au.Ph.Bz.	.010	.130	.372	.100	.035x.050	61225-3	61225-1.
Por	entacl	e for .062	Tab							
C	24-20	.040080	Brass	.010	.140	.385	090	.028x.062	60263-1	
C	24-20	.040080	T.Brass	.010	.140	.385		.028x.062	60263-2	
C	24-20	.040080	Ag.Brass	.010	.140	.385		.028x.062	60263-3	
C	24-20	.040080	Au.Brass	.010	.140	.385		.028x.062	60263-4	
C	24-20			.010	.140	.385		.028x.062	60263-5	 Receptacle for Wrap
		.040080	Au.Ph.Bz.							Type Tabs.
С	24-20	.040080	Ag.Ph.Bz.	.010	.140	.385		.028x.062	60263-6	- Salabenia
С	24-20	.040080	Au.Brass	.010	.140	.385		.028x.062	60263-8	
С	24-20	.040080	Au.Ph.Bz.	.010	.140	.385		.025x.062	60339-2	
С	24-20	.040080	T.Brass	.010	.140	.385		.025x.062	60339-3	
С	24-20	.040080	T.Brass	.010	.140	.385		.031x.062	61948-1	
С	24-20	.040080	Brass	.010	.140	.385	.090	.028x.062	62129-1	
С	24-20	.040080	T.Brass	.010	.140	.385	.090	.028x.062	62129-2	- 0
С	24-20	.040080	Ag.Brass	.010	.140	.385	.090	.028x.062	62129-3	Same as - 60263
С	24-20	.040080	Au.Brass	.010	.140	.385	.090	.028x.062	62129-4	except
С	24-20	.040080	Au.Ph.Bz.	.010	.140	.385	.090	.028x.062	62129-5	no front
С	24-20	.040080	Ag.Ph.Bz.	.010	.140	.385	.090	.028x.062	62129-6	carrier.
С	24-20	.040080	Phos.Bronze	.010	.140	.385	.090	.028x.062	62129-7	
С	24-20	.040080	Au.Ph.Bz.	.010	.140	.385	000	.025x.062	62130-2	Same as 60339
										- except
C	24-20	.040080	T.Brass	.010	.140	.385	.090	.025x.062	62130-3	no front carrier.

Tab Receptacles (cont'd)









	Wire	Ins.	Material	Stock		Nomina	1	Fits Tabs	Part	Domest
	Size lange	Dia. Range	Material	Thick- ness	E	L	w	or Posts	Number	Remarks
Recei	otacl	e for .125	Tab							
	22-20	_	Brass	.010	.190	.435	.160	.016x.126	41986	
J 2	22-20	_	T.Brass	.010	.190	.435	.160	.016x.125	41987	
J 2	22-20	_	Brass	.010	.190	.435	.160	.037x.125	41988	Two deter dimples,
	22-20		T.Brass	.010	.190	.435		.037x.125		reverse crimp.
	22-20		Brass	.010	.190	.435		.045x.125	42235-1	- Crimp.
	22-20	000 120	T.Brass T.Brass	.010	.190	.435		.045x.125	42235-2 41029	
	22-20	.090130	Brass	.016	.250	.560		.018x.125	42143-1	
			2.000			1000	1100			
		e for .156 . .080120	Tab Pre T.Brass	.010	.200	.480	.179	.020x.156	62399-1	
-		e for .250	No.	005	500	005	250	000050	41101	
	18-14		Brass	.025	.520	.985		.060x.250	41161	60312 has
	18-14		Brass	.025	.520	.985	7.7	.060x.250	60312-1	no dimple
	18-14		T.Brass	.025					60312-2	on prongs
	18-14		Pre Ni.Steel	.025	.520	.985		.060x.250	61957-1	FASTON
M 1	18-14	- 1	Brass	.018	.300	.655	.300	.060x.250	41075	receptacle
M 1	18-14	==	T.Brass	.018	.300	.655	.300	.060x.250	41504	for .060 thick tab.
M 1	18-14	-	T.Brass	.018	.300	.655	.300	.060x.250	41561	Reverse reel of 41504.
N 1	18-14	_	T.Brass	.018	.300	.655	.302	.018x.250	41565	Self receiving.
P 1	8-14	.120170	Brass	.016	.300	.755	.300	.016x.250	41320	Self
	8-14	.120170	T.Brass	.016	.300	.755		.016x.250	41486	receiving.
	8-14	.120170	Pre T.Brass	.012	.615	1.006		.060x.250	60517-1	
	8-14	.120170	Ph.Bronze	.012				.060x.250	60517-2	
	8-14	.120170	T.Ph.Bronze	.012				.060x.250	60517-3	S/A 60517 reverse reel.
										, , , ,
-			x .025 Post	000	000	200	005	005005	040404	
		.030094	Au.Be.Copper	.008	.090	.390		.025x.025	61943-1	
	26-22 20-18	.035060	Au.Be.Copper Au.Be.Copper	.008	.090	.390		.025x.025	61941-1	
	26-22	.035060	T.Be.Copper	.010	.090	.330		.025x.025	61145-1	
			Au.Be.Copper	.010	.090		100000000000000000000000000000000000000	.025x.025		


ENGINEERING NOTES

Terminals and Splices for Automatic Machine Application

SPLICES, CONTACTS, SPECIAL ITEMS & BOBBIN TERMINALS

applied with automatic machines





© Copyright 1968, 1970, 1972 and 1974 by AMP Incorporated, Harrisburg, Pa. All International Rights Reserved. AMP Incorporated products covered by U.S. and foreign patents and/or patents pending.

SPLICES, CONTACTS, SPECIAL ITEMS & BOBBIN TERMINALS

Explanatory Note

This catalog contains a complete listing of AMP open barrel contacts, splices, identification bands, bobbin terminals, strain reliefs, shielded wire ferrules, welding tabs and special items designed for AMP automachine application. It is designed to fit into any technical catalog library concerned with electrical circuits and their terminations.

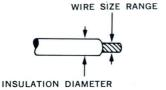
This volume has been designed for maximum ease in locating any item. The specification tables are by product type. Within each of these categories, the catalog is further subdivided by the contours of configurations of the individual items. A final division is by either wire size, or circular mil range.

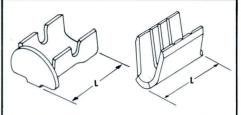
If you require any terminal type not listed in this catalog, consult your local AMP Sales Engineer or contact AMP Incorporated.

Before You Order

To help you choose the AMP product best suited to your requirements, the following information about each item is included in the tabular data where applicable: wire size or circular mil size range, insulation diameter accommodation, stock thickness, type of metal and plating used, and physical measurements.

When you order AMP products for automachine applications, please forward with your initial order 50 feet of each type of wire you plan to use. If no such wire sample is available, a full description of your wire, including number of strands, individual strand size, and insulation diameter should be sent with your order.





AMP INCORPORATED has standardized its line of specialty items on the products listed in this catalog. To fit unusual applications however, AMP has developed many special items in the past and stands ready, through its Development Engineering Department, to design and produce any type to meet your requirements.





Contents

Explanatory Note cover 2 Before you order cover 2 Standard "F" Crimp. . page 1 Insulation Piercing Crimp page 1 AMP Automachines . . pages 2-3 TABULAR DATA: Splices pages 4-7 Identification Bands—Splices page 8 Contacts and Welding Tabs . . . pages 9-12 Contacts—Brush . . pages 13-14

Contacts-Button . page 15 Contacts-

Grounding Clips page 16

Contacts-

Automotive . . . page 17

Strain Relief

Terminals page 18

Bobbin Terminal Application

Tooling pages 19-20 Bobbin Terminals . . pages 21-23

for Magnet Wire, page 24

Area in Circular Mils

for Lead Wire . . page 25 for Magnet Wire page 26

Numerical Index pages 27-28

SPLICES, CONTACTS, SPECIAL ITEMS & BOBBIN TERMINALS

Standard "F" Crimp With Insulation Support



AMP Contacts, Splices and Special Items are made in strip form, wound on reels. They all feature an open barrel construction. In the standard "F" Crimp design, the open barrel consists of two wings that are wrapped around the conductor strands and butted together in a tight seam. The crimping action of the AMP tool dies is a precise mechanical operation that creates the exact crimp with each cycle of the machine. You can be sure, therefore, of the unvarying uniformity of all units.

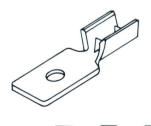
The insulation support feature was developed by AMP for applications



where vibration tends to be excessive. This design offers the same fine quality characteristics found in the standard line plus firm, fully circumferential support to the wire insulation.

The additional insulation support consists of two extra wings on the standard "F" Crimp barrel which are wrapped around the wire insulation. This prevents harmful flexing of the wire at the termination point and deters fraying of the wire insulation. Because it increases the already significant tensile strength of the regular crimp, the vibration resistance is great enough for severe vibration problems.

Insulation Piercing Crimp





The insulation piercing line enjoys a durable popularity with electrical circuitry manufacturers because of the simplicity of attachment. The barrel contains two perpendicular lances that drive through the wire insulation to make contact with the conductor within. Consequently, one step in circuitry termination; wire stripping, is eliminated.



Tensile characteristics vary, depending on the type of wire insulation. Because the barrel wraps around the insulation, it deters insulation fraying. The insulation piercing line is a low cost, high speed attachment suitable for many requirements.

In general, insulation piercing items can be used where high currents, intense vibration and mechanical loads are not critical factors on both stranded and tinsel wire.

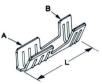
	Catalog	Туре	Wire Range (Circular	Stock Thick-	Material		Remarks
Non-Insulation Support	Number	Турс	Mils.)	ness	Material		nemarks
тот тошинот сиррот	485016-1	Α	500 to 2200	.030	Brass	.100	Side feed
	60063-2	Α	500 to 2200	.030	Steel	.150	
	41599	Α	500 to 2200	.031	Copper	.150	
	41599-1	Α	500 to 2200	.031	Silver Plated Copper	.150	
	41600	Α	500 to 2200	.031	Tin Plated Copper	.150	
	61369-1	Α	600 to 1500	.016	Tin Plated Brass	.067	
	61369-2	A	600 to 1500	.016	Tin Plated Phosphor Bronze	.067	
, A.	60934-1	Α	700 to 1600	.012	Tin Plated Steel	.067	1
	60933-1	A	800 to 2500	.016	Tin Plated Brass	.067	Long Connect Tab for AMPOMATOR
	60933-2	Α	800 to 2500	.012	Tin Plated Steel	.067	Machine
	41459	Α	800 to 2500	.016	Brass	.067	
	41313	Α	800 to 2500	.016	Tin Plated Brass	.067	
	60293-1	Α	800 to 2500	.016	Stainless Steel	.067	
	60293-2	Α	800 to 2500	.016	Tin Plated Steel	.067	
	62033-1	Α	600 to 3000	.020	Tin Plated Steel	.225	
	62033-2	A	600 to 3000	.020	Tin Plated Brass	.225	
	62039-1	Α	1000 to 2600	.020	Stainless Steel	.225	e seleta a
	41080	Α	1400 to 3200	.016	Brass	.062	
	40862	Α	1400 to 3200	.016	Tin Plated Brass	.062	
	41215	A	1400 to 3200	.012	Pre Nickel Plated Steel	.062	
	41348	Α	2048 to 4217	.020	Brass	.125	
A \\\\\\\\\\\\\\\\\\\\\\\\\\\\\\\\\\\\	40876	A	2048 to 4217	.020	Tin Plated Brass	.125	
	60932-1	Α	2048 to 4217	.020	Tin Plated Brass	.125	Long Connect
	60932-2	Α .	2048 to 4217	.020	Tin Plated Steel	.125	Tab for AMPOMATOR
	60932-3	A	2048 to 4217	.020	Nickel Plated Steel Silver Solder	.125	Machine
	62165	A	2048 to 4217	.015			
	40504	Α	2048 to 5250	.020	Brass	.156	
	40504-1	Α .	2048 to 5250	.020	Red Anodized Aluminum Tin Plated Brass	.156	
	40868	A	2048 to 5250 2048 to 5250	.020	Pre Copper Plated Steel	.156	
	40881 40933	A	2048 to 5250	.020	Steric Wax Copper	.156	
	40933-1	A	2048 to 5250	.020	Copper	.156	
	41132	A	2048 to 5250	.020	Tin Plated Steel	.156	
	41397	A	2048 to 5250	.020	Pre Tin Plated Steel	.156	REPRESANDE AND EST
	42931-1	A	2048 to 5250	.020	Stainless Steel	.156	
	42931-2	A	2048 to 5250	.020	Blackened Steel	.156	
	42262-1	A	2048 to 5250	.020	Brass	.156	Larger "U" Width
	60841-1	Α	3000 to 7000	.020	Brass	.225	
	40549	A	3200 to 6700	.020	Brass	.125	
	41684	Α	3200 to 6700	.020	Brass	.125	Special Cleaning
	41414	Α	3200 to 6700	.020	Tin Plated Brass	.125	
	41414-1	Α	3200 to 6700	.020	Tin Plated Steel	.125	
	485020-1	Α	3200 to 6700	.020	Tin Plated Steel	.125	
	485020-2	Α	3200 to 6700	.020	Tin Plated Brass	.125	
	60473-1	Α	3200 to 6700	.020	Pre Nickel Plated Steel	.125	
	40978	Α	3232 to 8282	.020	Stainless Steel	.152	
	60470-1	Α	3232 to 8282	.020	Blackened Steel	.152	
	40952	Α	3232 to 8282	.020	Pre Nickel Plated Steel	.152	
	40952-1	Α	3232 to 8282	.020	Tin Plated Steel	.152	
	40866	Α	4,000 to 10,000	.025	Brass	.250	
	40000		4,000 10 10,000				

Non-Insulation Support	Catalog Number	Туре	Wire Range (Circular Mils.)	Stock Thick- ness	Material	ı	Remarks
(Continued)	41962	Α	4,000 to 10,000	.025	Brass	.250	Larger
,	41996	Α	4,000 to 10,000	.025	Tin Plated Brass	.250	Larger "U" Width
	60931-1	Α	4,000 to 10,000	.025	Brass	.225	
	40999	Α	4,000 to 10,000	.025	Steel	.250	
	60192-2	Α	4,000 to 10,000	.025	Pre Nickel Plated Steel	.250	
	60689-1	Α	4,000 to 10,000	.025	Pre Nickel Plated Steel	.250	Larger "U" Width
	41627	Α	4,000 to 10,000	.025	Stainless Steel	.250	
	41627-1	Α	4,000 to 10,000	.025	Stainless Steel	.250	No AMP Stamp
A	62012-1	Α	7,000 to 13,000	.025	Tin Plated Steel	.225	
	62012-2	Α	7,000 to 13,000	.025	Tin Plated Brass	.225	
	62012-3	Α	7,000 to 13,000	.025	Pre Nickel Plated Steel	.225	
	60997-1	Α	12,000 to 18,000	.025	Brass	.250	
	60997-2	Α	12,000 to 18,000	.025	Tin Plated Steel	.250	
	60997-3	Α	12,000 to 18,000	.025	Nickel Plated Steel	.250	
	350004-1	Α	2650	.012	Tin Plated Steel	.067	Special Design for Rectangular Wire
	350005-1	Α	6000	.020	Tin Plated Steel	.156	Wire
	41974	В	1000 to 2600	.020	Brass	.150	
	41975	В	1000 to 2600	.020	Tin Plated Brass	.150	
	60903-1	В	1000 to 2600	.020	Silver Plated Brass	.150	
	60372-1	В	1200 to 2600	.020	Brass	.188	
	60372-2	В	1200 to 2600	.020	Tin Plated Brass	.188	
Canl	61042-1	В	1200 to 2600	.025	Brass	.120	
B	61769-1	В	1200 to 2600	.020	Brass	.120	Side Feed
	42329-1	В	1600 to 4200	.020	Pre Nickel Plated Steel	.150	No. Serr. or Inside Barrel Swage
	61492-1	В	2048 to 5250	.020	Brass	.156	
	485043-1	В	3000 to 7000	.020	Brass	.250	014-5-4
	485043-2	В	3000 to 7000	.020	Tin Plated Brass	.250	Side Feed
	40509	В	3232 to 8282	.020	Brass	.152	
	40552	В	3232 to 8282	.020	Tin Plated Brass	.152	
	42230-1	В	3232 to 8282	.020	Copper	.152	
	42230-2	В	3232 to 8282	.020	Tin Plated Copper	.152	
	60916-1	В	3232 to 8282	.020	Monel	.152	
	61299-1	В	10,000 to 16,000	.031	Tin Plated Steel	.265	
	61299-2	В	10,000 to 16,000	.032	Tin Plated Brass	.265	Side Feed
	62136	В	10,000 to 16,000	.031	Tin Plated Steel	.265	
C	41007	С	1400 to 3200	.016 *	Tin Plated Brass	060	
	41007		1400 (0 3200	.010	THI Flateu Blass	.062	
	61008-1	D	1600 to 2600	.016	Tin Plated Steel	.104	
D							

SPLICES

Non-Insulation Support (Continued)





Н



Insulation Piercing

J



K



.



Insulation Support

.



N



Catalog Number	Туре	Wire Range (Circular Mils.)	Stock Thick- ness	Material	L	Remarks
		A 18-16 or 2040 Dia.				polips days a series
485055-1	G	B 18-14 or 2040 Dia. plus 1 #18 AWG	.012	Tin Plated Brass	.530	
61021-1	н	A 18-16 B .100 Dia.	.012	Pre Nickel Plated Steel	.375	Side Feed for Spiral
61021-2	н	A 18-16 B .100 Dia012		Brass	.375	Wound Heater Wire Applications

Catalog Number	Туре	Wire Range (Circular Mils.)	Insulation Dia. Range	Stock Thick- ness	Material	L
40638	J	2600 to 1000	.070090	.020	Brass	.209
40771	J	2600 to 1000	.070090	.020	Tin Plated Brass	.209
41277	K	1050 to 3800	.050065	.016	Brass	.450
41404	К	1050 to 3800	.050065	.016	Tin Plated Brass	.450
485064-1	L	700	.050065	.012	Brass	.208

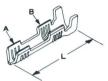
Catalog Number	Туре	Wire Range (Circular Mils.)	Insulation Dia. Range	Stock Thick- ness	Material	ı	Remarks
60052-1	М	1200 to 2200	.070100	.020	Brass	.230	
42030-1	М	1600 to 2700	.060070	.020	Tin Plated Brass	.230	
41197	N	3200 to 8300	.120160	.020	Brass	.369	
42627-1	N	3200 to 8200	.120160	.020	Tin Plated Brass	.369	
42627-2	N	3200 to 8200	.120160	.020	Silver Plated Brass	.369	
42627-4	N	3200 to 8200	.120160	.020	Nickel Plated Steel	.369	

Insulation Support (Continued)

0



P



R



S



Shielded Wire Ferrules

Т



Wire Stuffers









Catalog Number	Туре	Wire Range (Circular Mils.)	Insulation Dia. Range	Stock Thick- ness	Material	L	Remarks
62329-1	0	22-18	.088107	.012	Brass	.450	End Feed
60387-1†							
60627-1†	0	1400 to 2600	.090130	.012	Brass	.450	
60627-2	0	1400 to 2600	.090130	.012	Tin Plated Brass	.450	Side Feed
62231-1	0	1400 to 2600	.090130	.012	Pre Nickel Plated Steel	.450	Olde Feed
60806-1	0	1600 to 4100	.105145	.012	Brass	.450	
61031-1†	0	1600 to 4100	.105145	.012	Brass	.440	Same as 60806-1 except ins. less pointed
01090-11							Side Feed
		A 18-16	_				
60844-1	Р	B 18-14 Solid	.135170	.012	Brass	.710	
00044.0	_	A 18-16		0.10			Butt
60844-2	Р	B 18-14 Solid	.135170	.012	Tin Plated Brass	.710	Splice Side Feed
00440.4	_	A 18-16	-	000	T: Di : 1 D	740	
62419-1	Р	B 18-14 Solid	.135170	.020	Tin Plated Brass	.710	- 14
							H2 1
61300-1	R	10,000 to 16,000	.140185	.031	Tin Plated Steel	.530	Side Feed
61416-1	S	1000 to 2600	.090110	.014	Stainless Steel	.475	
61416-2	S	1000 to 2600	.090110	.014	Tin Plated Steel	.475	
61417-1	S	1000 to 2600	.040060	.014	Stainless Steel	.475	Side Feed
61485-1	S	400 to 1000	.025035	.010	Pre Tin Plated Brass	.425	

†Dash number designates direction terminal comes off the reel depending on equipment used. Consult AMP Engineering.

Catalog Number	Туре	Braided Wire Dia.	Stock Thick- ness	Material	L
42687-1	T	.075090	.027	Brass	.139
42687-2	Т	.075090	.027	Tin Plated Brass	.139
42662-1	Т	.090110	.027	Brass	.139
42704-2	Т	.112132	.027	Tin Plated Brass	.139
42705-1	Т	.132160	.027	Brass	.139
42705-2	Т	.132160	.027	Tin Plated Brass	.139
485074-2	Т	.160190	.027	Tin Plated Brass	.139

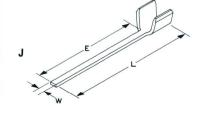
Catalog Number	Туре	Wire Range (Circular Mils.)	Stock Thick- ness	Material	W	ι	Remarks
42091-2	U	100 to 300	.020	Tin Plated Copper	.105080	.100	
42091-3	U	100 to 300	.020	Gold Plated Copper	.105080	.100	
42595-1	U	100 to 300	.020	Copper	.095070	.100	Same as 42091 except smaller
42595-2	U	100 to 300	.020	Tin Plated Copper	.095070	.100	U-width
42061-0	V	18	.042	Brass		.188	Side Feed
42061-1	٧	18	.042	Tin Plated Brass		.188	Side Feed

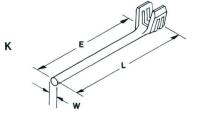
IDENTIFICATION BANDS — SPLICES

			Catalog Number	Туре	Insulation Dia. Range	Stock Thick- ness	Material	L	Remarks
			41108	Α	.125220	.020	Brass	.250	One to three
1			40942	Α	.125220	.020	Tin Plated Brass	.250	digits stamped
1			41276	Α	.125220	.020	Aluminum	.250	on band in
1	Α		40681	Α	.125220	.020	Tin Plated Steel	.250	digits stamped on band in crimping operation
ı									ASSESSED OF THE PARTY OF THE PA
l		~	41022	В	.070090	.020	Brass	.209	One to three
1			41452	В	.070090	.020	Tin Plated Brass	.209	digits stamped
			41311	В	.070090	.020	Aluminum	.209	One to three digits stamped on band in crimping operation
l								1	operation
ı		MA	61491-2	С	.100140	.020	Brass	.250	
1	В		41574	C	.150300	.020	Aluminum	.180	One to three
1	_		41282	C	.150300	.030	Brass	.180	digits stamped on band in
1		r .	41137	C	.150300	.030	Tin Plated Brass	.180	crimping operation
ı			41137	C	.150300	.030	Till Flateu Brass	.100	operation
	C								

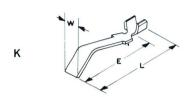
No	n-Insulation Support
А	W E E
В	W E
С	w The second sec
D	W E
E	W E
F	W E
G	W E
н	E

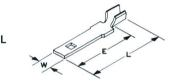
Catalog Number	Туре	Wire Range	Stock Thick- ness	Material	w	L	E	Remarks
61034-1	Α	20-16	.020	Brass	.125	.346	.154	Hole .080 dia.
40773	В	24-22	.020	Tin Plated Brass	.154	.346	.154	
62029-1	В	20-16	.012	Brass	.246	.445	.246	
62015-1	С	22-18	.010	Annealed Nickel	.142	.375	.250	
60226-1	D	22-18	.014	Pre Tin Plated Brass	.080	.218	.075	
42080-0	E	22-18	.020	Brass	.390	.346	.154	
42080-3	E	22-18	.020	Pre Nickel Plated Steel	.390	.346	.154	
61232-1	E	22-18	.020	Pre Nickel Plated Steel	.390	.346	.154	Reverse reel of 42080-3
62246-1	E	18-14	.020	Brass	.210	.346	.154	
40618† 40618-1†	- E	18-14	.020	Brass	.390	.346	.154	
62268-1	F	22-18	.020	Pre Nickel Stainless Steel	.390	.346	.154	.067 Dia. Hole
40993	G	18-14	.020	Brass	.390	.341	.154	Left Handed
42920-1	G	18-14	.020	Brass	.390	.341	.154	More curve
42920-3	G	18-14	.020	Phosphor Bronze	.390	.341	.154	on contact than
42920-2	Н	18-14	.020	Brass	.390	.341	.154	40993
61267-1	J	18-14	.015	Nickel Plated Steel	.080	2.000	1.750	
60377-1	К	26-22	.020	Nickel	.020 Dia.	.595	.530	
62361-1	К	26-22	.020	Nickel	.020 Dia.	.595	.530	Reverse reel of 60377-1
		gnates direction gnates direction gnates direction		I comes off the reel deper.	pendin	g on equ	uipment	used.

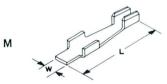


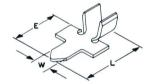


Non-Insulation Support (Continued)



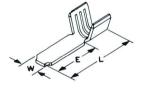




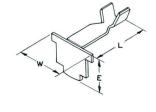




0

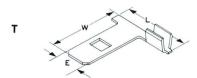


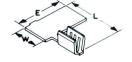


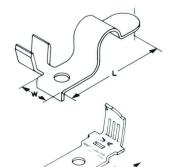


Catalog Number	Туре	Wire Range	Stock Thick- ness	Material	w	ı	E	Remarks
41198	J	22-18	.016	Brass	.088	.211	.146	
	•			Trigory Trible Line				
42288-1	К	18-14 or (2) 18	.016	Brass	140	.920	.780	Lamp socket contact
					•			Marchabant
62315-1	L	22-18	.016	Brass	.140	.760	.635	May be bent 60° in applicator. No hole
42289-1	L	18-14 or (2) 18	.016	Brass	.140	.760	.620	Lamp
42289-2	L	18-14 or (2) 18	.016	Tin Plated Brass	.140	.760	.620	socket contact Tab bent up
42349-1	L	18-14 or (2) 18	.016	Brass	.140	.700	.560	60° in applicator.
42349-2	L	18-14 or (2) 18	.016	Tin Plated Brass	.140	.700	.560	No hole.
42289-3	L	18-14 or (2) 18	.016	Brass	.140	.760	.620	No bend or hole
61433-1	L	18-14 or (2) 18	.016	Brass	.140	.700	.560	Has .086 square hole
Leading Ma		Inches I						
42406-1	М	22-16	.018	Brass	.125	.767	_	
485081-3	N	18-14	.016	Silver Plated Brass	.140	.466	.326	
60150.1		20.16	000	Tip Dioted Steel	105	270	175	Dimplous
62153-1	0	20-16	.020	Tin Plated Steel	.125	.270	.175	Dimple up
62081-1	Р	22-18	.025	Brass	.090	.380	.200	
62134-1	R	18-14	.016	Nickel Plated Steel	.140	.350	.210	
					5			
62182-1	S	22-18	.030	Brass	.412	.460	.325	
62332-1	S	22-18	.030	Brass	.412	.460	.295	
61026-1	Т	22-18	.020	Phos. Bronze	.640	.412	.187	Left handed Bent in application
61150-1	Т	22-18	.020	Phos. Bronze	.640	.412	.187	Right handed Bent in application
62103-1	, U	26-20	.020	Gold Plated Brass	.154	.338	.260	Right handed
62104-1	U	26-20	.020	Gold Plated Brass	.154	.338	.260	Left handed
00005 4								
62095-1† 62095-2†	- V	22-18	.010	Phos. Bronze	.250	.675	_	
62128-1	W	20-14	.018	Brass	.281	.630	.490	Tab Lok
tDash num	ber desi	onates directi	on termin	al comes off the reel d	lependi	na on e	auipm	ent used

†Dash number designates direction terminal comes off the reel depending on equipment used. Consult AMP Engineering.







Inst	ulation Support
A	W
В	W
С	W
D	W
E	WELL
F	W B E L
G	W B
н	E L

Catalog Number	Туре	Wire Range	Insulation Dia. Range	Stock Thick- ness	Material	w	L	E	В	Remarks
41159	Α	20-18	.060110	.020	Tin Plated Brass	.156	.455	.196	_	
40000	-	00.00	055 000	010	Descri	450	005	075		
42063 42819-1	В	26-22	.055080	.012	Brass Tin Plated Brass	.156	.685		_	
					Pre Nickel			-	_	
40957	В	26-22	.055080	.012	Plated Steel		.685		_	
61263-1	В	26-22	.080 Max.	.008	Stainless Steel	.115	.685	.375	_	
62062	В	26-22	.080 Max.	.012	Pre Nickel Plated Steel	.090	.362	.100	_	
62278-1	В	24-22	.112 Max.	.008	Stainless Steel	.115	.685	.375	_	
62323-1	В	18-14	.110160	.016	Tin Plated Brass	.229	.765	.394	_	
41466	С	18-16	.180250	.020	Nickel Plated	125	460	.187		Curved Tab
41400		10-10	.160250	.020	Steel	.125	.400	.107		Curved rad
60722-1	С	18-16	.090140	.020	Pre Nickel Plated Steel	.124	.460	.187	-	Flat Tab
62024-1	С	18-16	.090140	.020	Stainless Steel	.124	.460	.187	-	
40887	D	22-18	.060090	.020	Tin Plated Steel	125	.365	162		
		22-18			Pre Nickel					No Hole
60287-1	D	22-18	.060090	.020	Plated Steel Pre Nickel	.125	.365	.162		
60564	D	18-14	.090140	.020	Plated Steel	.125	.365	.162	_	No Dimple
60581-1	D	20-16	.090130	.020	Tin Plated Steel		.365		_	
40990	D	20-16	.090130	.020	Stainless Steel	.125	.365	ALIEN MARKET		Dimple
40990-1	D	20-16	.090130	.020	Tin Plated Steel	.125	.365	Contraction of the	_	
62410-1	D	24-20	.040071	.012	Tin Plated Steel	.061	.295	.095	-	Dimple
62179-1	E	18-14	.120170	.032	Tin Plated Steel	.165	.632	.267	_	
62180-1	Е	12-10	.123218	.032	Tin Plated Steel	.165	.632	.267		Curved Tab
61332-1	F	24-22	.110 Max.	.016	Pre Nickel Plated Steel	.240	.413	.142	.110	
					1 14104 01001					
62349-1	G	22-18	.053067	.016	Brass	.150	.565	.280	.141	
61342-1	Н	22-18	.080100	.020	Brass	.188	1.435	.265	.610	
	Н	22-18	.080100	.020	Tin Plated Brass	100	1 425	.265	610	

Insu	lation Piercing
A	W
В	W EV L
С	W
ı	W E L
E	W D D D D D D D D D D D D D D D D D D D
F	E
G	W E
н	

Catalog Number	Туре	Wire Range	Insulation Dia. Range	Stock Thick- ness	Material	w	L	E	В	Remarks
42123-1	Α	20-16	.110130	.016	Brass	.175	.780	.470	.212	.080 dia.
42123-2	Α	20-16	.110130	.016	Tin Plated Brass	.175	.780	.470	.212	hole
								- 4		
62396-1	В	-	.040050	.016	Brass	.063	.480	.270	_	Tin a al Mérica
42483-1	В	-	.045060	.016	Brass	.050	.450	.247	-	Tinsel Wire
60531-1	С	24-20	.050065	.012	Tin Plated Brass	.080	.305	.100	_	
42755-2†	D	24-20	.050060	.012	Tin Plated Brass	.156	.470	.197	_	
				Make						
61465-1†	E	.035 x .085		.030	Tip Distant Press	100	E7E	010		
61465-2†	Е	Rect. Wire	7 T	.030	Tin Plated Brass	.100	.575	.210		
61141-1†	F	-	.040050	.016	Gold Plated Brass	.062	.735	.525	-	Tinsel Wire
62251-1	G	26-22	.050070	.016	Brass	.115	.450	.250	_	
61248-1	н	20-18	.065080	.020	Tin Plated Brass	.050	.578 .862	-	_	Applicator cuts to length
4Doob n	, ma la a .	decianotes	direction tor	minalas	man off the real de	nond	inao	2 0011		tusad

⁴Dash number designates direction terminal comes off the reel depending on equipment used. Consult AMP Engineering for correct number.

CARBON BRUSH ASSEMBLY CONTACTS

Lead Wire Contacts Non-Insulation Support

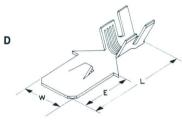
В



Catalog Number	Туре	Wire Range	Stock Thick- ness	Material	w	ι	E	В	Remarks
60812-1	Α	18-14	.020	Phos. Bronze	.640	.412	.187	_	Right handed
60812-2	Α	18-14	.020	Phos. Bronze	.640	.412	.187	_	Left handed
350010-1	Α	18-14	.020	Phos. Bronze	.640	.381	.125	_	Distribution
485018-1	Α	18-14	.020	Phos. Bronze	.640	.412	.187	_	Right handed
485018-2	Α	18-14	.020	Phos. Bronze	.640	.412	.187	_	Left handed
62326-1	Α	18-14	.020	Phos. Bronze	.640	.412	.187	-	Same as 60812-2 except bow height is .050
	The same								
60987-1	В	22-18	.016	Brass	.145	.700	.560	_	Bent in application
62008-1†	- C	20-14	.018	Phos. Bronze	.187	.620	.430		Tab Lok
62009-1†									

†Dash number designates direction terminal comes off the reel depending on equipment used. Consult AMP Engineering.

Spring Energizer Contacts Insulation Support

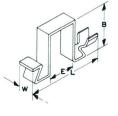


Catalog Number	Туре	Wire Range	Insulation Dia. Range	Stock Thick- ness	Material	w	L	E	В	Remarks
61390-1	D	18-14	.110160	.016	Brass .	255	.775	.355	-	
61390-2	D	18-14	.110160	.016	Gold Plated Brass.	255	.775	.355	_	
62133-1	D	18-14	.110160	.016	Gold Plated Brass.	255	.775	.355	_	Tab down
62155-1	D	18-14	.110160	.016	Brass .	248	.660	.240	-	Tab down

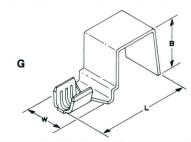
Non-Insulation Support



E	3 >//	The state of the s		>
				1
			/	В

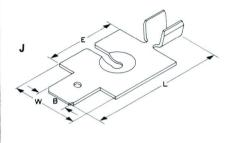


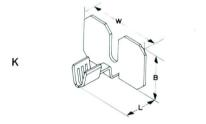
Catalog Number	Туре	Wire Range	Stock Thick- ness	Material	W	L	E	В	Remarks
62098-1	E	18-14	.025	Brass	 .503	.415	.234	.361	
61539-1	F	22-18	.020	Brass	.180	.645	.188	.755	
61540-1	F	22-18	.020	Brass	.180	.710	.252	.755	
62028-1	G	20-16	.016	Brass	.180	.491	_	.312	
62072-1	Н	20-16	.025	Brass	.372	-	.701	_	

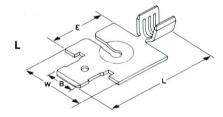


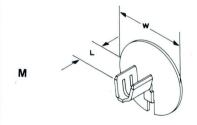
CARBON BRUSH ASSEMBLY CONTACTS

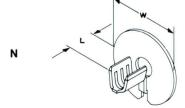
Brush Wire Terminal Non-Insulation Support











Catalog Number	Туре	Wire Range	Stock Thick- ness	Material	w	L	E	В	Remarks
42740-1	J	22-20	.020	Brass	.420	.855	.430	.187	
61692-1	J	24-20	.020	Brass	.500	.853	.415	.187	For automatic brush machine
61555-2	J	22-20	.020	Brass	.420	.917	.430	.250	brushmachine
					-				
61524-1	к	20-16	.018	Brass	.240	.273	-	.240	For automatic brush machine
* 1 3		a a	STATE						
61984-1	L	24-20	.020	Brass	.500	.813	.415	.205	For automatic
62371-1	L	22-18	.020	Brass	.580	.930	.506	.205	brush machine
		The	- Problem	Savages (1)					
61940-1	М	22-18	.016	Tin Plated Brass	.531	.190	_	_	
61975-1	М	24-20	.016	Pre Tin Plated Brass	.312	.185	_	_	For automatic
61933-1	М	24-20	.018	Brass	.285	.210	_	_	brush machine
62302-1	М	24-20	.016	Pre Tin Plated Brass	.240	.185	-	_	
62045-1	N	22-18	.016	Tin Plated Brass	.531	.190	-	-	.105 .100 hole dia. For automatic brush machine

Insulation Support





Non-Insulation Support







E

Catalog Number	Туре	Wire Range	Insulation Dia. Range	Stock Thick- ness	Material	W	L	Remarks
42218-1	Α	20-16	.090120	.016	Brass	.195	.239	Fits .150
42218-2	Α	20-16	.090120	.016	Tin Plated Brass	.195	.239	hole dia.
61039-1	В	20-16	.090125	.016	Brass	.190	.310	
61165-1	В	20-16	.090125	.016	Brass	.195	.310	
61807-1	В	20-16	.090125	.016	Brass	.195	.300	
505034-1	В	20-16	.090125	.016	Tin Plated Brass	.240	.310	

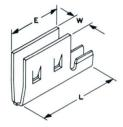
Catalog Number	Туре	Wire Range	Stock Thick- ness	Material	W	t	E	Remarks
42069-0	С	18-16	.016	Brass	.190	.253		
42069-1† 61770-1†	С	18-16	.016	Tin Plated Brass	.190	.253	-	Fits .155 hole dia.
42661-1	С	18-16	.016	Brass	.244	.280		noie dia.
42661-2	С	18-16	.016	Tin Plated Brass	.244	.280		
61280-1	D	20-16	.016	Brass	.190	.235		
	0 - 10 - E		4					n verto da per
40662	E	20-16	.020	Brass	.230	.175	.060	
40792	Е	20-16	.020	Tin Plated Brass	.230	.175	.060	Tab bent down in
42523-1	E	20-16	.020	Silver Plated Brass	.230	.175	.060	applicator

[†]Dash number designates direction terminal comes off the reel depending on equipment used. Consult AMP Engineering for correct number.

CONTACTS GROUNDING CLIPS

Non-Insulation Support



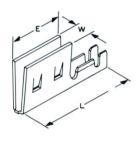


Number	Туре	Wire Range	Thick- ness	Material	W	L	E	Remarks	
41010	Α	22-16	.020	Brass	.180	.760	.450	4 Lances	
41026	Α	22-16	.020	Tin Plated Brass	.160	.760	.450	No	
41033	Α	22-16	.020	Brass	.160	.760	.450	serrations	
60638-1	Α	22-16	.020	Tin Plated Steel	.160	.747	.450	Stress relieved 6 Lances	

Stock

Insulation Support

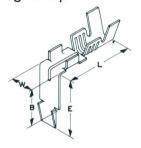
В



Catalog Number	Туре	Wire Range	Insulation Dia. Range	Stock Thick- ness	Material	w	ι	E	В	Remarks
60570-1	В	22-16	.090120	.020	Brass	.160	.780	.440		No serrations
61980-1	В	22-16	.090120	.020	Brass	.160	.780	.440		Serrations .020 Gap
62023-1	В	22-16	.090120	.020	Brass	.160	.780	.440		.006/.012 gap for alum strip (serrations)

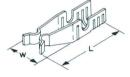
CONTACTS AUTOMOTIVE

Contact for Baseless Cartridge Lamp

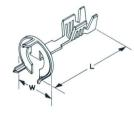


Receptacle for Wedge Base Lamp

В



Lamp Grounding Contacts



D



Distributor Cap Contact Insulation Piercing

E



Catalog Number	Туре	Wire Range	Insulation Dia. Range	Stock Thick- ness	Material	w	L	E	В	Remarks
61528-1	Α	20-16	.090130	.012	Brass	.280	.565	.703	.393	
61584-1	Α	20-16	.090130	.012	Brass	.280	.565	.703	.393	For Tungsol Cartridge Bulb #563 "Ears" opposite to 61528-1
61529-1	Α	20-16	.090130	.012	Brass	.280	.735	.703	.393	
61585-1	Α	20-16	.090130	.012	Brass	.280	.735	.703	.563	Bulbs 561 & 562 Ears opposite to 61529-1

Catalog Number	Туре	Wire Range	Stock Thick- ness	Material	w	ı	Remarks
61812-1	В	20-16	.016	Tin Plated Brass	.143	.400	Fits wedge base lamp GE 194 or equivalent SAE (J573d)


Catalog Number	Туре	Wire Range	Insulation Dia. Range	Stock Thick- ness	Material	w	ι	Remarks
61371-3	С	20-16	.090140	.016	Tin Plated Phosphor Bronze	.410	.800	SAE J567B fits .371
61736-1	С	20-16	.140 Max.	.016	Tin Plated Phosphor Bronze	.380	.630	I.D. Bayonet socket
61760-1	С	20-16	.140 Max.	.015	Tin Plated Phosphor Bronze	.620	.705	Fits .607 I.D. Bayonet socket SAE J567B
61548-1	D	18-16	.090120	.016	Lubronze (CDA 422)	.360	.710	Fits .607 I.D. Bayonet Socket (requires special molding)

Catalog Number	Туре	Wire Range	Insulation Dia. Range	Stock Thick- ness	Material	w	L	E	В	Remarks
40801	E	7 mm Hi-Tension Wire	.250300	.018	Nickel Plated Steel	.352	.500		.377	For ignition wiring (distributor cap)

STRAIN RELIEF TERMINALS

		Catalog Number	Туре	Insulation Dia. Range	Stock Thick- ness	Material	L	Remarks
	1 0	42395-1	Α	.180230	.030	Steel	.560	THE RESERVE
	مرمه المسمم	42395-2	Α	.180230	.030	Tin Plated Steel	.560	"S" hook
		42395-3	Α	.180230	.030	Brass	.560	Long closed hook
		42395-4	Α	.180230	.030	Tin Plated Brass	.560	
Α		42893-1	Α	.180230	.030	Steel	.560	"S" hook
		42893-2	Α	.180230	.030	Tin Plated Steel	.560	Long open hook
		42545-1	Α	.180230	.030	Steel	.560	"S" hook
		42545-2	Α	.180230	.030	Tin Plated Steel	.560	Short closed hook
		42545-3	Α	.180230	.030	Brass	.560	No step at "S" hook
	\\ \\\\\\\\\\\\\\\\\\\\\\\\\\\\\\\\\\\	42545-4	Α	.180230	.030	Tin Plated Brass	.560	section
В								
		42409-1	В	.180230	.030	Steel	.435	
		42409-2	В	.180230	.030	Tin Plated Steel	.435	
		42409-3	В	.180230	.030	Brass	.435	
	~/\	42409-4	В	.180230	.030	Tin Plated Brass	.435	"J" hook
	~ / ~ / ~~	42409-5	В	.180230	.025	Aluminum	.435	
С	12°	62364-1	В	.100 x .200 Rect. Cable	.025	Aluminum	.435	
		42412-1	С	.180230	.030	Steel	.405	
		42412-2	С	.180230	.030	Tin Plated Steel	-	
	. ^	42412-3	С	.180230	.030	Brass	.405	
		42412-4	С	.180230	.030	Tin Plated Brass	.405	
D		42412-5	С	.180230	.025	Aluminum	.405	Wing type
		61830-1	С	.180	.028	Tin Plated Steel	.250	
		61831-1	С	.150	.028	Tin Plated Steel	.250	
	•	61987-1 62365-1	С	.300 .100 x .200 Rect. Cable	.028	Tin Plated Steel Aluminum	.250	
		62060-1	С	.180	.028	Tin Plated Steel	.250	12° Wing angle
Ε								
_		61521-1	D	.180230	.025	Aluminum	.250	Banding clip
		61832-1	D	.186	.028	Tin Plated Steel	.250	- Danding onp
		61520-1	E	.180230	.025	Aluminum	.750	Ring .200
	<i>r</i> •^\ .	62245-1	E	.180230	.025	Tin Plated Steel	.750	hole dia.
			77457					
		61522-1	F	.180230	.025	Aluminum	.750	Flathers
F		61791-1	F	.230280	.025	Aluminum	.765	Flat hook
		12761-1	G	180-230	030	Steel	560	
		A CONTRACTOR OF THE PARTY OF TH						
G		42764-1 42764-2	G G	.180230 .180230	.030	Steel Tin Plated Steel	.560	


BOBBIN TERMINALS APPLICATION TOOLING



Standard Bobbin Tab Insertion Module



Horizontal Single Module Machine



Vertical Single Module Machine

Standard Bobbin Tab Insertion Module

The insertion module is used in all Bobbin Tab Insertion equipment. It will take single, multiple or "ladder" type bobbin tabs from reels, remove the tabs from the strip and precisely insert them into a bobbin flange. The module can be

provided with conversion tooling that permits the unit to be quickly converted to insert additional tab styles and combinations. The module also can be provided with a pneumatic, hydraulic or mechanical power source.

Horizontal Single Module Machine

This equipment is an economical "general purpose" type machine that will accept most bobbins and bobbin tab styles requiring straight insertion of one or more tabs. It is a pneumatically powered bench model consisting of a Standard Insertion Module and bobbin holding fixture mounted on a common base. When the operator places a bobbin in the holding fixture, the machine automatically inserts the required number of tabs and ejects the completed bobbin. The production rate of this machine is usually in excess of 1500 bobbins per hour.

The Single Module Machine also can be provided with the following optional equipment to extend its versatility.

A. Two Position Bobbin Holder

This feature permits the processing of bobbins that require a row of tabs in two different flanges, without double processing. When the operator places a bobbin in the holding fixture, the machine automatically inserts a row of tabs into one flange, vertically repositions the bobbin, then inserts the second row of tabs.

B. Dual Pocket Bobbin Holder

This feature allows the operator to load two bobbins for each machine cycle. The bobbin configuration must be small and have prominent orientation features to make two-hand loading practical.

Vertical Single Module Machine

The vertically mounted module with a special bobbin holder, permits tabs to be inserted into the "end" of the bobbin flange. Operation of this machine is identical to the horizontal unit, and its production rate is usually in excess of 1500 bobbins per hour.


BOBBIN TERMINALS APPLICATION TOOLING



Rotary Multiple Module Machine



In Line Multiple Module Machine



Tab Insert and Crimp Machine

Rotary Multiple Module Machine

This multiple-station floor model is ideal where one universal machine is needed to process various styles of bobbins and tabs. Production rates of this machine are in excess of 2000 assemblies per hour for manual loading and 3500 assemblies per hour for automatic loading. The rotary table equipment consists of an operator loading station, an eject station, and the required number of working stations. Each working station can be tooled with a Standard Insertion

Module mounted on an adjustable base. This feature allows the unit to be vertically and horizontally aligned to the required tab cavity position on the bobbin flange. These working stations can also be tooled with special forming functions—staking, bending, shearing, etc.—to suit the customer's specific requirements. With such tooling flexibility, several bobbin applications can be tooled on the machine at one time and the work functions made operative, as required, on the control panel.

In Line Multiple Module Machine

This equipment is applicable where multiple tab insertion and forming operations are required. Its production rates are in excess of 2000 assemblies per hour for manual loading and 6000 assemblies per hour for automatic loading. A bobbin, phenolic board, or similar product requiring a bobbin style terminal is fed through a series of in-line work stations. The number of work stations depends on the operations required, but will normally consist of a loading station, one or more insertion stations using

the Standard Insertion Module, a tab staking or clinching station, a bending station and an eject station.

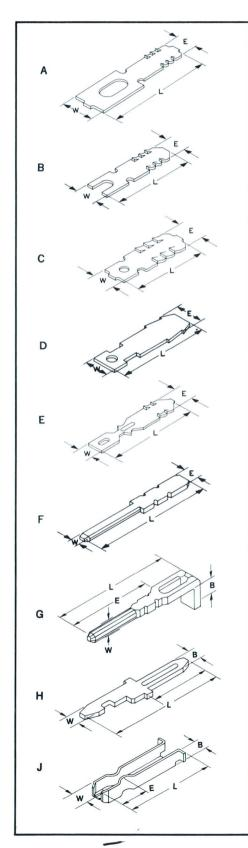
The main drive is electromechanical, and all working stations are cam controlled to provide maximum reliability.

The equipment also can be tooled for manual operator loading, magazine loading, vibrator bowl-feed loading or fully automatic loading by direct acceptance of products from another manufacturing process.

Tab Insert and Crimp Machine

This equipment is suitable where it is desirable to crimp the start and stop leads of a wound bobbin to a flange mounted tab. The machine consists of a pneumatically powered Standard Insertion Module and bobbin holder mounted in an AMP-O-LECTRIC Press. The operator simply installs a wound bobbin

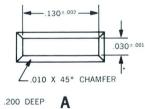
on the holder and places the lead wires into a pair of wire position arms. The machine then will automatically insert two tabs, position the leads over the tab barrels, crimp the leads in the barrels and eject the finished bobbin. This unit is capable of producing up to 800 assemblies per hour.

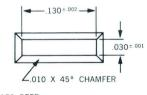


Terminal Number	Fig.	Stock Thickness	Material and Finish	w	L	E	В	Cavity Detail
61302-1	Α	.018	Brass—Pre-Tin Lead	.170	.610	.122	_	Α
61305-1	Α	.018	Brass—Pre-Tin Lead	.100	.555	.122	_	Α
62319-1	Α	.018	Brass—Pre-Tin Lead	.170	.625	.125	_	Α
61303-1	В	.018	Brass—Pre-Tin Lead	.122	.515	.122	_	Α
61438-1	В	.018	Brass—Pre-Tin Lead	.122	.580	.122	_	Α
61541-1	С	.018	Brass—Pre-Tin Lead	.100	.370	.122	_	Α
62079-1	D	.018	Brass—Pre-Tin Lead	.082	.310	.093	_	_
61486-1	Е	.018	Brass—Pre-Tin Lead	.100	.555	.122	_	В
62141-1	F	.022	Nickel Alloy	.030	.291	.042	-	С
61952-1	G	.024	Brass—Tin	.042	.515	.345	.080	
61952-2	G	.024	Brass-Gold	.042	.515	.345	.080	.031
61953-1	G	.024	Brass—Tin	.042	.480	.315	.080	dia. hole
61953-2	G	.024	Brass—Gold	.042	.480	.315	.080	
61666-1	Н	.016	Brass—Pre-Tin Lead	.045	.385	.185	.040	_
62218-1	– J	.006	Brass—Tin	.052	.296	.090	.040	D
62218-2†	J	.006	Diass—IIII	.032	.290	.090	.040	U

Consult AMP Engineering for correct number.

Cavity Detail





B

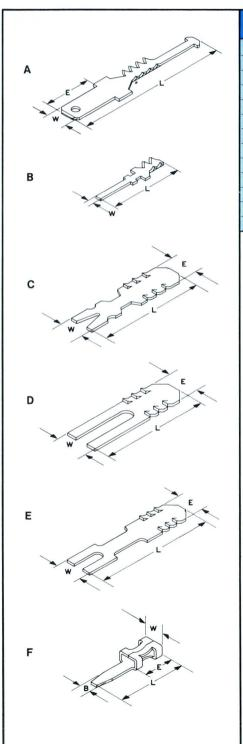
.150 DEEP

.030±.001 .010 X 45° CHAMFER .095 DEEP

C

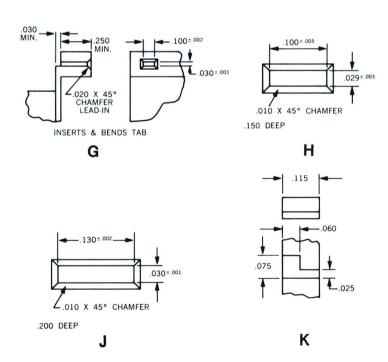
.080 D

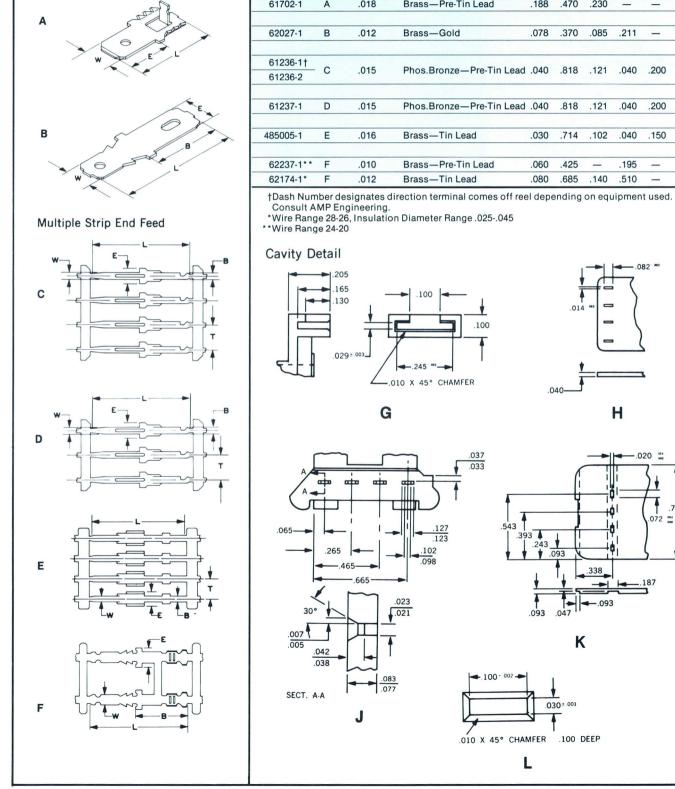
BOBBIN TERMINALS



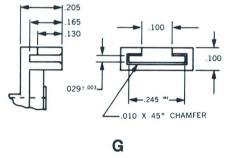
Terminal Number	Fig.	Stock Thickness	Material and Finish	w	L	E	В	Cavity Detail
61665-1	Α	.020	Brass—Pre-Tin	.110	1.000	.280		G
							1	
61679-1	В	.018	Brass—Pre-Tin Lead	.050	.525	-0		Н
61679-2	В	.018	Brass	.050	.525			Н
62035-1	В	.018	Brass—Pre-Tin Lead	.050	.750		- 1	Н
485072-1	С	.018	Brass—Pre-Tin	.100	.467	.122	-	J
				40	7		181	
485076-1	D	.018	Brass—Pre-Tin Lead	.122	.465	.122	- 1	J
	+11						Sec. 1	
485082-1	Е	.018	Brass—Pre-Tin Lead	.122	.580	.122	_	J
	115							
61680-1	F	.010	Brass—Pre-Tin Lead	.100	.340	.150	.060	K

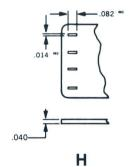
Cavity Detail



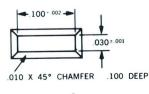


	Terminal Number	Fig.	Stock Thickness	Material and Finish	w	ı	E	В	т	Cavity Detail
	61702-1	Α	.018	Brass—Pre-Tin Lead	.188	.470	.230	_	_	G
	62027-1	В	.012	Brass—Gold	.078	.370	.085	.211	_	Н
	61236-1†	С	.015	Phos.Bronze—Pre-Tin Lead	040	.818	.121	.040	.200	J
	61236-2		.015	FIIOS.BIOIIZE—FIE-TIII LEad	.040	.010	.121	.040	.200	
_	61237-1	D	.015	Phos.Bronze—Pre-Tin Lead	.040	.818	.121	.040	.200	J
	105005.1	_	040	Daniel The Lord	000	744	100	0.40	450	
_	485005-1	Е	.016	Brass—Tin Lead	.030	.714	.102	.040	.150	K
-	62237-1**	F	.010	Brass—Pre-Tin Lead	.060	.425		.195		
	62174-1*	F	.012	Brass—Tin Lead	.080	.685	.140	.510	_	L



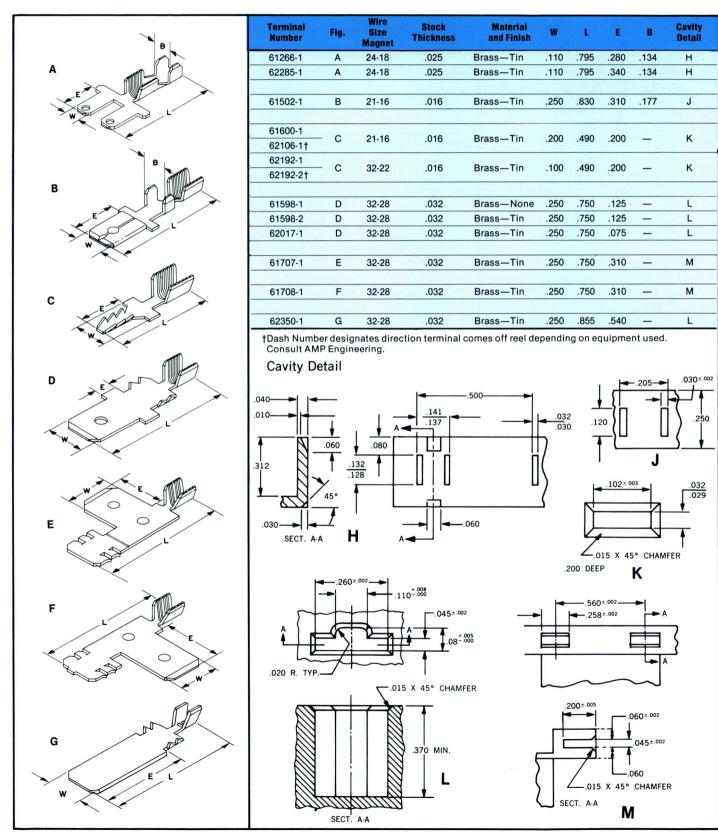


.037 .033 .072 💥 .786 .127 .393 .243 V .093 102 .098 .338 K



L

BOBBIN TERMINALS FOR MAGNET WIRE



Area in Circular Mils For Lead Wires

Wire Sizes from #26 to #4	WIRE	SI	TRANDS	WIRE AREA	WIDE	SI	RANDS	WIRE AREA
Wire Sizes from #26 to #4	SIZE	NO.	DIA. (MILS.)	CIRC. MILS.	WIRE SIZE	NO.	DIA. (MILS.)	CIRC. MILS.
1	26	6	6.3	238	14 AN	19	14.2	3.831
	26	10	5.0	250	14	37	10.5	4,079
1	26	16	4.0	256	14	7	24.2	4,099
	26	8	5.6	251	14	19	14.7	4,106
1	26	1	15.9	253	14	1	64.1	4,109
	26	26	3.1	250		41	10.0	4,100
	26	7	6.3	278	14	105	6.3	4,167
	26	3	10.0	300	14	168	5.0	4,200
	26 AN	12	5.0	300	14	84	7.1	4,234
-	25	10	5.6	314		7	25.3	4,481
l -	25	8	6.3	318	12	19	17.9	6,088
-	25	1	17.9	320	12 AN	19	17.9	6,088
-	24	10	6.3	397	12	259	5.0	6,475
1	24	8	7.1	403	12	19	18.5	6,503
-	24	16	5.0	400	12	7	30.5	6,512
-	24	4	10.0	400	12	37	13.3	6,545
	24	1	20.1	404	12	1	80.8	6,529
-	24	26	4.0	416	12	165	6.3	6,549
-	24	13	5.6	408	12	84	8.9	6,654
	24	7	8.0	448	10	7	36.0	9,072
-	24	56	2.8	439		37	16.0	9,472
-	24 AN	19	5.0	475	10	414	5.0	10,350
1	23	10	7.1	504	10	37	16.7	10,319
-	23	8	8.0	512	10	1	101.9	10,384
-	23	1	22.6	511	10	7	38.5	10,376
-	-	21	5.0	525	10	19	23.4	10,404
i -	22	6	10.0	600	-	41	15.9	10,365
-	22	8	8.9	634	10	105	10.0	10,500
	22	16	6.3	635	9	7	43.0	12,943
l -	22	10	8.0	640			114.4	13,087
l -	22	7	25.3	700	9	525 7	5.0 45.0	13,125
-	22 22 AN	19	10.0 6.3	700 754	8		11.1	16,386
l	20	10	10.0	1,000	8	133 37	21.1	16,472
l	20	10	32.0	1,024	8	1	128.5	16,512
l	20	26	6.3	1,032	8	7	48.6	16,533
	20	7	12.6	1,111	8	19	29.5	16,534
·	20 AN	19	7.9	1,111	8	49	18.4	16,589
	18	19	9.2	1,608	8 AN	133	11.3	16,982
		16	10.0	1,600	6	7	57.0	22,743
	18	10	40.3	1,624	6	133	14.0	26,068
	18	7	15.2	1,617	6	49	23.1	26,146
	18	65	5.0	1,625	6	37	26.6	26,179
	18	7	15.3	1,639	6	7	61.2	26,218
1		41	6.3	1,627	6	1	162.0	26,244
1		7	16.0	1,792	6	19	37.2	26,292
	18 AN	19	10.0	1,900	6 AN	133	14.2	26,818
	16 AN	19	11.3	2,426	6	19	40.0	30,400
	16	7	19.2	2,580	6	660	6.3	26,195
	16	1	50.8	2,581	4	19	45.0	38,475
l l	16	65	6.3	2,580	4	133	17.7	41,667
	16	19	11.7	2,601	4	7	77.2	41,718
	16	105	5.0	2,625	4	1	204.3	41,738
į	7 (1)	26	10.0	2,600	4	37	33.6	41,771
l l	16	7	20.0	2,800	4	49	29.2	41,779


Area in Circular Mils For Magnet Wires


Magnet Wire Sizes from	WIRE SIZE	BARE WIRE DIA.	COATED WIRE DIA.	CIRCULAR MIL AREA FOR COATED WIRE *
#40 to #8	40	.0031	.0035	12
	39	.0035	.0039	15
	38	.0040	.0045	20
	37	.0045	.0050	25
	36	.0050	.0056	31
	35	.0056	.0062	38
	34	.0063	.0069	48
	33	.0071	.0077	59
	32	.0080	.0084	71
	31	.0089	.0092	85
	301/2	.0095	.0099	98
	30	.0100	.0106	112
	291/2	.0107	.0114	130
	29	.0113	.0120	144
	281/2	.0120	.0126	159
	28	.0126	.0136	185
	271/2	.0134	.0144	207
	27	.0142	.0152	231
	261/2	.0150	.0160	256
	26	.0159	.0170	289
	251/2	.0169	.0180	324
	25	.0179	.0190	361
	241/2	.0190	.0200	400
	24	.0201	.0213	455
	231/2	.0214	.0226	511
	23	.0226	.0238	566
	221/2	.0240	.0252	635
	22	.0253	.0266	708
	211/2	.0269	.0282	795
	21	.0285	.0298	888
	201/2	.0303	.0315	992
	20	.0320	.0334	1116
	191/2	.0340	.0353	1246
	19	.0359	.0373	1391
	181/2	.0381	.0395	1560
	18	.0403	.0418	1747
	171/2	.0428	.0443	1962
	17	.0453	.0468	2190 2460
	16½	.0481	.0496	
	16	.0508	.0524	2746 3136
	15½ 15	.0540	.0560	3136
	141/2	.0606	.0622	3869
	14 1/2	.0641	.0658	4330
	131/2	.0681	.0698	4872
	13 7/2	.0720	.0738	5446
	121/2	.0764	.0783	6131
	12 7/2	.0808	.0827	6839
	11½	.0858	.0827	7691
	11 72	.0907	.0927	8593
	101/2	.0963	.0983	9663
	10 10	.1019	.1040	10,820
	9	.1144	.1166	13,600
	8	.1285	.1307	17,080



Terminals and Splices for Automatic Machine Application

THE AMP FASTON TERMINAL LINE







© Copyright 1963; 1966, 1970 & 1974 by AMP Incorporated, Harrisburg, Pa. All International Rights Reserved. AMP Incorporated products covered by U.S. and foreign patents and/or/patents pending.


Speed, reliability, low cost

Speed of application . . . uniform reliability . . . low per-line cost. These advantages have made AMP's FASTON products the number one choice of the appliance and automotive industries. A complete line of application tools has been developed specifically for these terminals. Depending on the machine selected, terminations can be made at rates up to 11,400 per hour. Because crimping dimensions for each terminal are precisely controlled, all connections are identical in performance. Low initial product cost, high application speeds, minimal rejects, and plug-in assembly of the finished termination . . . these features combine to bring the user low overall costs.



All dimensions in inches.







TEFLON — Trademark of E. I. DuPont.


AMP FASTON Terminal Line











This catalog is designed to provide complete reference information on the FASTON terminal line as it has developed to date. Products are continually being added to the original line — among the most recent, the AMPIP post-insulation pod and moldable insert type terminals. Your production requirements will be our indicator for future FASTON product designs. Address special inquiries to AMP Incorporated, Harrisburg, Pennsylvania.

AMP FASTON Terminal Line

Test Specifications

The following information and related graphs are the result of tests conducted in the AMP Testing and Standards Laboratory. Where the term "termination temperature" is used it has reference to the ambient temperature plus the temperature rise of the terminal during normal or overload conditions.

Operating Temperature Range — Unplated brass and phosphor bronze terminals may be used at 225° F. maximum operating temperature.

Tin plate on both receptacle and tab assures satisfactory operation as high as 300° F. It also provides protection against corrosion.

Silver plated connections are approved for 325° F., the maximum operating temperature recommended for brass or phosphor bronze material. Higher currents can be achieved using this plating.

For higher termination temperatures, in the range of 300° F. to 650° F., nickel-plated steel receptacles and tabs are recommended. The maximum temperature rise is stable over 3200 hours of cyclic testing these connections when applied to #18 AWG wire carrying 10 amperes. To assure optimum performance, these nickel-plated receptacles are used with-compatible lead wires and tabs that can be welded to heating units.

Temperature Rise and Millivolt Drop

— The temperature rise and millivolt drop characteristics are the lowest in the industry. They exceed all safety requirements and exhibit extreme stability during extended time tests.

An initial temperature rise test of a "250" series straight FASTON terminal indicated a terminal tempera-

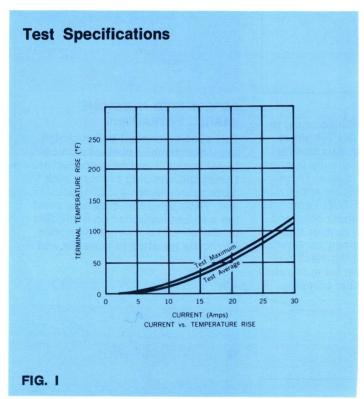
ture rise of less than 54° F. when using a test current of 15 amps carried by #16 AWG plain copper wire. Fig. I.

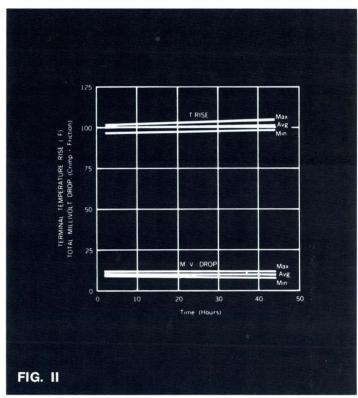
This same terminal, in an accelerated 44 hour stability test, showed a 10 millivolt drop after 2 hours and an 11 millivolt drop at the end of the test. The wire used in this test was #16 AWG plain copper wire; the current, 30 amps. Fig. II.

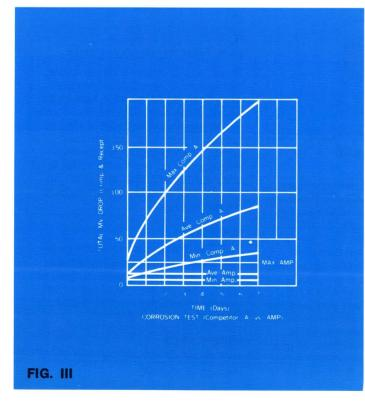
Resistance to Oxidation and Corrosion — Intimate contact between the inner barrel walls and conductor surfaces plus their becoming an almost homogeneous mass when subjected to the controlled dimensions of the matched crimping tool results in inhibition of corrosion and oxidation. Long life operation with low temperature and low millivolt drop is further assured by the quality of plating used on the terminal itself. Fig. III.

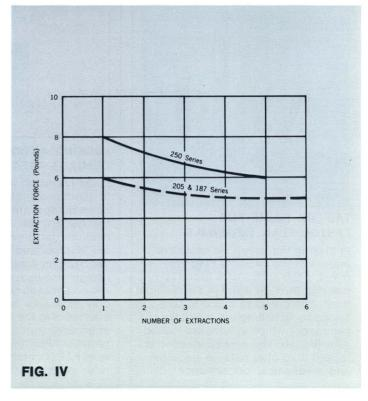
Tensile Strength — Maximum tensile strength of the wire to terminal connection does not insure reliable electrical performance. An acceptable compromise between maximum tensile strength and electrical stability is recommended. Normally the tensile strength is much greater than the force required to disconnect the tab from the receptacle; therefore, no difficulties or hazards are encountered.

Vibration Resistance — In applications where conductors are subjected to flexing at termination points, circuit failure is avoided because extreme resistance to vibration is assured through AMP's insulation support. This is most effective, even on conductors with oversize insulation.









AMP FASTON Terminal Line



THE "F" CRIMP

The standard crimp on all straight and certain flag type FASTON Terminals is the "F" crimp. Experience over widespread segments of the industry has proved this crimp the most effective way of assuring stable electrical and mechanical performance. Applied with match-mated tooling, the "F" crimp offers precise tensile strength and electrical conductivity that will last the life of the circuit with little or no maintenance. This method of termination also assures maximum resistance to vibration and corrosion.



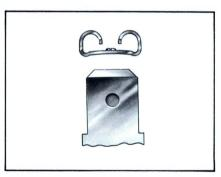
TAB-LOK CRIMP FOR FASTON FLAG TERMINALS

In making this crimp, an exclusive feature of the FASTON Flag Terminal, a tab on the wire barrel is inserted through a slot in the terminal itself. The crimping action is continued by flattening the tab between two lances which in turn, are locked over the tab. The wire connection is locked in to offer reliable electrical and mechanical performance.



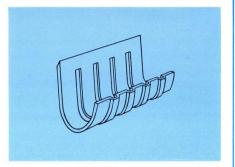
CONFINED CRIMP

This exceptionally reliable crimp is used on PIDG FASTON Terminals exclusively. The terminals feature vinyl insulation permanently bonded to a copper support sleeve. These sleeves are also available with nylon insulation. PIDG FASTON Terminals are of the straight variety only, and are available in strip form or tape mounted for high speed application with automatic crimping machines, or in loose piece form for application with hand or pneumatic crimping tools.



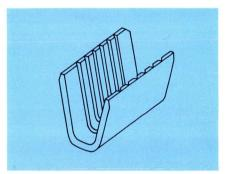
LOCKING ACTION AND CONTACT AREA

Since corrosion and oxidation tend to affect performance by cutting down contact areas and increasing the constriction resistance of connections, maximum contact areas are incorporated in the design of FASTON receptacles and tabs. The design also includes a dimple — detent and web section which not only increases contact surfaces but also locks in the tab and receptacles at proper insertion depth for firm retention. For typical curves on premier FASTON tabs and receptacles refer to test specifications. Fig. IV.



CORRUGATED KEYSTONE BARREL SERRATIONS

This special terminal barrel design assures maximum contact area between terminal and bare conductor. During the crimping process, bulk deformation forces the conductor into these serration channels creating a scrubbing action on oxide film on the wire. The termination is also extremely resistant to vibration and shock.



AMPLIVAR TERMINAL CRIMP

This crimp is designed for reliable, high-speed connection of magnet wire. The conductor(s) is automatically multiple-ring stripped and forced into sharp serrations with a single, precision-controlled solderless crimp. This operation produces a strong, air-tight termination that is as resistant to corrosion and other environmental effects as the insulated conductor itself.

FINISHES


FASTON Terminals are made available in brass and phosphor bronze which can be plated with tin, gold or silver. The line also includes an extensive selection of nickel plated steel tabs and receptacles.

WIRE RANGE

Full wire size range from $\#30~\mathrm{AWG}$ through $\#10~\mathrm{AWG}.$

THE PRODUCTS

The FASTON Line consists of two mating parts — the receptacle and the tab. Receptacles, available in both straight and flag type come in a variety of sizes and are designated numerically by a series number which corresponds to the width of the mating tab. There are four series of both straight-on and flag receptacles - "250," "205," "187" and "110." In the tabular data section of this catalog, receptacles are listed by major categories - Premier, Budget, Economy, Commercial and Moldable lines. Receptacles are listed in these categories according to size.



STRAIGHT RECEPTACLES

Straight receptacles are made with or without insulation support. Insulation diameters of .020 to .275 — the widest range offered in the industry — are accommodated by the insulation support receptacle. Another feature of this type is a step-down insulation support barrel to compensate for insulation thickness to maintain axial alignment of the conductor strands. Over-insertion of shoulderless tabs is prevented by tapering walls at the rear of the receptacle.

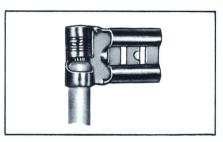


INSULATING SLEEVES

Translucent plastic insulating sleeves are available for use with FASTON Receptacles to connect to tabs built in as component parts of switches, solenoids, timers and other electrical accessories. A second type is used with line splices. The insulation resists impact and distortion and adds high dielectric strength to the connection. Attachment rates of 1500 per hour can be attained with AMP semi-automatic machinery.


LINE SPLICE CONNECTIONS

Line splices can be easily accomplished by attaching receptacles to two tabs contained end-to-end in a spring-locked plastic insulating sleeve. FASTON line splices are recognized under the component program of Underwriters Laboratories, Inc.



FLAG RECEPTACLE


The Flag Receptacle is an extremely reliable termination for those applications where space is a critical factor. Connection with mating tab is at right angle to axis of conductor. Typical installations include bussing switches in back-splashes of ranges or in similar heavy duty applications. This receptacle design includes a lance-tab stop at its rear to avoid over-insertion of shoulderless tabs.



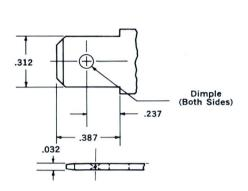
TABS

Precision made to assure optimum fit with entire range of receptacle sizes — "250," "205," "187" and "110" series.

Tabs are available in double rows with central stud holes. They can be shunted to any length and made either flat or with 45° or 90° bends. The Tab Adaptor is specially designed to mate with "187" series tabs and receptacles. It is used in applications where two receptacle connections are required but only one tab is available. Tab designs also include a tab-on-wire unit which is especially suited for line splices and other special applications. The tab-on-wire includes insulation support and is available in AWG sizes #22 through #14.







MATING 312 SERIES TAB DIMENSIONS

INSULA	TION S	UPPORT			(.	312 x	.032 ta	b fit)
TERMINAL NUMBER	WIRE SIZE	INSULATION DIAMETER	STOCK THICK- NESS	MATERIAL & FINISH	w	L	E	т
61675-1	18-14	.160 or (2) .110 Max.	.016	Brass	.357	.900	.380	.120
62092-1	18-14	.090130	.016	Brass	.357	.900	.380	.120
61399-1	16-12	.160 or (2) .130 Max.	.016	Tin Plated Brass	.357	.900	.380	.120
61405-1	16-12	.160 or (2) .110 Max.	.016	Brass	.357	.900	.380	.120

PREMIER LINE







TEDMINA:	TION SI		STOCK	MATERIAL &			032 ta	
TERMINAL NUMBER	SIZE	INSULATION DIAMETER	THICK- NESS	FINISH	W	L	E	Т
61368-1	24-20	.030/.070	.016	Tin Plated Brass	.300	.750	.305	.09
42640-1	22-18	.060/.100	.016	Brass	.300	.750	.305	.09
42640-2	22-18	.060/.100	.016	Tin Plated Brass	.300	.750	.305	.09
42640-3	22-18	.060/.100	.016	Silver Plated Brass	.300	.750	.305	.09
41771	22-18	.090/.130	.016	Brass	.300	.750	.305	.09
41772	22-18	.090/.130	.016	Tin Plated Brass	.300	.750	.305	.09
42286-1	22-18	.090/.130	.016	Silver Plated Brass	.300	.750	.305	.06
42286-3	22-18	.090/.130	.016	Silver Plated Phos. Bronze	.300	.750	.305	.09
61375	18-14	.060/.110	.018	Tin Plated Brass	.300	.755	.305	.06
42219-1	18-14	.120/.170	.016	Nickel Plated Steel	.300	.750	.305	.06
41202	18-14	.120/.170	.018	Brass	.300	.755	.305	.06
41274	18-14	.120/.170	.018	Tin Plated Brass	.300	.755	.305	.06
41678	18-14	.120/.170	.018	Silver Plated Brass	.300	.755	.305	.06
41678-1	18-14	.120/.170	.018	Silver Plated Phos. Bronze	.300	.755	.305	.00
61099-1	18-14	.120/.170	.018	Tin Plated Phos. Bronze	.300	.755	.305	.06
42579-1	16-12	.210/.265	.016	Nickel Plated Steel	.300	.830	.305	.07
41727	16-12 or (2) 18	.210/.265 or (2) .120 max.	.018	Brass	.300	.820	.305	.06
41727-1	16-12 or (2) 18	.210/.265 or (2) .120 max.	.018	Silver Plated Brass	.300	.820	.305	.06
41728	16-12 or (2) 18	.210/.265 or (2) .120 max.	.018	Tin Plated Brass	.300	.820	.305	.06
60575-1	16-12 or (2) 18	.210/.265 or (2) .120 max.	.018	Nickel Plated Steel	.300	.827	.305	.06
41449	14-10	.150/.200	.018	Brass	.300	.770	.305	.06
41450	14-10	.150/.200	.018	Tin Plated Brass	.300	.770	.305	.06
41679	14-10	.150/.200	.018	Silver Plated Brass	.300	.770	.305	.06
41679-3	14-10	.150/.200	.018	Silver Plated Phos. Bronze	.300	.770	.305	.06
60635-3	14-10 or (2) 14	.225/.275 or (2) .140 max.	.018	Brass	.300	.775	.305	.06
60635-1	14-10 or (2) 14	.225/.275 or (2) .140 max.	.018	Tin Plated Brass	.300	.775	.305	.0
60635-2	14-10 or (2) 14	.225/.275 or (2) .140 max.	.018	Silver Plated Brass	.300	.775	.305	.0
	CLIL ATIC	N SUPPOR	RT		(.2	50 x .	032 ta	b fi
NON-INS	SULATIO							
NON-INS TERMINAL NUMBER	WIRE SIZE	INSULATION DIAMETER	STOCK THICK- NESS	MATERIAL & FINISH	w	L	E	т

NON-IN	SULATIO	N SUPPO	RT		(.2	50 x .0	032 ta	b fit)
TERMINAL NUMBER	WIRE SIZE	INSULATION DIAMETER	STOCK THICK- NESS	MATERIAL & FINISH	w	L	E	T
41143	.18-14	_	.018	Brass	.300	.655	.305	.065
41143-1	18-14		.018	Nickel Plated Steel	.300	.655	.305	.065
41194	18-14	_	.018	Tin Plated Brass	.300	.655	.305	.065

١	INSULAT	TION PI	ERCING			(.2	50 x .	032 ta	b fit)
-	TERMINAL NUMBER	WIRE SIZE	INSULATION DIAMETER	STOCK THICK- NESS	MATERIAL & FINISH	w	L	E	т
١	41088	18-14	.110/.130	.018	Brass	.300	.690	.305	.065
١	41211	18-14	.110/.130	.018	Tin Plated Brass	.300	.690	.305	.065
١	41794	18-14	.110/.130	.018	Silver Plated Brass	.300	.690	.305	.065





FLAG IN	FLAG INSULATION SUPPORT (.250 x .032 tab fit											
TERMINAL NUMBER	STYLE	WIRE SIZE	INSULATION DIAMETER	STOCK THICK- NESS	MATERIAL & FINISH	W	MAX.	E	T			
41531	Α	18-12	.110/.210	.018	Brass	.300	.670	.305	.060			
41532	Α	18-12	.110/.210	.018	Tin Plated Brass	.300	.670	.305	.060			
42144-1	Α	18-12	.110/.210	.018	Silver Plated Brass	.300	.670	.305	.060			
42404-1	Α	18-12	.110/.210	.016	Nickel Plated Steel	.300	.670	.305	.065			

FLAG N	ON-IN	ISULA	TION SUP	PORT		(.250	x .03	32 tab	fit)
TERMINAL NUMBER	STYLE	WIRE SIZE	INSULATION DIAMETER	STOCK THICK- NESS	MATERIAL & FINISH	w	MAX.	E	т
62021-1‡	В	18-12	_	.018	Silver Plated Phos. Bronze	.318	.600	.305	.120
62021-2‡	В	18-12	_	.018	Brass	.318	.600	.305	.120
62021-3‡	В	18-12	_	.018	Tin Plated Brass	.318	.600	.305	.120
62022-1‡	В	12-10	_	.018	Silver Plated Phos. Bronze	.318	.600	.305	.120

‡Right or left handed. Carrier is in front to facilitate thru splicing.

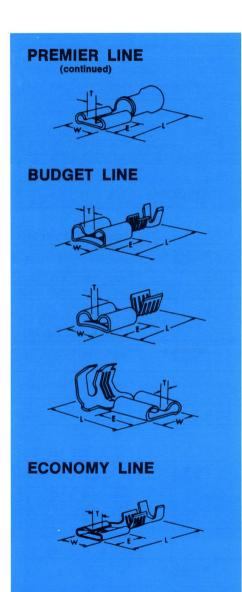
.250 x .032 tab fit)
(

TERMINAL	NUMBER		.2.2	STOCK		INSULATION		1.00		
LOOSE PIECE FORM	STRIP FORM	WIRE SIZE	INSULATION DIAMETER	THICK- NESS	MATERIAL & FINISH	MATERIAL AND COLOR	W	MAX.	E	Т
42599-1*	60366-1	22-18	.135 Max.	.018	Brass	Vinyl—Red	.300	.850	.305	.065
42599-2*	60366-2	22-18	.135 Max.	.018	Tin Plated Brass	Vinyl—Red	.300	.850	.305	.065
42599-3	60366-3	22-18	.135 Max.	.018	Silver Plated Brass	Vinyl—Red	.300	.850	.305	.065
42628-1	60448-1	22-18	.135 Max.	.018	Brass	Nylon—Red	.300	.850	.305	.065
42628-2*	60448-2	22-18	.135 Max.	.018	Tin Plated Brass	Nylon—Red	.300	.850	.305	.065
61205-1†*	61204-1†	22-18	.135 Max.	.018	Brass	Vinyl—Red	.300	.850	.305	.065
61205-2†*	61204-2†	22-18	.135 Max.	.018	Tin Plated Brass	Vinyl—Red	.300	.850	.305	.065
61205-3†*	61204-3†	22-18	.135 Max.	.018	Silver Plated Brass	Vinyl—Red	.300	.850	.305	.065
42332-1*	60365-1	16-14	.160 Max.	.018	Brass	Vinyl—Blue	.300	.850	.305	.065
42332-2*	60365-2	16-14	.160 Max.	.018	Tin Plated Brass	Vinyl—Blue	.300	.850	.305	.065
60211-1*	60449-1	16-14	.160 Max.	.018	Brass	Vinyl—Red	.300	.850	.305	.065
60211-2*	60449-2	16-14	.160 Max.	.018	Tin Plated Brass	Vinyl—Red	.300	.850	.305	.065
60212-1*	60450-1	16-14	.160 Max.	.018	Brass	Vinyl—Black	.300	.850	.305	.065
60212-2*	60450-2	16-14	.160 Max.	.018	Tin Plated Brass	Vinyl—Black	.300	.850	.305	.065
60213-1*	60451-1	16-14	.160 Max.	.018	Brass	VinylWhite	.300	.850	.305	.065
60213-2*	60451-2	16-14	.160 Max.	.018	Tin Plated Brass	VinylWhite	.300	.850	.305	.065
61171-1†*	61170-1	16-14	.160 Max.	.018	Brass	Vinyl—Blue	.300	.850	.305	.065
61171-2†*	61170-2	16-14	.160 Max.	.018	Tin Plated Brass	Vinyl—Blue	.300	.850	.305	.065
61429-1	61428-1	16-14	.180 Max.	.018	Tin Plated Brass	Vinyl—Blue	.300	.850	.305	.065
42844-1*	60544-1	14-12**	.250 Max.	.018	Tin Plated Brass	Vinyl—Yellow	.300 1	.012	.305	.065
42844-2	60544-2	14-12**	.250 Max.	.018	Tin Plated Phos. Bronze	Vinyl—Yellow	.300 1	.012	.305	.065
61198-1*	61197-1	12-10	.250 Max.	.018	Tin Plated Brass	Vinyl—Yellow	.300 1	.012	.305	.065
61198-2	611972	12-10	.250 Max.	.018	Tin Plated Phos. Bronze	Vinyl—Yellow	.300 1	.012	.305	.065
		10.00		ac 2 2		ter from an laster of			1201	

*Available in tape mounted form.

†Wire stops in transition area.

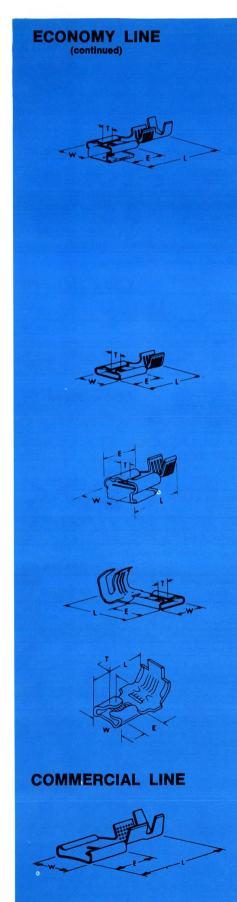
**Max. wire limited to 6,470 circular mil area.



TERMINAL LOOSE PIECE FORM	STRIP FORM	WIRE SIZE		ATION IETER	STOCK THICK- NESS		MAT	ATION ERIAL COLOR	w	L MAX.	E	т
350176-1*	61167-1	• 22-18	.135	Max.	.018	Tin Plated Brass	Vinyl-	-Red	.300	.880	.305	.06
485054-2*	485059-1	• 16-14	.170	Max.	.018	Tin Plated Brass	Vinyl-	-Blue	.300	.930	.305	.06
350671-1†	350670-1†	16-14	.170	Max.	.018	Tin Plated Brass	Vinyl-	-Blue	.300	.930	.305	.0
350563-1*	350562-1	12-10	.250	Max.	.018	Tin Plated Brass	Vinyl-	-Yellow	.300	1.035	.305	.06
• Funnel sl	eeve. *Av	ailable in	tape n	nounted	form.	†.250 x .025 tab fi	it.					
	TION SU			STO	:K	MATERIAL O		(.25	0 x	.032 t	ab 1	fit)
TERMINAL NUMBER	SIZE	DIAMET		THIC	K-	MATERIAL & FINISH	W		L	E		T
42510-1	22-18	.090/.1		.01	5	Brass	.30		50	.305		100
42510-2	22-18	.090/.1		.01		Tin Plated Brass	.30		50	.305		100
42400-1	18-14	.120/.1		.01	_	Brass	.30		50	.305		100
42400-2	18-14	.120/.1	70	.01	6	Tin Plated Brass	.30	0 .7	50	.305		100
NON-IN	SULATIO	N SU	PPO	5/2/2	N .			(.25	0 x	.032 1	ab 1	fit)
TERMINAL NUMBER	WIRE SIZE	INSULAT DIAMET		STOC THIC NES	K-	MATERIAL & FINISH	W		L	E		T
42463-1	18-14			.01		Brass	.30	0 .6	555	.305	.1	100
42463-1 42643-2	18-14 18-14	=			6	Brass Tin Plated Brass	.30		555 555	.305 .305		100
42643-2		ON S	UPP	.01 .01	6			0 .6	555		.1	100
42643-2 FLAG II	18-14	ON SI	ION	.01	6 6 CK			0 .e	555	.305	.1	100
42643-2 FLAG II TERMINAL	18-14 NSULATI WIRE	INSULAT	ION ER	.01 .01 ORT	6 6 CK 	Tin Plated Brass	.30	0 .6 (.25	555 50 X L	.305	.i	fit)
42643-2 FLAG II TERMINAL NUMBER	18-14 NSULATI WIRE SIZE	INSULAT DIAMET	ION ER	.01 .01 ORT STOO THIC	6 6 CK CK- SS 6	Tin Plated Brass MATERIAL & FINISH	.30 W	0 .6 (.25 M	555 50 x L AX.	.305 .032 t	.1 tab 1	100 fit)
### ### ##############################	NSULATI WIRE SIZE 18-12	.110/.2	ION ER	ORT STOC THIC NES	6 6 CK CK- SS 6	Tin Plated Brass MATERIAL & FINISH Brass	.30 W	(.25 M	555 50 x L Ax. 570 570	.305 .032 t E	.1 tab 1	fit) T
### ### ##############################	18-14 NSULATI WIRE SIZE 18-12 18-12	.110/.2	ION ER 210 210 T	ORT STOC THIC NES	6 6 6 6 6 6 6 6 6 6 6 6 6 6 6 6 6 6 6	Tin Plated Brass MATERIAL & FINISH Brass	.30 W	(.25 M	555 50 x L Ax. 570 570	.305 .032 t E .305 .305	.1 tab 1	fit) T
FLAG II TERMINAL NUMBER 42511-1 42511-2 INSULA TERMINAL	NSULATI WIRE SIZE 18-12 18-12 TION SU	INSULAT DIAMET .110/.2 .110/.2 JPPOR	100 100 T	ORT STOO NES .01 .01	6 6 6 6 6 CK	MATERIAL & FINISH Brass Tin Plated Brass MATERIAL & Brass	.30 W .30	(.25 M 0 .60 0 .60	50 x L Ax. 570 570	.305 .032 1 E .305 .305	tab f	fit) T
FLAG II TERMINAL NUMBER 42511-1 42511-2 INSULA TERMINAL NUMBER	NSULATI WIRE SIZE 18-12 18-12 TION SU WIRE SIZE	INSULAT DIAMET .110/.2 .110/.2 JPPOR INSULAT DIAMET	ION ER 210 210 T ION ER	ORT STOCK NES .01 .01 STOCK THICK NES	6 6 6 6 CK	MATERIAL & FINISH Brass Tin Plated Brass MATERIAL & FINISH	.30 W .30	0 .6 (.25 M 0 .6 0 .6 (.25	50 x Lax. 570 570	.305 .032 1 E .305 .305	.i	fit) T 100 100 fit) T
42643-2 FLAG II TERMINAL NUMBER 42511-1 42511-2 NSULA TERMINAL NUMBER 61202-1	NSULATI WIRE SIZE 18-12 18-12 TION SU WIRE SIZE 26-22	INSULAT DIAMET .110/.2 .110/.2 JPPOR INSULAT DIAMET .040/.0	10N ER 10 10 T ION ER 060	.01 .01 ORT STOC NES .01 .01 STOC THIC NES .01 .01	6 6 6 6 6 6 6 6	MATERIAL & FINISH Brass Tin Plated Brass MATERIAL & FINISH Brass	.30 W .30 .30	(.25 M 0 .6 0 .6 (.25	555 50 x L 570 570 570 X L	.305 .032 1 E .305 .305 .032 1 E	.i	fit) T 100 fit) T 1100
42643-2 FLAG II TERMINAL NUMBER 42511-1 42511-2 NSULA TERMINAL NUMBER 61202-1 61202-2	18-14 NSULATI WIRE SIZE 18-12 18-12 TION SU WIRE SIZE 26-22 26-22	INSULAT DIAMET .110/.2 .110/.2 .110/.2 JPPOR INSULAT DIAMET .040/.0 .040/.0	100 110 110 110 110 110 110 110 110 110	.01 .01 ORT STOO NES .01 .01 STOO THIC NES .01 .01 .01	6 6 6 6 6 6 6 6 6	MATERIAL & FINISH Brass Tin Plated Brass MATERIAL & FINISH Brass Tin Plated Brass	.30 W .30 .30	(.25 M 0 .6 0 .6 (.25 0 .7	555 50 x L 570 570 570 570 570	.305 .032 1 E .305 .305 .305 .032 1 E .305	.1 tab 1	fit) T 100 1100 T 1100 1110
42643-2 FLAG II TERMINAL NUMBER 42511-1 42511-2 NSULA TERMINAL NUMBER 61202-1 61202-2 42743-1 42743-2 42660-1	18-14 NSULATI WIRE SIZE 18-12 18-12 TION SU WIRE SIZE 26-22 26-22 22-18 22-18 18-14	INSULAT DIAMET .110/.2 .110/.2 .110/.2 JPPOR INSULAT DIAMET .040/.0 .040/.0 .090/.1 .120/.1	100 ER 110 ION ER 160 160 130 130 130 170	.01 .01 STOOTHIC NES .01 .01 STOOTHIC NES .01 .01 .01 .01 .01	6 6 6 6 6 6 6 6	MATERIAL & FINISH Brass Tin Plated Brass MATERIAL & FINISH Brass Tin Plated Brass Brass Tin Plated Brass Brass Tin Plated Brass Brass Brass Brass Brass Brass	.30 .30 .30 .30 .30 .30 .30	(.25 M 0 .6 0 .6 (.25	555 X L AX	.305 .032 1 E .305 .305 .032 1 E .305 .305 .305 .305 .305	.:	fit) T 100 fit) T 110 110 110
### ### ### ### ### ### ### ### ### ##	18-14 NSULATI WIRE SIZE 18-12 18-12 TION SU WIRE SIZE 26-22 26-22 22-18 22-18 18-14 18-14	INSULAT DIAMET .110/.2 .110/.2 .110/.2 JPPOR INSULAT DIAMET .040/.0 .040/.0 .090/.1 .120/.1 .120/.1	100 ER 210 210 210 210 210 210 210 210 210 210	.01 .01 STOOTH S	6 6 6 6 6 6 6 6 6 6 6 6 6 6 6 6 6 6 6	MATERIAL & FINISH Brass Tin Plated Brass MATERIAL & FINISH Brass Tin Plated Brass	.30 .30 .30 .30 .30 .30 .30 .30	(.25 M0 .60 0 .60 (.25 0 .70 0 .70 0 .70 0 .70 0 .70 0 .70	60 x LAX. 670 670 575 555 555 755 755	.305 .032 1 E .305 .032 1 E .305 .032 1 E .305 .305 .305 .305 .305	.:	T 1100 1110 1110 11110 1111111111111111
### ### ### ### ### ### ### ### ### ##	18-14 NSULATI WIRE SIZE 18-12 18-12 TION SU WIRE SIZE 26-22 26-22 22-18 22-18 18-14	INSULAT DIAMET .110/.2 .110/.2 .110/.2 JPPOR INSULAT DIAMET .040/.0 .040/.0 .090/.1 .120/.1	100 T T 100 ER 100 100 100 100 100 100 100 100 100 10	.01 .01 STOOTHIC NES .01 .01 STOOTHIC NES .01 .01 .01 .01 .01	6 6 6 6 6 6 6 6 6 6 6 6 6 6 6 6 6 6 6	MATERIAL & FINISH Brass Tin Plated Brass MATERIAL & FINISH Brass Tin Plated Brass Brass Tin Plated Brass Brass Tin Plated Brass Brass Brass Brass Brass Brass	.30 .30 .30 .30 .30 .30 .30	(.25 MO .6 0 .6 0 .7 0 .7 0 .7 0 .7 0 .7 0 .7 0 .7 0 .7 0 .7 0 .7	555 X L AX	.305 .032 1 E .305 .305 .032 1 E .305 .305 .305 .305 .305	atab 1	fit) T 100 fit) T 110 110 110 1110 1110

250

Series Receptacles



(Receptad		PPORT Tab Combin	ation)		(.250 x .032 tab fit)				
TERMINAL NUMBER	WIRE SIZE	INSULATION DIAMETER	STOCK THICK- NESS	MATERIAL & FINISH	w	L	E	т	
61725-1	22-18	060/100	.0155	D	200	770	205		
61988-1*	22-18	.060/.100	.0155	Brass	.300	.770	.305	.115	
61725-2	22-18	060/100	0155	Ti- Distant Day	200	770	205		
61988-2*	22-18	.060/.100	.0155	Tin Plated Brass	.300	.770	.305	.115	
42741-1	18-14	.120/.170	.0155	D	200	770			
61944-1*	16-14	.120/.170	.0155	Brass	.300	.770	.305	.115	
42741-2	18-14	.120/.170	.0155	Tie Distant Dunce	200	770	205		
61944-2*	18-14	.120/.170	.0155	Tin Plated Brass	.300	.770	.305	.115	
42741-4	18-14	100/170	0155	D T' . D	200	770	005		
61944-3*	16-14	.120/.170	.0155	Pre-Tin Brass	.300	.770	.305	.115	
62109-1	18-14	.120/.170	.032/.016**	Brass	.300	.770	.305	.125	
62109-2	18-14	.120/.170	.032/.016**	Tin Plated Brass	.300	.770	.305	.125	
62049-1	14.10	150 / 000	0155		200	770			
62253-1*	14-10	.150/.200	.0155	Brass	.300	.770	.305	.115	
62049-2	14.10	150 / 200	0155	Ti- District Disease	200	770	205		
62253-2*	14-10	.150/.200	.0155	Tin Plated Brass	.300	.770	.305	.115	

*Reverse Reel for Miniature Applicator. **Dual

^{**}Dual thickness.

NON-INSU	LATION S		(.250 x .032 tab fit)					
TERMINAL NUMBER	WIRE SIZE	INSULATION DIAMETER	STOCK THICK- NESS	MATERIAL & FINISH	w	L	E	T
42845-1	18-14		.016	Brass	.300	.595	.305	.115
42845-2	18.14		016	Tin Plated Brass	300	505	305	115

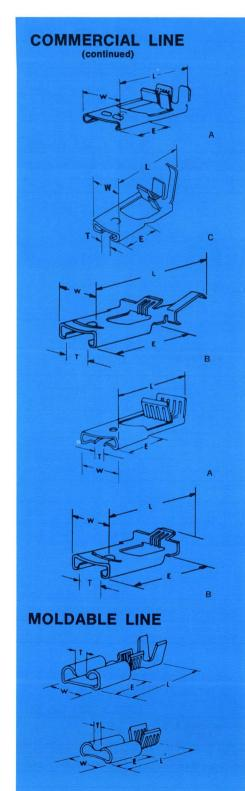
(Receptac	le and Tab	(.250 x .032 tab fit)						
TERMINAL NUMBER	WIRE SIZE	INSULATION DIAMETER	STOCK THICK- NESS	MATERIAL & FINISH	W	L	E	т
60879-1	18-14		.0155	Pre-Tin Brass	.300	.610	.305	.115
62276-1*	10-14		.0155	Pre-Till Brass	.300	.010	.305	.115
62068-1*	14-10		.0155	Pre-Tin Brass	.300	.610	.305	.115
62400-1	14-10	-	.0155	Pre-Tin Brass	.300	.610	.305	.115

^{*}Reverse Reel for Miniature Applicator.

FLAG INS	ULATION S	SUPPORT			(.250	x .032	tab	fit)
TERMINAL NUMBER	WIRE SIZE	INSULATION DIAMETER	STOCK THICK- NESS	MATERIAL & FINISH	w	MAX.	E	T
42742-1	18-12	.110/.210	.016	Brass	.300	.670	.305	.115
42742-2	18-12	.110/.210	.016	Tin Plated Brass	.300	.670	.305	.115
42742-3	18-12	.110/.210	.016	Pre-Tin Brass	.300	.670	.305	.115

FLAG NO	N-INSULATION	ON SUPPO	RT		(.250	x .032	tab	fit)
TERMINAL NUMBER	WIRE SIZE	INSULATION DIAMETER	STOCK THICK- NESS	MATERIÂL & Finish	W	L MAX.	E	т
61177-1*	18-12		.016	Brass	.300	.670	.305	.115
61177-2*	18-12	_	.016	Pre-Tin Brass	.300	.670	.305	.115
61177-3**	18-12	_	.016	Pre-Tin Brass	.300	.670	.305	.115
61177-4*	18-12	_	.016	Silver Plated Brass	.300	.670	.305	.115
62011-1†	12-10 or (2) 14	_	.016	Brass	.300	.670	.305	.115
62011-2†	12-10 or (2) 14	_	.016	Tin Plated Brass	.300	.670	.305	.115
62091-1†	18-12	_	.016	Brass	.300	.670	.305	.115
62091-2†	18-12	_	.016	Pre-Tin Brass	.300	.670	.305	.115

INSULATIO	N SUPPO	RT		ï	(.250	x .Q3	2 tab	fit)
TERMINAL NUMBER	WIRE SIZE	INSULATION DIAMETER	STOCK THICK- NESS	MATERIAL & FINISH	w	L	E	T
61230-1	24-20	.040/.060	.016	Tin Plated Brass	.290	.690	.280	_
60398-1	18-14	.120/.170	.016	Brass	.290	.690	.280	_
60398-2	18-14	.120/.170	.016	Tin Plated Brass	.290	.690	.280	—



	JOLA	1014 3	UPPORT	OTOOY		(.250	X .00		
TERMINAL NUMBER	STYLE	WIRE SIZE	INSULATION DIAMETER	STOCK THICK- NESS	MATERIAL & FINISH	W	L	E	T
60736-1	Α	24-20	.048/.078	.016	Brass	.290	.510	.225	_
60736-2	Α	24-20	.048/.078	.016	Tin Plated Brass	.290	.510	.225	_
60314-1	Α	22-18	.090/.130	.016	Brass	.290	.545	.225	_
60314-2	Α	22-18	.090/.130	.016	Tin Plated Brass	.290	.545	.225	_
60290-1	Α	18-14	.090/.140	.016	Brass	.290	.545	.225	_
60290-2	Α	18-14	.090/.140	.016	Tin Plated Brass	.290	.545	.225	_
60455-1*	Α	18-14	.090/.140	.016	Brass	.290	.545	.225	_
60455-2*	Α	18-14	.090/.140	.016	Tin Plated Brass	.290	.545	.225	_
60471-1	Α	18-14	.140/.190	.016	Brass	.290	.615	.225	_
60471-2	Α	18-14	.140/.190	.016	Tin Plated Brass	.290	.615	.225	_
60472-1*	Α	18-14	.140/.190	.016	Brass	.290	.615	.225	_
60472-2*	Α	18-14	.140/.190	.016	Tin Plated Brass	.290	.615	.225	_
60923-1*	Α	18-14	.090/.140	.016	Brass	.290	.545	.225	_
60923-2*	Α	18-14	.090/.140	.016	Tin Plated Brass	.290	.545	.255	_
61235-1*	Α	18-14	.090/.140	.016	Brass	.300	.545	.255	.06
61235-2*	Α	18-14	.090/.140	.016	Tin Plated Brass	.300	.545	.225	.06
52351-1	С	18-14	.110/.170	.016	Tin Plated Brass	.300	.650	.225	.06
62051-1	В	18-14	.110/.170	.016	Brass	.295	.490	.280	.17 Mi
62051-2	В	18-14	.110/.170	.016	Pre-Tin Brass	.295	.490	.280	.1 M

FLAG	NON	-INSULATION SUPI	PORT		(.	250	x .03	2 tab	fit)
TERMINAL NUMBER	STYLE	WIRE SIZE	INSULATION DIAMETER	STOCK THICK- NESS	MATERIAL & FINISH	w	L	E	т
60895-1	Α	18-14	_	.018	Nickel Plated Steel	.300	.584	.225	.065
60895-2	Α	18-14	_	.018	Brass	.300	.584	.225	.065
60895-3	Α	18-14	_	.018	Tin Plated Brass	.300	.584	.225	.065
60960-1	Α	· 12-10 Stranded or Solid	_	.018	Nickel Plated Steel	.300	.610	.225	.065
60960-2	Α	2 #12 Stranded only	_	.018	Brass	.300	.610	.225	.065
60960-3	Α	2 #14 Stranded or Solid	_	.018	Tin Plated Brass	.300	.610	.225	.065
62042-1	В	18-14	_	.016	Brass	.295	.492	.280	.170 Min.
62042-2	В	18-14		.016	Pre-Tin Brass	295	492	280	.170

INSULATI	ON SUP		(.250	x .03	2 tab	fit)		
TERMINAL NUMBER	WIRE SIZE	INSULATION DIAMETER	STOCK THICK- NESS	MATERIAL & FINISH	w	L	E	т
60488-1*	18-14	.120/.170	.016	Brass	.300	.750	.305	.115
60650-1	18-14	.120/.170	.016	Brass	.300	.750	.305	.100
60650-2	18-14	.120/.170	.016	Tin Plated Brass	.300	.750	.305	.100

*Economy Receptacle


NON-INSU	JLATION	SUPPORT			(.250	c .03	2 tab	fit)	
TERMINAL NUMBER	WIRE SIZE	INSULATION DIAMETER	STOCK THICK- NESS	MATERIAL & FINISH	w	L	E	T	
60938-1	18.14		016	Brass	300	655	305	100	



FLAG INS	SULATIO	N SUPPORT	•		(.250	x .03	2 tal	o fit)
TERMINAL NUMBER	WIRE SIZE	INSULATION DIAMETER	STOCK THICK- NESS	MATERIAL & FINISH	w	MAX.	E	T
60645-1	18-12	.110/.210	.018	Brass	.300	.670	.305	.060
60645-2	18-12	.110/.210	.018	Tin Plated Brass	.300	.670	.305	.060
60641-1	18-12	.110/.210	.016	Brass	.300	.670	.305	.100
60641-2	18-12	.110/.210	.016	Tin Plated Brass	.300	.670	.305	.100

FLAG NO	N-INSUL	ATION SUPP	PORT		(.250	x .03	2 tab	fit)
TERMINAL NUMBER	WIRE SIZE	INSULATION DIAMETER	STOCK THICK- NESS	MATERIAL & FINISH	w	L	E	T
61999-1	18-12		.016	Brass	.300	.670	.305	.115

^{*}Note: Core pins available from AMP to fit the above terminals.





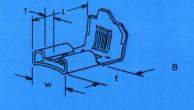
INSULA	TION SU	PPORT			(.250	x .03	2 tab	fit)
TERMINAL NUMBER	WIRE SIZE	INSULATION DIAMETER	STOCK THICK- NESS	MATERIAL & FINISH	w	L	E	т
41773	18-14	.120/.170	.018	Phos. Bronze**	.318	.750	.305	.120
41774	18-14	.120/.170	.018	Tin Plated Phos. Bronze**	.318	.750	.305	.120
41775	18-14	.120/.170	.018	Silver Plated Phos. Bronze**	.318	.750	.305	.120
41831	18-14	.120/.170	.018	Brass*	.318	.750	.305	.120
41832	18-14	.120/.170	.018	Tin Plated Brass*	.318	.750	.305	.120
42383-1	16-12 or (2) 18	.210/.265 or (2) .120 Max.	.018	Phos. Bronze**	.318	.822	.305	.120
42383-2	16-12 or (2) 18	.210/.265 or (2) .120 Max.	.018	Tin Plated Phos. Bronze**	.318	.822	.305	.120
41797	16-12 or (2) 18	.210/.265 or (2) .120 Max.	.018	Brass*	.318	.822	.305	.120
41798	16-12 or (2) 18	.210/.265 or (2) .120 Max.	.018	Tin Plated Brass*	.318	.822	.305	.120
42437-1	14-10	.150/.200	.018	Brass*	.318	.770	.305	.120
42437-2	14-10	.150/.200	.018	Tin Plated Brass*	.318	.770	.305	.120
42437-3	14-10	.150/.200	.018	Silver Plated Brass*	.318	.770	.305	.120
42437-4	14-10	.150/.200	.018	Phos. Bronze**	.318	.770	.305	.120
42437-5	14-10	.150/.200	.018	Tin Plated Phos. Bronze**	.318	.770	.305	.120
42437-6	14-10	.150/.200	.018	Silver Plated Phos. Bronze**	.318	.770	.305	.120

W

TERMINAL NUMBER	WIRE SIZE	INSULATION DIAMETER	STOCK THICK- NESS	MATERIAL & FINISH	w	L	E	т
41795	18-14	_	.018	Brass*	.318	.655	.305	.120
41796	18-14	_	.018	Tin Plated Brass*	.318	.655	.305	.120

Flag FASTON Receptacles for Hermetic Header Tabs





TERMINAL Number	STYLE	WIRE SIZE	INSULATION DIAMETER	STOCK THICK- NESS		W	MAX.	E	T
41799	Α	18-12	.110/.210	.018	Phos. Bronze**	.318	.670	.305	.120
41800	Α	18-12	.110/.210	.018	Tin Plated Phos. Bronze**	.318	.670	.305	.120
42041	Α	18-12	.110/.210	.018	Silver Plated Phos. Bronze**	.318	.670	.305	.120
41801	Α	18-12	.110/.210	.018	Brass*	.318	.670	.305	.120
41802	Α	18-12	.110/.210	.018	Tin Plated Brass*	.318	.670	.305	.120
42563-1	Α	12-10 AWG. lim. to 9,600 CMA Max.	.110/.210	.018	Brass*	.318	.670	.305	.120
42563-2	Α	12-10 AWG. lim. to 9,600 CMA Max.	.110/.210	.018	Tin Plated Brass*	.318	.670	.305	.120
42563-3	Α	12-10 AWG. lim. to 9,600 CMA Max.	.110/.210	.018	Silver Plated Brass*	.318	.670	.305	.120
42563-4	Α	12-10 AWG. lim. to 9,600 CMA Max.	.110/.210	.018	Phos. Bronze**	.318	.670	.305	.120
42563-5	Α	12-10 AWG. lim. to 9,600 CMA Max.	.110/.210	.018	Tin Plated Phos. Bronze**	.318	.670	.305	.120
42563-7	Α	12-10 AWG lim. to 9,600 CMA Max.	.110/.210	.018	Silver Plated Phos. Bronze**	.318	.670	.305	.120
42563-6	Α	12-10 or 6,000- 10,600	.110/.210	.018	Silver Plated Phos. Bronze**	.318	.670	.305	.120
42563-8	Α	12-10 or 6,000- 10,600	.110/.210	.018	Tin Plated Phos. Bronze**	.318	.670	.305	.12
60274-1***	Α	18-12	.110/.210	.018	Phos. Bronze	.318	.670	.305	.12
60274-2***	Α	18-12	.110/.210	.018	Tin Phos. Bronze	.318	.670	.305	.12
60274-3***	Α	18-12	.110/.210	.018	Silver Phos. Bronze	.318	.670	.305	.12
60274-4***	Α	18-12	.110/.210	.018	Tin Plated Brass	.318	.670	.305	.120
60851-1	Α	12-10 or 6,000- 10,600	.110/.210	.018	Tin Plated Brass*	.318	.670	.305	.12
60851-2	Α	12-10 or 6,000 or 10.600	.110/.210	.018	Silver Plated Brass*	.318	.670	.305	.12

^{*}Recommended for external use only.
***Left hand for internal or external.

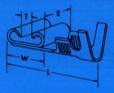
I. †Reverse Reel.

FLAG NON-INSULATION SUPPORT

TERMINAL NUMBER	STYLE	WIRE	INSULATION DIAMETER	STOCK THICK-	MATERIAL & FINISH	w	L MAX.	Е	т
62056-1*	В	18-12		.018	Phos. Bronze Silver*	.318	.670	.305	.120
62056-2**†	В	18-12		.018	Phos. Bronze Silver**	.318	.670	.305	.120
62056-3*†	В	18-12		.018	Tin Brass	.318	.670	.305	.120
62056-4**	В	18-12		.018	Tin Brass	.318	.670	.305	.120
					Silver Plated Phos.	10.00.00			
62057-1*	В	12-10	_	.018	Bronze	.318	.670	.305	.120
62057-3*	В	12-10	_	.018	Tin Plated Brass	.318	.670	.305	.120

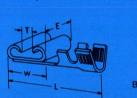
^{**}For internal or external use.

Reversible Flag FASTON Receptacles



Reversible Flag FASTON Receptacles for Hermetic Header Tabs





AMPLIVAR FASTON Receptacles (For use with magnet wire)



INSULATION SUPPORT — STRAIGHT END FEED (.250 x .032 tab f									
TERMINAL NUMBER	WIRE SIZE	INSULATION DIAMETER	STOCK THICK- NESS	MATERIAL & FINISH	w	L	E	т	
60764-1	18-14	.170/.220	.016	Brass	.318	.710	.305	.120	
60764-2	18-14	.170/.220	.016	Tin Plated Brass	.318	.710	.305	.120	
62014-1	18-14	.150/.190	.016	Brass	.318	.710	.305	.120	
62048-1	18-14	.090/.130	.016	Brass	.318	.710	.305	.120	
62048-2	18-14	.090/.130	.016	Tin Plated Brass	.318	.710	.305	.120	

INSULAT	TION S	SUPPO	RT — SIDI	E FEED		(.250	x .03	2 tab	fit)
TERMINAL NUMBER	STYLE	WIRE SIZE	INSULATION DIAMETER	STOCK THICK- NESS	MATERIAL & FINISH	w	L	E	T
60873-1	Α	16-12	.130/.170	.018	Tin Plated Phos. Bronze**	.318	.355	.305	.120
60873-2	Α	16-12	.130/.170	.018	Silver Plated Phos. Bronze**	.318	.355	.305	.120
61188-1†	В	16-12	.130/.170	.018	Tin Plated Phos. Bronze**	.318	.640	.305	.120
61188-2†	В	16-12	.130/.170	.018	Silver Plated Phos. Bronze**	.318	.640	.305	.120
61536*†	В	12-10	.200/.300	.016	Nickel Plated Steel	.300	.925	.305	.065
61537=†	В	16-12	.120/.170	.016	Nickel Plated Steel	.300	.640	.305	.065
60886-1†	Α	12-10	.130/.170	.018	Tin Plated Phos. Bronze**	.318	.355	.305	.120
60886-2†	Α	12-10	.130/.170	.018	Silver Plated Phos. Bronze**	.318	.355	.305	.120
61187-1†	В	12-10	.130/.170	.018	Tin Plated Phos. Bronze**	.318	.680	.305	.120
61187-2†	В	12-10	.130/.170	.018	Silver Plated Phos. Bronze	.318	.680	.305	.120
61188-3†	В	16-12	.130/.170	.018	Tin Plated Brass*	.318	.640	.305	.120

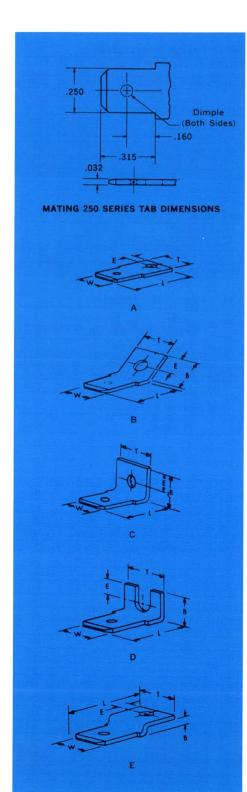
*For external use only.

**For internal or external use.

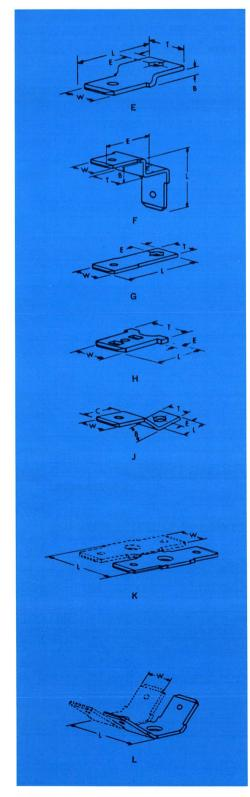
■Not Hermetic.

†Bent 180° in applicator.

INSULATI	ON SUPPO	ORT		(.250 x .	.032 tal	o fit)
TERMINAL NUMBER	WIRE SIZE	INSULATION DIAMETER	STOCK THICK- NESS	MATERIAL & FINISH	w	L	E
60863-1 60863-2	23-19 or 24-26 doubled	.050/.080 or (2) .050 side by side	.016 .016	Brass Tin Plated Brass	290	.755	.280
60384-1	20-16 or (2) 23 or (2) 20	.100/.140 or (2) .060 max.	.016	Brass	.290	.690	.280
60384-2	20-16 or (2) 23 or (2) 20	.100/.140 or (2) .060 max.	.016	Tin Plated Brass	.290	.690	.280
60385-1	18-14 or (2) 17	.120/.170 or (2) .080 max.	.016	Brass	.290	.690	.280
60385-2	18-14 or (2) 17	.120/.170 or (2) .080 max.	.016	Tin Plated Brass	.290	.690	.280



	.000 .00			250" Series Fasto		-			
TERMINAL Number	STYLE	STUD DIAMETER	THICK- NESS	MATERIAL & FINISH	В	W	L	E	T
41407	Α	.097	.032	Brass	_	.250	.635	.092	.295
41489	Α	.097	.032	Tin Plated Brass	_	.250	.635	.092	.295
41972	Α	None	.032	Brass	_	.250	.635	_	.295
41973	Α	None	.032	Tin Plated Brass	_	.250	.635	_	.295
60588-1	Α	.145	.032	Brass		.250	.635	.125	.295
42808-1	Α	.177	.032	Brass	_	.250	.635	.125	.295
42808-2	Α	.177	.032	Tin Plated Brass		.250	.635	.125	.295
42559-1	Α	None	.032	Nickel Plated Steel		.250	.635	_	.295
42559-3	Α	.177	.032	Nickel Plated Steel	_	.250	.635	.125	.295
61609-1	Α	None	.032	Nickel Plated Steel	_	.250	.500	_	.295
62102-1	Α	.130	.032	Tin Plated Brass		.250	.715	.170	.295
62296-1	A	.104	.032	Tin Plated Brass		.250	.715	.170	.295
61176-1	В	V = 2			050				
42822-1	B B	.110	.032	Brass	.250	.250	.380	.092	.295
42822-1		.130	.032	Brass	.300	.250	.400	.170	.295
42822-2	B	.130	.032	Tin Plated Brass	.300	.250	.400	.170	.295
42822-4		.130	.032	Silver Plated Brass	.300	.250	.400	.170	.295
200	В	.145	.032	Tin Plated Brass	.300	.250	.400	.170	.295
60297-1	В	None	.032	Brass	.300	.250	.400		.295
60297-2	В	None	.032	Tin Plated Brass	.300	.250	.400		.295
50465-1	B	.171	.032	Brass	.330	.250	.375	,170	.295
50465-2	B	.171	.032	Tin Plated Brass	.330	.250	.375	.170	.295
51365-1	B B**	.203	.032	Tin Plated Brass	.330	.250	.375	.170	.295
51321-1		.130	.032	Tin Plated Brass	.245	.250		.125	.295
51499-1	В	.197	.032	Tin Plated Brass	.331	.250	.375	.170	.295
51499-2	В	.197	.032	Brass	.331	.250	.375	.170	.295
62255-1	В	.182	.032	Tin Plated Brass	.330	.250	.375	.170	.295
52238-1	С	.094	.032	Brass	.245	.250	.656	.125	.280
11204	С	.097	.032	Tin Plated Brass	.250	.250	.440	.093	.295
41339	С	.097	.032	Brass	.250	.250	.440	.093	.295
50565-1	С	.097	.032	Silver Plated Brass	.250	.250	.440	.093	.295
50871-1	С	None	.032	Tin Plated Brass	.250	.250	.440		.295
51570-1	С	.145	.032	Brass	.250	.250	.440	.093	.295
51570-2	С	.145	.032	Tin Plated Brass	.250	.250	.440	.093	.295
12117-1	С	.130	.032	Brass	.270	.250	.440	.110	.295
12117-2	С	.130	.032	Tin Plated Brass	.270	.250	.440	.110	.295
12095-0	С	.130	.032	Brass	.330	.250	.440	.170	.295
12095-1	С	.130	.032	Tin Plated Brass	.330	.250	.440	.170	.295
51973-1	С	.145	.032	Tin Plated Brass	.330	.250	.440	.170	.295
51247-1	C**	.130	.032	Brass	.245	.250	.415	.125	.295
51247-2	C**	.130	.032	Tin Plated Brass	.245	.250	.415	.125	.295
51982	С	.128	.032	Brass	.250	.250	.440	.093	.295
12214-1	С	.171	.032	Brass	.330	.250	.440	.170	.295
12214-2	С	.171	.032	Tin Plated Brass	.330	.250	.440	.170	.295
2314-1	С	.171	.032	Nickel Plated Steel	.343	.250	.656	.125	.280
1398	D	.125	.032	Brass	.235	.250	.440	.125	.295
1401	D	.125	.032	Tin Plated Brass	.235	.250	.440	.125	.295
2166-1	D	.171	.032	Brass	.333	.250	.440	.170	.295
2010	E	.097	.032	Brass	.068	.250	.615	.093	.295
1347	E	.097	.032	Tin Plated Brass	.068	.250	.615	.093	.295
2506-1	E	.130	.032	Brass	.068	.250	.615	.093	.295



TABS Th	TABS These tabs mate with all "250" Series Faston Receptacles										
TERMINAL NUMBER	STYLE	STUD DIAMETER	THICK- NESS	MATERIAL & FINISH	В	w	L	E	T		
42506-2	E	.130	.032	Tin Plated Brass	.068	.250	.615	.093	.295		
61246-1	E**	.130	.032	Brass	.068	.250	.615	.125	.295		
61246-2	E**	.130	.032	Tin Plated Brass	.068	.250	.615	.125	.295		
60145-1	E	.140	.032	Brass	.068	.250	.615	.093	.295		
60145-2	E	.140	.032	Tin Plated Brass	.068	.250	.615	.093	.295		
60298-1	E	None	.032	Tin Plated Brass	.068	.250	.615	_	.295		
60298-2	Ε	None	.032	Brass	.068	.250	.615	_	.295		
41857	F	.107	.032	Brass	.180	.250	.655	.470	.317		
41954	F	.107	.032	Tin Plated Brass	.180	.250	.655	.470	.317		
42042-0	G	.116	.032	Brass	_	.250	.760	.125	.230		
42042-1	G	.116	.032	Tin Plated Brass	_	.250	.760	.125	.230		
61510-1	G	None	.032	Nickel Plated Steel	_	.250	.760	_	.230		
42102-2*	Н	None	.032	Tin Plated Steel	_	.250	.375	.062	.312		
42102-3*	Н	None	.032	Silver Plated Steel	 ,	.250	.375	.062	.312		
42102-4*	Н	None	.032	Nickel Plated Steel		.250	.375	.062	.312		

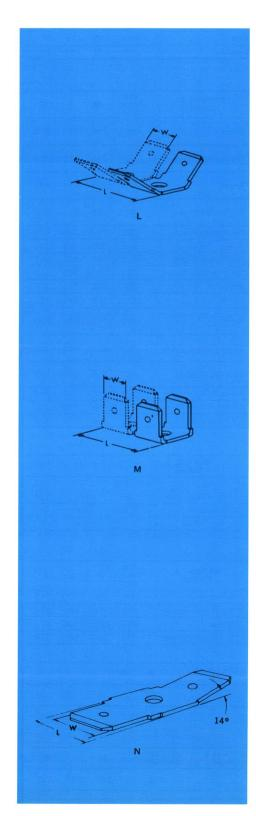
*Also available in strip equivalent. **Anti-rotation feature.

TABS These tabs mate with all "250" Series Faston Receptacles

TERMINAL NUMBER	STYLE	STUD DIAMETER	THICK- NESS	MATERIAL & FINISH	В	w	L	С	E	T
41399	J	.116	.032	Brass	.171	.250	.250	.312	.125	.230
41400	J	.116	.032	Tin Plated Brass	.171	.250	.250	.312	.125	.230
42484-1	J	.135	.032	Brass	.171	.250	.250	.312	.125	.230
42484-2	J	.135	.032	Tin Plated Brass	.171	.250	.250	.312	.125	.230
62078-1	J	.145	.032	Tin Plated Brass	.171	.250	.250	.312	.125	.230

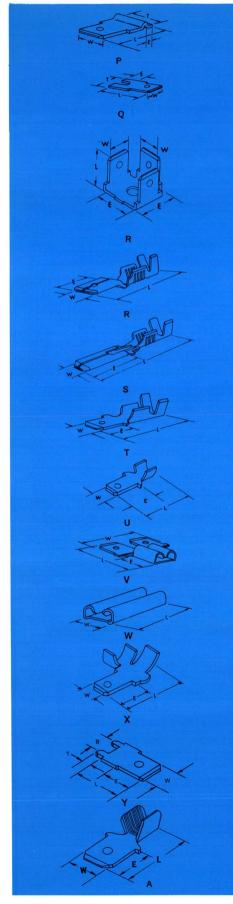
TABS These tabs mate with all "250" Series Faston Receptacles

IADS IIIC	SC Lans	mate w	itii aii 25	o ociic	a raston neceptae	,,,,,,,,,,,,,,,,,,,,,,,,,,,,,,,,,,,,,,,	
TERMINAL NUMBER	PAIRS	STYLE	STUD DIAMETER	THICK- NESS	MATERIAL & FINISH	w	L
42624-1†	_	K	.097	.032	Brass	.250	
42624-2†	-	K	.097	.032	Tin Plated Brass	.250	_
42206-1†	_	K	.130	.032	Brass	.250	
42206-2†	_	K	.130	.032	Tin Plated Brass	.250	
41284*	1	K	.130	.032	Brass	.250	.315
41285*	2	K	.130	.032	Brass	.250	.690
41286*	3	K	.130	.032	Brass	.250	1.065
41368*	4	K	.130	.032	Brass	.250	1.440
41474**	1	K	.130	.032	Tin Plated Brass	.250	.315
41475**	2	К	.130	.032	Tin Plated Brass	.250	.690
41476**	3	К	.130	.032	Tin Plated Brass	.250	1.065
41483**	4	К	.130	.032	Tin Plated Brass	.250	1.440
41483-1**	7	К	.130	.032	Tin Plated Brass	.250	2.560
60223-1	1	К	.130	.032	Silver Plated Brass	.250	.315
41613	1	К	.171	.032	Brass	.250	.315
41614	2	К	.171	.032	Brass	.250	.690
41615	3	К	.171	.032	Brass	.250	1.065
41622	4	К	.171	.032	Brass	.250	1.440
61349-1	1	K	.187	.032	Brass	.250	.315
61349-2	1	К	.187	.032	Tin Plated Brass	.250	.315
61691-1	1	К	.152	.032	Brass	:250	.315
41287	1	L	.130	.032	Brass	.250	.315
41288	2	L	.130	.032	Brass	.250	.690
41289	3	L	.130	.032	Brass	.250	1.065
41369	4	L	.130	.032	Brass	.250	1.440
41477	1	L	.130	.032	Tin Plated Brass	.250	.315
41478	2	L	.130	.032	Tin Plated Brass	.250	.690



TERMINAL NUMBER 41479 41484	PAIRS		STUD	THICK-	MATERIAL &		-
		STYLE	DIAMETER	NESS	FINISH	W	L
41484	3	L	.130	.032	Tin Plated Brass	.250	1.065
	4	L	.130	.032	Tin Plated Brass	.250	1.440
41616	1	L	.171	.032	Brass	.250	.315
41617	2	L	.171	.032	Brass	.250	.690
41618	3	L	.171	.032	Brass	.250	1.065
41623	4	L	.171	.032	Brass	.250	1.440
12577-1	1	L	.171	.032	Tin Plated Brass	.250	.315
41616-1	1	L	.171	.032	Silver Plated Brass	.250	.315
42784-1	1	L	.130	.032	Steel	.250	.315
42784-2	1	L	.130	.032	Tin Plated Steel	.250	.315
12784-3	1	L	.130	.032	Nickel Plated Steel	.250	.315
12194-1	1	L	.171	.032	Nickel Plated Steel	.250	.315
12194-2	2	L	.171	.032	Nickel Plated Steel	.250	.690
12194-3	3	L	.171	.032	Nickel Plated Steel	.250	1.065
60134-1	1	L	.171	.032	Steel	.250	.315
50080-1	1	М	.097	.032	Brass	.250	.315
62004-1†††	1	М	.097	.032	Brass	.250	.315
52070-1†††	1	М	.130	.032	Brass	.250	.315
52070-2†††	1	M	.130	.032	Tin Plated Brass	.250	.315
50914-1	2	М	.097	.032	Brass	.250	.690
50080-2	1	М	.097	.032	Tin Plated Brass	.250	.315
11290	1	М	.130	.032	Brass	.250	.315
11291	2	М	.130	.032	Brass	.250	.690
41292	3	M	.130	.032	Brass	.250	1.065
11370	4	М	.130	.032	Brass	.250	1.440
42114-3	5	М	.130	.032	Brass	.250	1.815
42114-5	6	М	.130	.032	Brass	.250	2.190
41707	7	M	.130	.032	Brass	.250	2.565
41708	9	M	.130	.032	Brass	.250	3.315
42114-1	12	M	.130	.032	Brass	.250	4.440
41480***	1	M	.130	.032	Tin Plated Brass	.250	.315
41481***	2	M	.130	.032	Tin Plated Brass	.250	.690
41482***	3	M	.130	.032	Tin Plated Brass	.250	1.065
41485***	4	M	.130	.032	Tin Plated Brass	.250	1.440
42115-3***	5	M	.130	.032	Tin Plated Brass	.250	1.875
42115-5***	6	M	.130	.032	Tin Plated Brass	.250	2.190
42115-1***	12	M	.130	.032	Tin Plated Brass	.250	4.440
12115-4†		M	.130	.032	Tin Plated Brass	.250	
50093-1	1	M	.152	.032	Brass	.250	.315
50093-2	1	M	.152	.032	Tin Plated Brass	.250	.315
11619	1	M				.250	.315
1620	2	M	.171	.032	Brass Brass	.250	.690
11621	3	M			Brass	.250	1.065
41624			.171	.032			a 12 monet
2	4	M	.171	.032	Brass	.250	1.440
12802-1	1	M	.171	.032	Tin Plated Brass	.250	.315
50171-1	4	M	.171	.032	Tin Plated Brass	.250	1.440
50624-1	1	M	.060	.032	Nickel Plated Steel	.250	.315
50624-2	1	M	.060	.032	Stainless Steel	.250	.315
12478-1	1	N	.130	.032	Brass	.250	.315

^{*}Also available in continuous strip form — Part No. 42206-1 **Also available in continuous strip form — Part No. 42206-2 ***Also available in continuous strip form — Part No. 42115-4



TERMINAL NUMBER	STYLE	STUD DIAMETER	STOCK THICK- NESS	MATERIAL & FINISH	W	L	E	т
60268-1	Р	_	.032	Nickel Plated Steel	.250	.630	.090	.295
60268-3	Р	_	.032	Stainless Steel	.250	.630	.090	.295
62355-1	Р	_	.032	Nickel Plated Steel	.250	.400	.110	.295
60447-1††	Q	.125	.032	Brass	.250	.620	.125	.295
60447-2††	Q	.125	.032	Steel	.250	.620	.125	.295
61330-1	Q _.	.125	.032	Brass	.250	.790	.125	.295
62261-1	R	.130	.032	Brass	.250	.425	.406	.470

WIRE	CRI	MP	TYP	E I	TABS
------	-----	----	-----	-----	-------------

******			IADO						
TERMINAL NUMBER	STYLE	WIRE SIZE	INSULATION DIAMETER	STOCK THICK- NESS	MATERIAL & FINISH	TAB THICK- NESS	w	L	E
42475-1	В	22.10	090 / 100	0155	Dunna	020	252	015	270
42475-3**	R	22-18	.080/.120	.0155	Brass	.032	.250	.815	.370
42475-2		00.10	000/100	0155	Tin Plated Brass	020	050	015	270
42475-4**	R	22-18	.080/.120	.0155	Tin Plated Brass	.032	.250	.815	.370
42474-1	В	10 14	110/150	0155	Dunna	020	050	010	270
42474-3**	R	18-14	.110/.150	.0155	Brass	.032	.250	.810	.370
42474-2	Б	10.14	110 / 150	0155	Tin Distant Dune	020	050	010	270
42474-4**	R	18-14	.110/.150	.0155	Tin Plated Brass	.032	.250	.810	.370
60785-1	S	18-14	.120/.160	.0155	Tin Plated Brass	.032	.250	1.105	.620
41411	Т	18-14	.120/.170	.032	Brass	.032	.250	.775	.312
41412	Т	18-14	.120/.170	.032	Tin Plated Brass	.032	.250	.775	.312
61531-1	Т	18-14	.120/.170	.032	Silver Plated Brass	.032	.250	.775	.312
60175-1*	Т	18-14	.120/.170	.032	Brass	.032	.250	.775	.312
60175-2*	Т	18-14	.120/.170	.032	Tin Plated Brass	.032	.250	.775	.312
61362-1		1410	110/170	0155		220	250	010	270
61281-2**	R	14-12	.110/.170	.0155	Brass	.032	.250	.810	.370
61362-2		1410	110/170	0155	C'I DI A I D	000	250	010	270
61281-1**	R	14-12	.110/.170	.0155	Silver Plated Brass	.032	.250	.810	.370
61362-3	В	14.10	110/170	0155	Tin Dieted Duese	020	050	010	270
61281-3**	R	14-12	.110/.170	.0155	Tin Plated Brass	.032	.250	.810	.370
61367-1	U	18-14		.032	Brass	.032	.250	.590	.312
61367-2	U	18-14		.032	Nickel Plated Steel	.032	.250	.590	.312
61367-3	U	18-14	_	.032	Tin Plated Brass	.032	.250	.590	.312
***	445								

FASTON TAB ADAPTORS

TERMINAL NUMBER	STYLE	RECT. FITS TAB	DUAL THICKNESS	MATERIAL & FINISH	w	Ľ	E
61765-1	٧	.032	.018 x .032	Brass	.650	.770	.312
61765-2	٧	.032	.018 x .032	Tin Plated Brass	.650	.770	.312
61810-1	W	.032	-	Brass	.300	.700	_
61810-2	W	.032	_	Tin Plated Brass	.300	.700	_

FLAG TABS

TERMINAL NUMBER	STYLE	WIRE SIZE	INSULATION DIAMETER	STOCK THICK- NESS	MATERIAL & FINISH	TAB THICK- NESS	W	L	E
42770-1	Х	18-14	.080/.120	.032	Brass	.032	.250	.600	.312
42770-2	X	18-14	.080/.120	.032	Tin Plated Brass	.032	.250	.600	.312
42771-1	Х	18-14	.120/.160	.032	Brass	.032	.250	.600	.312
42771-2	Х	18-14	.120/.160	.032	Tin Plated Brass	.032	.250	.600	.312

PRINTED CIRCUIT BOARD TAB

NUMBER	STYLE	THICKNESS	FINISH	SIZE	В	W	L	E	Т
61409-1*	Υ	.032	Tin Plated Brass	.055±.002 on .200±.003 Centers	.200	.250	.622	.312	.125

*Loose piece only.

AMPLIVAR FASTON TAB

TERMINAL NUMBER	STYLE			TAB THICKNESS	W	L	E	
62413-1	Α	14-12	.032	Tin Plated Brass	.032	.250	.630	.310

PREMIER LINE





TERMINAL NUMBER	WIRE	INSULATION DIAMETER	STOCK THICK- NESS	MATERIAL & FINISH	FITS TAB	W	L	E	т	FITS TAB TYPE
60674-1	26-22	.050/.070	.012	Tin Plated Brass	.020	.250	.620	.250	.050	Α
61511-1	22-18	.050/.080	.016	Brass	.032	.250	.615	.250	.025	Α
61511-2	22-18	.050/.080	.016	Tin Plated Brass	.032	.250	.615	.250	.025	Α
42198-1	22-18	.085/.125	.012	Brass	.020	.250	.615	.250	.050	Α
42198-2	22-18	.085/.125	.012	Tin Plated Brass	.020	.250	.615	.250	.050	Α
42198-8	22-18	.085/.125	.012	Tin Phos. Bronze	.020	.250	.615	.250	.050	Α
42680-1*	22-18	.085/.125	.016	Brass	.020	.250	.615	.250	.025	Α
42680-2*	22-18	.085/.125	.016	Tin Plated Brass	.020	.250	.615	.250	.025	Α
42299-1	22-18	.085/.125	.012	Brass	.032	.250	.615	.250	.050	Α
42299-2	22-18	.085/.125	.012	Tin Plated Brass	.032	.250	.615	.250	.050	Α
42310-1*	22-18	.085/.125	.012	Brass	.032	.250	.615	.250	.025	В
42310-2*	22-18	.085/.125	.012	Tin Plated Brass	.032	.250	.615	.250	.025	В
60221-1	22-18	.085/.125	.016	Phos. Bronze	.032	.250	.615	.250	.025	Α
60221-2	22-18	.085/.125	.016	Tin Plated Phos. Bronze	.032	.250	.615	.250	.025	A
42244-1	22-18	.085/.125	.016	Brass	.032	.250	.615	.250	.025	Α
42244-2	22-18	.085/.125	.016	Tin Plated Brass	.032	.250	.615	.250	.025	Α
42244-3	22-18	.085/.125	.016	Silver Plated Brass	.032	.250	.615	.250	.025	Α
42244-4	22-18	.085/.125	.016	Gold Plated Brass	.032	.250	.615	.250	.025	Α
42432-1	18-14	.130/.180	.012	Brass	.020	.250	.615	.250	.025	Α
42432-2	18-14	.130/.180	.012	Tin Plated Brass	.020	.250	.615	.250	.025	Α
42432-3	18-14	.130/.180	.012	Silver Plated Brass	.020	.250	.615	.250	.025	Α
42781-1	18-14	.130/.180	.016	Brass	.020	.250	.615	.250	.025	Α
42781-2	18-14	.130/.180	.016	Tin Plated Brass	.020	.250	.615	.250	.025	Α
42433-1	18-14	.130/.180	.012	Brass	.032	.250	.615	.250	.050	Α
42433-2	18-14	.130/.180	.012	Tin Plated Brass	.032	.250	.615	.250	.050	Α
42433-3	18-14	.130/.180	.012	Silver Plated Brass	.032	.250	.615	.250	.050	Α
42233-1	18-14	.130/.180	.016	Brass	.032	.250	.615	.250	.025	Α
42233-2	18-14	.130/.180	.016	Tin Plated Brass	.032	.250	.615	.250	.025	Α
42233-6	18-14	.130/.180	.016	Silver Plated Phos. Bronze	.032	.250	.615	.250	.025	Α
42435-1*	18-14	.130/.180	.016	Brass	.032	.250	.615	.250	.025	В
42435-2*	18-14	.130/.180	.016	Tin Plated Brass	.032	.250	.615	.250	.025	В
61925-1*	18-14	.130/.180	.012	Brass	.032	.250	.615	.250	.050	В

*No slots.

NON-INSULATION SUPPORT

TERMINAL NUMBER	WIRE	INSULATION DIAMETER	STOCK THICK- NESS	MATERIAL & FINISH	FITS TAB	w	L	E	т	FITS TAB TYPE
42197-1*	22-18		.012	Brass	.020	.250	.470	.250	.025	Α
42197-2*	22-18		.012	Tin Plated Brass	.020	.250	.470	.250	.025	Α
42298-1*	22-18		.012	Brass	.032	.250	.470	.250	.025	Α
42298-2*	22-18		.012	Tin Plated Brass	.032	.250	.470	.250	.025	Α
42245-1*	22-18		.016	Brass	.032	.255	.470	.250	.025	Α
42245-2*	22-18		.016	Tin Plated Brass	.032	.255	.470	.250	.025	Α
42245-3*	22-18	-	.016	Silver Plated Brass	.032	.255	.470	.250	.025	Α
41959*	22-18		.016	Brass	.032	.255	.470	.250	.025	В
42250-1*	22-18		.016	Tin Plated Brass	.032	.255	.470	.250	.025	В
42250-2*	22-18	_	.016	Silver Plated Brass	.032	.255	.470	.250	.025	В

*No slots.

PREMIER LINE







NON-INS	SULATI	ON SUPPO	ORT (continued)						
TERMINAL NUMBER	WIRE	INSULATION DIAMETER	STOCK THICK- NESS	MATERIAL & FINISH	FITS TAB	w	L	E	Т	FITS TAB TYPE
42258-1*	18-14		.012	Brass	.020	.250	.470	.250	.020	Α
42258-2*	18-14		.012	Tin Plated Brass	.020	.250	.470	.250	.020	Α
41779*	18-14		.016	Brass	.032	.255	.470	.250	.025	В
41509*	18-14		.016	Tin Plated Brass	.032	.255	.470	.250	.025	В
41687*	18-14		.016	Silver Plated Brass	.032	.255	.470	.250	.025	В
42239-1	18-14		.016	Brass	.032	.255	.470	.250	.025	Α
42239-2	18-14	-	.016	Tin Plated Brass	.032	.255	.470	.250	.025	Α
42239-3	18-14		.016	Silver Plated Brass	.032	.255	.470	.250	.025	Α

*No slots.

FLAG INSULATION SUPPORT

TERMINAL NUMBER	WIRE SIZE	INSULATION DIAMETER	STOCK THICK- NESS	MATERIAL & FINISH	FITS TAB	w	L MAX.	E	т	FITS TAB TYPE
42199-1	20-16	.110/.170	.012	Brass	.020	.250	.530	.250	.055	Α
42199-2	20-16	.110/.170	.012	Tin Plated Brass	.020	.250	.530	.250	.055	Α
42458-1*	20-14	.110/.170	.012	Brass	.020	.250	.530	.250	.025	В
42458-2*	20-14	.110/.170	.012	Tin Plated Brass	.020	.250	.530	.250	.025	В
62354-1	20-14	.110/.170	.016	Tin Plated Brass	.020	.250	.530	.250	.025	Α
60643-1	20-14	.110/.170	.016	Brass	.028	.250	.530	.250	.025	Α
42234-1	20-14	.110/.170	.016	Brass	.032	.250	.530	.250	.025	Α
42234-2	20-14	.110/.170	.016	Tin Plated Brass	.032	.250	.530	.250	.025	Α
42234-3	20-14	.110/.170	.016	Silver Plated Brass	.032	.250	.530	.250	.025	Α
42459-1*	20-14	.110/.170	.016	Brass	.032	.250	.530	.250	.025	В
42459-2*	20-14	.110/.170	.016	Tin Plated Brass	.032	.250	.530	.250	.025	В

*No slots

PIDG PRE-INSULATED RECEPTACLES

TERMINAL LOOSE PIECE	STRIP	WIRE	INSUL.	STOCK THICK-	MATERIAL & FINISH	INSUL. MATERIAL	FITS	w	L MAX.	E	T 1	ITS TAB
FORM	FORM	JILL	DIA.	NESS	a milion	COLOR	INDO		WIAA.	- 6	I	YPE
_	60816-1	22-18	.135 max.	.016	Brass	Vinyl- Red	.020	.250	.756	.250	.025	Α
42888-1*	60816-2	22-18	.135 max.	.016	Tin Plated Brass	Vinyl- Red	.020	.250	.756	.250	.025	Α
_	60817-1	22-18	.135 max.	.016	Brass	Vinyl- Red	.032	.250	.756	.250	.025	Α
60023-1*	60817-2	22-18	.135 max.	.016	Tin Plated Brass	Vinyl- Red	.032	.250	.756	.250	.025	Α
42747-1*	60819-1	16-14	.160 max.	.016	Brass	Vinyl- Blue	.020	.250	.756	.250	.025	Α
42747-2*	60819-2	16-14	.160 max.	.016	Tin Plated Brass	Vinyl- Blue	.020	.250	.756	.250	.025	Α
42727-1	60818-1	16-14	.160 max.	.016	Brass	Vinyl- Blue	.020	.250	.756	.250	.025	Α
42727-2*	60818-2	16-14	.160 max.	.016	Tin Plated Brass	Vinyl- Blue	.020	.250	.756	.250	.025	Α
350731-1	350730-1	22-18	.135 max	.016	Tin Plated Brass	Vinyl- Blue	.020	.250	.756	.250	.025	Α

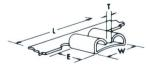
*Available in tape mounted form.

ECONOMY LINE









TERMINAL NUMBER	WIRE SIZE	INSULATION DIAMETER	STOCK THICK- NESS	MATERIAL & FINISH	FITS TAB	w	L	E	T	FITS TAB TYPE
62275-1	26-22	.050/.090	.012	Tin Plated Brass	.020	.250	.616	.250	.050	Α
42710-1	22-18	.085/.125	.012	Brass	.020	.250	.615	.250	.050	A
42710-2	22-18	.085/.125	.012	Tin Plated Brass	.020	.250	.615	.250	.050	Α
60904-1	22-18	.085/.125	.012	Brass	.032	.250	.615	.250	.050	Α
60904-2	22-18	.085/.125	.012	Tin Plated Brass	.032	.250	.615	.250	.050	Α
61050-1*	22-18	.085/.125	.012	Tin Plated Brass	.020	.250	.615	.250	.050	Α
61426-1	22-18	.085/.125	.012	Brass	.032	.250	.615	.250	.050	В
42713-1	18-14	.130/.180	.012	Brass	.020	.250	.615	.250	.050	Α
42713-2	18-14	.130/.180	.012	Tin Plated Brass	.020	.250	.615	.250	.050	Α
60523-1	18-14	.130/.180	.012	Brass	.032	.250	.615	.250	.050	Α
60523-2	18-14	.130/.180	.012	Tin Plated Brass	.032	.250	.615	.250	.050	Α
61638-1	18-14	.130/.180	.012	Brass	.032	.250	.615	.250	.050	В
61639-1	18-14	.130/.180	.012	Brass	.028	.250	.615	.250	.050	В

*No slot

NON-INSULATION SUPPORT

TERMINAL NUMBER	WIRE	INSULATION DIAMETER	STOCK THICK- NESS	MATERIAL & FINISH	FITS TAB	W	L	E	т	FITS TAB TYPE
42709-1*	22-18		.012	Brass	.020	.250	.470	.250	.060	Α
42709-2*	22-18		.012	Tin Plated Brass	.020	.250	.470	.250	.060	Α
60205-1*	22-18		.012	Brass	.032	.250	.470	.250	.060	В
60205-2*	22-18		.012	Tin Plated Brass	.032	.250	.470	.250	.060	В
42712-1*	18-14		.012	Brass	.020	.250	.470	.250	.018	Α
42712-2*	18-14		.012	Tin Plated Brass	.020	.250	.470	.250	.018	Α
42712-3*	18-14	_	.012	Brass	.032	.250	.470	.250	.018	Α
42712-4*	18-14	-	.012	Tin Plated Brass	.032	.250	.470	.250	.018	Α

*No slots.

FLAG INSULATION SUPPORT

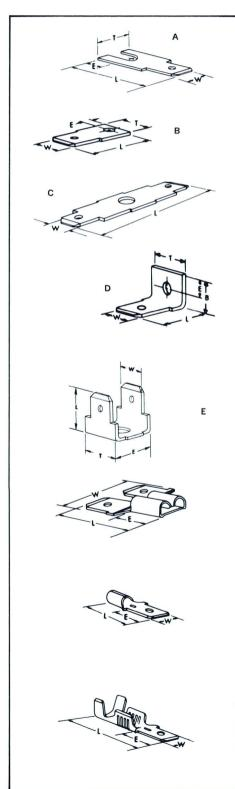
TERMINAL NUMBER	WIRE SIZE	INSULATION DIAMETER	STOCK THICK- NESS	MATERIAL & FINISH	FITS TAB	w	MAX.	E	т	FITS TAB TYPE
42711-1	20-16	.110/.170	.012	Brass	.020	.250	.530	.250	.055	Α
42711-2	20-16	.110/.170	.012	Tin Plated Brass	.020	.250	.530	.250	.055	Α
42809-1	20-16	.110/.170	.012	Brass	.032	.250	.530	.250	.055	Α
42809-2	20-16	.110/.170	.012	Tin Plated Brass	.032	.250	.530	.250	.055	Α
61693-1*	20-16	.110/.170	.016	Brass	.032	.250	.530	.250	.055	Α
60195-1	20-14	.110/.170	.016	Brass	.032	.250	.530	.250	.025	A
60195-2	20-14	.110/.170	.016	Tin Plated Brass	.032	.250	.530	.250	.025	Α

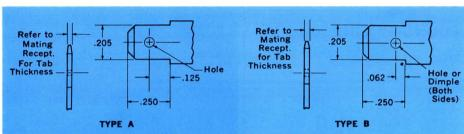
*No slots.

BUSSING RECEPTACLES

TERMINAL NUMBER	STOCK THICKNESS	NO. RECEIPT ON STRIP	MATERIAL & FINISH	FITS TAB	W	L	E	т
60185-1	.016	6	Brass	.205 x .032	.277	7.655	.255	.055
60185-2	.016	6	Gold Plated Brass	.205 x .032	.277	7.655	.255	.055
60186-1	.016	14	Brass	.205 x .032	.277	19.905	.255	.055
60186-2	.016	14	Gold Plated Brass	.205 x .032	.277	19.905	.255	.055
42201-1	.016	16	Brass	.205 x .032	.277	22.965	.255	.055
42201-2	.016	16	Tin Plated Brass	.205 x .032	.277	22.965	.255	.055
42201-3	.016	16	Gold Plated Brass	.205 x .032	.277	22.965	.255	.055

Also available as a continuous strip.





MATING 205 SERIES TAB DIMENSIONS

TERMINAL NUMBER	PAIRS	STYLE	HOLE DIAMETER	STOCK THICK- NESS	MATERIAL & FINISH	В	W	L	E	т
60613-1*	_	Α	.125	.020	Brass	-	.205	.605	.120	.295
60613-2*	-	Α	.125	.032	Brass	_	.205	.605	.120	.295
61083-1	_	В	.145	.032	Brass	_	.205	.605	.125	.295
61083-2	_	В	.145	.032	Tin Plated Brass		.205	.605	.125	.295
61998-1	3 - 3	В	.145	.020	Brass	<u> </u>	.205	.605	.125	.295
60921-1	1	С	.145	.020	Brass	_	.205	1.276	_	_
60921-2	1	С	.171	.020	Brass	_	.205	1.276	-	_
60921-3	1	С	.197	.020	Brass	_	.205	1.276	_	_
60922-1	1	С	.145	.032	Brass	_	.205	1.276	_	_
60922-2	1	С	.171	.032	Brass	_	.205	1.276	==	_
60922-3	1	С	.197	.032	Brass	<u> </u>	.205	1.276	_	_
60922-4	1	С	.145	.032	Tin Plated Brass	_	.205	1.276	<u> </u>	_
61161-1	_	D	.109	.032	Brass	.300	.205	.330	.125	.295
61161-2	-	D	.109	.032	Tin Plated Brass	.300	.205	.320	.125	.295
61836-1	_	D	.130	.032	Brass	.300	.205	.320	.125	.295
62168-1	_	D	.145	.032	Brass	_	.205	.322	.125	.300
61985-1		E	.130	.020	Tin Plated Brass	-	.205	.433	.475	.295
62257-1**	-	E	.095	.032	Brass	-	.205	.300	.250	.250

^{*}Mechanical test tab used with AMP gage number 100505.

FASTON TAB ADAPTORS

TERMINAL NUMBER	RECEPT. FITS TAB	DUAL THICKNESS	MATERIAL & FINISH	W	L	E
60623-1	.020	.013 x .020	Tin Plated Brass	.560	.650	.250
60769-1	.032	.013 x .032	Brass	.560	.650	.250
60769-2	.032	.013 x .032	Tin Plated Brass	.560	.650	.250

FASTON TABS FOR PRINTED CIRCUIT BOARD ONLY

TERMINAL NUMBER	STOCK THICKNESS	MATERIAL & FINISH	BOARD HOLE SIZE	W	L.	E
60284-1**	.020	Brass	.100/.095 Dia.	.205	.545	.250
60284-2**	.020	Tin Plated Brass	.100/.095 Dia.	.205	.545	.250
62411-1*	.020	Tin Plated Brass	.100/.095 Dia.	.205	.545	.250

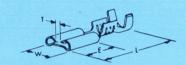
^{**}Loose piece only. *Positive stop.

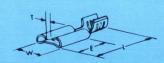
WIRE CRIMP TYPE TABS

TERMINAL NUMBER	WIRE SIZE	INSULATION DIAMETER	STOCK THICK- NESS	MATERIAL & FINISH	W	L	E	THICK- TAB NESS
42488-1	22-18	.080/.120	.020	Brass	.205	.675	.250	.020
60646-2*	22-10	.0807.120	.020	Diass	.203	.075	.230	.020
42488-2	22-18	.080/.120	.020	Tin Plated Brass	.205	.675	.250	.020
60646-1*	22-10	.0807.120	.020	Till Flateu Diass	.203	.075	.200	.020
42487-1	18-14	.120/.150	.020	Brass	.205	.675	.250	.020
42487-2	18-14	.120/.150	.020	Tin Plated Brass	.205	.675	.250	.020
*Pooled for Mi	nieture Appl	leator						

^{**}Antirotational.

PREMIER LINE







TERMINAL NUMBER	WIRE SIZE	INSULATION DIAMETER	STOCK THICK- NESS	MATERIAL & FINISH	FITS TAB	w	L	E	T
60831-1	24-20	.040/.070	.012	Tin Plated Brass	.010	.220	.590	.250	.060
60573-2	24-20	.040/.070	.012	Brass	.020	.220	.590	.250	.060
60573-1	24-20	.040/.070	.012	Tin Plated Brass	.020	.220	.590	.250	.060
61017-1	24-20	.040/.070	.012	Tin Plated Brass	.015	.220	.590	.250	.060
62181-1	24-20	.040/.070	.012	Tin Plated Brass	.032	.220	.590	.250	.060
62187-1	24-20	.040/.070	.012	Tin Plated Brass	.020	.221	.590	.250	.050
62356-1	24-20	.060/.110	.012	Tin Plated Brass	.015	.221	.585	.250	.06
62138-1	24-20	.060/.110	.012	Tin Plated Brass	.020	.221	.585	.250	.06
62138-2	24-20	.060/.110	.012	Brass	.020	.221	.585	.250	.06
62137-1	20-16	.060/.110	.012	Brass	.020	.220	.585	.250	.06
62137-2	20-16	.060/.110	.012	Tin Plated Brass	.020	.220	.585	.250	.06
42453-1	20-16	.090/.130	.012	Brass	.015	.220	.585	.250	.05
42453-2	20-16	.090/.130	.012	Tin Plated Brass	.015	.220	.585	.250	.05
42453-3	20-16	.090/.130	.012	Silver Plated Phos. Bronze	.015	.220	.585	.250	.05
61084-1	20-16	.090/.130	.012	Silver Plated Phos. Bronze	.017	.220	.585	.250	.05
42452-1	20-16	.090/.130	.012	Brass	.020	.220	.585	.250	.06
42452-2	20-16	.090/.130	.012	Tin Plated Brass	.020	.220	.585	.250	.06
42452-3	20-16	.090/.130	.012	Silver Plated Brass	.020	.220	.585	.250	.06
42452-4	20-16	.090/.130	.012	Silver Plated Phos. Bronze	.020	.220	.585	.250	.06
42452-5	20-16	.090/.130	.012	Tin Plated Phos. Bronze	.020	.221	.585	.250	.06
60621-1	20-16	.090/.130	.012	Nickel Plated Steel	.020	.220	.585	.250	.06
61079-1	20-16	.090/.130	.012	Nickel Plated Steel	.015	.220	.585	.250	.05
61758-1	20-16	.090/.130	.012	Brass	.032	.220	.585	.250	.06
61406-1*	20-16	.090/.130	.012	Brass	.062	.220	.585	.250	.06
60487-1	18-16 or (2) 18	(2) .105 Max.	.012	Brass	.020	.220	.590	.250	.04
60487-2	18-16 or (2) 18	(2) 105 Max.	.012	Tin Plated Brass	.020	.220	.590	.250	.04
62019-1	18-16 or (2) 18	(2) .105 Max.	.012	Brass	.015	.220	.590	.250	.04
61945-1	18-16 or (2) 18	(2) .105 Max.	.012	Tin Plated Brass	.032	.220	.590	.250	.040

*No slots

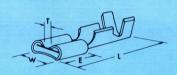
NON-INSULATION SUPPORT

TERMINAL NUMBER	WIRE SIZE	INSULATION DIAMETER	STOCK THICK- NESS	MATERIAL & FINISH	FITS TAB	w	L	E	т
42374-1	20-16	_	.012	Brass	.015	.220	.470	.250	.050
42374-2	20-16	_	.012	Tin Plated Brass	.015	.220	.470	.250	.050
42373-1	20-16	_	.012	Brass	.020	.220	.470	.250	.040
42373-2	20-16	_	.012	Tin Plated Brass	.020	.220	.470	.250	.040
42373-3	20-16	_	.012	Nickel Plated Steel	.020	.220	.470	.250	.040

FLAG INSULATION SUPPORT

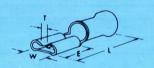
TERMINAL NUMBER	WIRE SIZE	INSULATION DIAMETER	STOCK THICK- NESS	MATERIAL & FINISH	FITS TAB	w	MAX.	E	т
60657-1	20-16	.110/.170	.012	Brass	.015	.220	.530	.250	.050
42486-1	20-16	.110/.170	.012	Brass	.020	.220	.530	.250	.040
42486-2	20-16	.110/.170	.012	Tin Plated Brass	.020	.220	.530	.250	.040
42486-3	20-16	.110/.170	.012	Nickel Plated Steel	.020	.220	.530	.250	.040
42486-4	20-16	.110/.170	.012	Silver Plated Brass	.020	.220	.530	.250	.040
60820-1	20-16	.170/.225	.012	Brass	.020	.220	.575	.250	.040

PREMIER LINE (continued)

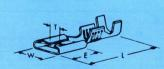




BUDGET LINE



ECONOMY LINE





INSULATION SUPPORT											
TERMINAL NUMBER	WIRE SIZE	INSULATION DIAMETER	STOCK THICK- NESS	MATERIAL & FINISH	FITS TAB	w	L	E	т		
42617-1	20-16	.090/.130	.012	Brass	.020	.220	.585	.250	.050		
42617-2	20-16	.090/.130	.012	Tin Plated Brass	.020	.220	.585	.250	.050		
42617-3	20-16	.090/.130	.012	Phos. Bronze	.020	.220	.585	.250	.050		
61919-1	20-16	.090/.130	.012	Brass	.032	.220	.585	.250	.050		

FLAG INSULATION SUPPORT

TERMINAL NUMBER	WIRE SIZE	INSULATION DIAMETER	STOCK THICK- NESS	MATERIAL & FINISH	FITS TAB	w	MAX.	E	т
42618-1	20-16	.110/.170	.012	Brass	.020	.220	.530	.250	.050
42618-2	20-16	.110/.170	.012	Tin Plated Brass	.020	.220	.530	.250	.050
61401-1*	20-16	.110/.170	.012	Brass	.020	.220	.530	.250	.050

*No slots

PIDG PRE-INSULATED RECEPTACLES

TERMINAL	TERMINAL NUMBER		INSULA-	STOCK		INSULATION					
LOOSE PIECE FORM	STRIP FORM	WIRE SIZE	TION DIAMETER	THICK- NESS	MATERIAL & FINISH	MATERIAL AND COLOR	FITS TAB	W	MAX.	E	T
60972-1	60971-1	22-18	.135 max.	.016	Brass	Vinyl-Red	.020	.230	.756	.250	.038
60972-2*	60971-2	22-18	.135 max.	.016	Tin Plated Brass	Vinyl-Red	.020	.230	.756	.250	.038
61697-1*	61696-1	16-14	.160 max.	.016	Tin Plated Brass	Vinyl-Blue	.020	.230	.756	.250	.038

*Available in tape mounted form.

PLASTI-GRIP INSULATED RECEPTACLES

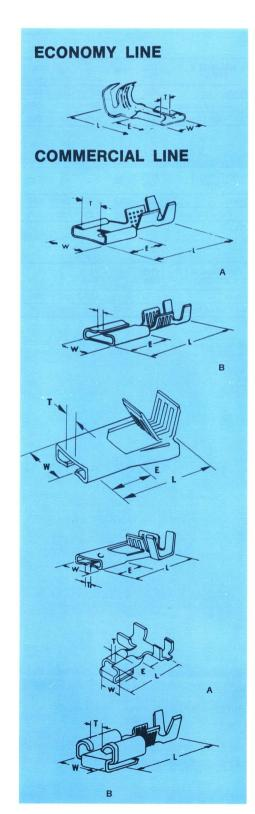
TERMINAL	NUMBER	-	INSULA-	STOCK		INSULATION					
LOOSE PIECE FORM	STRIP FORM	WIRE SIZE	TION DIAMETER	THICK- NESS	MATERIAL & FINISH	MATERIAL AND COLOR	FITS TAB	w	MAX.	E	T
_	61516-2	22-18	.135 max.	.016	Tin Plated Brass	Vinyl-Red	.020	.230	.795	.250	.038

INSULATION SUPPORT

TERMINAL NUMBER	WIRE SIZE	INSULATION DIAMETER	STOCK THICK- NESS	MATERIAL & FINISH	FITS TAB	w	L	E	т
42801-1	20-16	.090/.130	.012	Brass	.020	.220	.590	.250	.070
42801-2	20-16	.090/.130	.012	Tin Plated Brass	.020	.220	.590	.250	.070
61892-1	20-16 or (2) 20	.090/.130 or (2) .090 Max.	.012	Brass	.020	.220	.590	.250	.070
60196-1	20-16	.090/.130	.012	Brass	.032	.220	.590	.250	.070
60196-2	20-16	.090/.130	.012	Tin Plated Brass	.032	.220	.590	.250	.070
60196-4	20-16	.090/.130	.012	Silver Plated Brass	.032	.220	.590	.250	.070
62121-1	20-16	.090/.130	.012	Nickel Plated Steel	.020	.221	.590	.250	.070

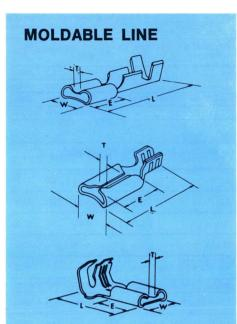
NON-INSULATION SUPPORT

TERMINAL NUMBER	WIRE SIZE	INSULATION DIAMETER	STOCK THICK- NESS	MATERIAL & FINISH	FITS TAB	w	L	E	т
42799-1	20-16	n :	.012	Brass	.020	.220	.475	.250	.070
42799-2	20-16		.012	Tin Plated Brass	.020	.220	.475	.250	.070



TERMINAL NUMBER	WI	RE I	SUPPOR NSULATION DIAMETER	STOCI THICK NESS	(-	MATERIAL & FINISH	TAB FITS	W	L MAX.	E	т
42800-1	20-	16 .	.110/.170	.012	Br	ass	.020	.220	.530	.250	.065
42800-2	20-	16 .	110/.170	.012	Tir	Plated Brass	.020	.220	.530	.250	.06
60529-1	20-	16 .	.110/.170	.012	Br	ass	.032	.220	.530	.250	.06
60529-2	20-	16 .	110/.170	.012	Tir	n Plated Brass	.032	.220	.530	.250	.06
INSULA	TION	SUPF	PORT		OTOOK						
ERMINAL NUMBER	STYLE	WIRE SIZE	INSULATI DIAMETI	CD 1	STOCK THICK- NESS	MATERIAL & FINISH	FITS	W	L	E	T
50381-1	Α	20-16 or (2) 18	.090/.130 (2) .110 m		.012	Brass	.020	.225	.510	.200	.13
60381-2	Α	20-16 or (2) 18	.090/.130 (2) .110 m		.012	Tin Plated Brass	.020	.225	.510	.200	.13
50742-1	В	18-14 or (2) 16	.180/.230 (2) .110 n		.014	Brass	.020	.225	.640	.250	.03
51993-1	В	(2) 18 o (2) 16	r (2) .125 n	nax.	.014	Brass	.020	.225	.640	.250	.03
51993-2	В	(2) 18 or (2) 16	(2) .125 n	nax.	.014	Tin Plated Brass	.020	.225	.640	.250	.03
2016-1	В	18-14	.150/.19	90	.014	Brass	.020	.225	.640	.250	.03
50742-2	В	18-14 or (2) 16	.180/.230 (2) .110 m		.014	Tin Plated Brass	.020	.225	.640	.250	.03
1965-1	В	18-14 or (2) 16	.180/.230 (2) .125 m		.014	Tin Plated Brass	.017	.225	.640	.250	.03
2047-1	В	18-14	.090/.13	30	.014	Brass	.020	.225	.640	.250	.03
51345-1	В	18-14 or (2) 16	.180/.230 (2) .110 m		.014	Brass	.015	.225	.640	.250	.03
			ATION SU	PPOI		MATERIAL O	FITE				
TERMINAL NUMBER 62414-1*	WI SI:	RE I	NSULATION DIAMETER		CK CK- SS	MATERIAL & FINISH Pre-Tin Brass	FITS TAB	W	L .525	E .220	T .04
TERMINAL NUMBER 62414-1* *Thrusplice	22- or end of	RE I ZE 18 f wire.	NSULATION DIAMETER —	STOOTHIC NES	CK CK- SS	FINISH Pre-Tin Brass	.020	.225	.525	.220	.04
TERMINAL NUMBER 62414-1* Thrusplice FLAG TERMINAL NUMBER	22- or end of INSUL	RE I 18 f wire. ATION	NSULATION DIAMETER SUPPORT	STO THIC NES .01	CK CK- SS . 2	FINISH Pre-Tin Brass MATERIAL & FINISH	.020 FITS TAB	.225 W	.525 L	.220 E	.04
TERMINAL NUMBER 62414-1* Thrusplice FLAG TERMINAL NUMBER 60755-1	22- or end of INSUL . WI	RE 18 18 f wire. ATION IRE 2E	NSULATION DIAMETER SUPPOI INSULATION DIAMETER .090/.130	STOOTHIC NES	CK CK- SS 2 2 CK CK- SS	Pre-Tin Brass MATERIAL & FINISH Brass	FITS TAB	.225 W	.525 L	.220 E	.04 T
TERMINAL NUMBER 62414-1* Thrusplice FLAG TERMINAL NUMBER 60755-1 60755-2	WI SI: 22- or end of INSUL SI 20 20	RE 18 f wire. ATION RE 2E 1-16 1-16	NSULATION DIAMETER SUPPOI NSULATION DIAMETER .090/.130	STO THIC NES .01 STO THIC NES .01 STO .01 .01 .01	CK CK- SS 2 2 CK CK- SS 12	FINISH Pre-Tin Brass MATERIAL & FINISH Brass Tin Plated Brass	.020 FITS TAB .020 .020	.225 W .225	.525 L .545	.220 E .220	.04 T .04
TERMINAL NUMBER 62414-1* Thrusplice FLAG TERMINAL NUMBER 60755-1	22- or end of INSUL - WISI 20 20 20	RE 18 f wire. ATION RE ZE 18 f wire. ATION 18 f wire. -16 -16 -16 -16 -16	NSULATION DIAMETER SUPPOI INSULATION DIAMETER .090/.130	STOOTHIC NES	CK CK- SS 2 2 CK- CK- SS	Pre-Tin Brass MATERIAL & FINISH Brass	FITS TAB	.225 W	.525 L	.220 E	.04 .04 .04
TERMINAL NUMBER 62414-1* Thrusplice FLAG TERMINAL NUMBER 60755-1 60755-2	22- or end of INSUL 20 20 20 20	18 f wire. ATION RE ZE -16 -16 -16 -18	NSULATION DIAMETER SUPPOI NSULATION DIAMETER .090/.130 .090/.130	\$100	CK CK- SS . 2	FINISH Pre-Tin Brass MATERIAL & FINISH Brass Tin Plated Brass Pre-Tin Brass	TAB .020 FITS TAB .020 .020 .020	.225 W .225 .225	.525 L .545 .545	.220 E .220 .220	.04 .04 .04
TERMINAL NUMBER 62414-1* Thrusplice FLAG 1 TERMINAL NUMBER 60755-1 60755-2 60755-4 62085-1	22- or end of INSUL	18 f wire. ATION RE ZE -16 -16 -16 -18	NSULATION DIAMETER	STO THICK NESS .011 STO THICK NESS .011 .011 .011 .011	CK CK- SS	FINISH Pre-Tin Brass MATERIAL & FINISH Brass Tin Plated Brass Pre-Tin Brass Brass	FITS TAB .020 .020 .020 .020 .020 .020	.225 W .225 .225 .225	.525 L .545 .545 .545 .545	.220 E .220 .220 .220 .220	.04 T .04 .04 .04 .04
TERMINAL NUMBER 62414-1* 62414-1* Thrusplice FLAG TERMINAL NUMBER 60755-1 60755-2 60755-4 62085-1 62085-2 62333-1	WII SII 22- or end of INSUL . WII SII 200 200 200 222 222 222	RE 18 wire. ATION RE 2E16161618181818	NSULATION DIAMETER	STO THIC NESS .011 STO THIC NESS .011 .011 .011 .011 .011	CK CK- SS 2 2 CCK- CK- CK- SS 12 12 12 12	FINISH Pre-Tin Brass MATERIAL & FINISH Brass Tin Plated Brass Pre-Tin Brass Brass Tin Plated Brass	FITS TAB .020 .020 .020 .020 .020 .020 .020 .02	.225 .225 .225 .225 .225 .225 .225	.525 L .545 .545 .545 .535	.220 E .220 .220 .220 .220 .220	.04 T .04 .04 .04 .04
TERMINAL NUMBER 62414-1* 62414-1* Thrusplice FLAG TERMINAL NUMBER 60755-1 60755-2 60755-4 62085-1 62085-2 62333-1	WII SII 22- or end of INSUL . WII SII 200 200 200 222 222 222	RE 18 wire. ATION RE 2E16161618181818	NSULATION DIAMETER	STO THICK NESS .01 STO THICK NESS .01 .01 .01 .01 .01 .01 .01 .01	CK CK- SSSSSSSSSSSSSSSSSSSSSSSSSSSSSSSSS	Pre-Tin Brass MATERIAL & FINISH Brass Tin Plated Brass Pre-Tin Brass Brass Tin Plated Brass Tin Plated Brass	FITS TAB .020 .020 .020 .020 .020 .020 .020 .02	.225 .225 .225 .225 .225 .225 .225	.525 L .545 .545 .545 .535	.220 E .220 .220 .220 .220 .220	
TERMINAL NUMBER 62414-1* 62414-1* Thrusplice FLAG TERMINAL NUMBER 60755-1 62085-1 62085-2 62333-1 INSULA TERMINAL NUMBER	Wilst:	ATION ATION RE 2E -16 -16 -16 -18 -18 -18	NSULATION DIAMETER SUPPOR NSULATION DIAMETER .090/.130 .090/.130 .060/.070 .060/.070 PORT (Re- INSULATION DIAMETER	STO THIC NES .01 .01 .01 .01 .01 .01 .01 .01 .01 .01	CK CK- SSSSSSSSSSSSSSSSSSSSSSSSSSSSSSSSS	Pre-Tin Brass MATERIAL & FINISH Brass Tin Plated Brass Pre-Tin Brass Brass Tin Plated Brass	FITS TAB .020 .020 .020 .020 .020 .020 .020 .032 binati	.225 .225 .225 .225 .225 .225 .225	.525 L .545 .545 .545 .535 .535	.220 E .220 .220 .220 .220 .220	.04 T .04 .04 .04 .04
TERMINAL NUMBER 62414-1* 62414-1* 62414-1* Thrusplice FLAG TERMINAL NUMBER 60755-1 62085-1 62085-2 62333-1 INSULA TERMINAL NUMBER 61350-1	Wilst:	RE 18	NSULATION DIAMETER	STO THIC NESS .01 STO THIC NESS .01 .01 .01 .01 .01 .01 .01 .01 .01 .0	CK CK-SS 12 12 12 12 12 12 12 12 12 12 12 12 12	Pre-Tin Brass MATERIAL & FINISH Brass Tin Plated Brass Pre-Tin Brass Brass Tin Plated Brass And Tab Com CPT. OCK MATERIAL & FINISH	TAB .020 FITS TAB .020 .020 .020 .020 .020 .032 binati	.225 .225 .225 .225 .225 .225 .225	.525 L .545 .545 .535 .535 .535	.220 E .220 .220 .220 .220 .220 .220	.044 .044 .044 .044 .04
TERMINAL NUMBER 62414-1* Thrusplice FLAG TERMINAL NUMBER 60755-1 60755-2 60755-4 62085-1 62085-1 INSULA TERMINAL NUMBER 61350-1 61350-2	Wilst: 22- or end of INSUL	RE 18 wire. ATION RE 2E -16 -16 -18 -18 -18 -18 -18 -18 -18 -18 -18 -18	NSULATION DIAMETER	STO THIC NES	CK CK- CK- SS 12 12 12 12 12 12 10 12 10 11 11 11 12 11 12 11 12 11 12 11 12 11 12 11 11	MATERIAL & FINISH Brass Tin Plated Brass Pre-Tin Brass Brass Tin Plated Tab Com CPT. OCK CK-FINISH Tin Plated Tin Plated	FITS TAB .020 .020 .020 .020 .020 .020 .032 binat FITS TAB	.225 w .225 .225 .225 .225 .225 .225 .225 .225	.525 L .545 .545 .545 .535 .535 .535	.220 E .220 .220 .220 .220 .220 .220 .2	.04 T .04 .04 .04 .04 .04 .04 .04 .02
TERMINAL NUMBER 62414-1* 62414-1* 62414-1* 62414-1* 62414-1* 62414-1* 6755-2 60755-4 62085-1 62085-2 62333-1 INSULA FERMINAL NUMBER 61350-1 61350-2 61958-1	22- or end of INSUL - SI 20 20 20 22 22 22 ATION STYLE A A	RE 18 wire. ATION RE ZE161618181818 SUPF WIRE SIZE 20-16 20-16	NSULATION DIAMETER	STO THIC NES .01 STO THIC NES .01 O1 .01 .01 .01 .01 .01 .01 .01 .01 .01 .01	CK CK-CK-CK-CK-CK-CK-CK-CK-CK-CK-CK-CK-CK-C	MATERIAL & FINISH Brass Tin Plated Brass Pre-Tin Brass Brass Tin Plated Brass	FITS TAB .020 .020 .020 .020 .020 .020 .032 binati FITS TAB .020 .020	.225 w .225 .225 .225 .225 .225 .225 .225	.525 L .545 .545 .545 .535 .535 .535	.220 E .220 .220 .220 .220 .220 .220 .2	.04 .04 .04 .04 .04 .04
TERMINAL NUMBER 62414-1* *Thrusplice FLAG TERMINAL NUMBER 60755-1 60755-2 60755-4 62085-1 62085-2 62333-1 INSULA	22- or end of INSUL - 20 20 20 20 22 22 ATION STYLE A A	RE 18 wire. ATION RE 2E16161818181818	NSULATION DIAMETER	STO THIC NES	CK CK-SS-12 12 12 12 12 12 10 10 10 10 10 10 10 10 10 10 10 10 10	MATERIAL & FINISH Brass Tin Plated Brass Pre-Tin Brass Brass Tin Plated	TAB .020 FITS TAB .020 .020 .020 .020 .020 .032 binat FITS TAB .020 .020	.225 w .225 .225 .225 .225 .225 .225 .2	.525 L .545 .545 .545 .535 .535 .535 L .555	.220 .220 .220 .220 .220 .220 .220 .225 .225	.04 .04 .04 .04 .04





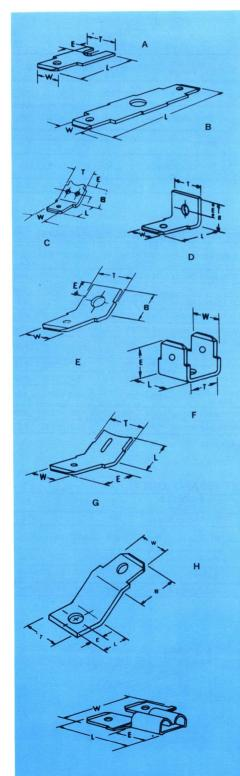
INSULATI	INSULATION SUPPORT												
TERMINAL NUMBER	WIRE SIZE	INSULATION DIAMETER	STOCK THICK- NESS	MATERIAL & FINISH	FITS TAB	w	Ľ	E	т				
60214-1	20-16	.090/.130	.012	Brass	.020	.220	.585	.250	.060				
60214-2	20-16	.090/.130	.012	Tin Plated Brass	.020	.220	.585	.250	.060				
61339-1	20-16	.090/.130	.012	Tin Plated Brass	.032	.220	.585	.250	.060				

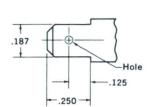
NON-INSULATION SUPPORT

TERMINAL NUMBER	WIRE SIZE	INSULATION DIAMETER	STOCK THICK- NESS	MATERIAL & FINISH	FITS TAB	w	L	E	т
60948-1	20-16	_	.012	Brass	.020	.220	.475	.250	.065
61969-1	20-16	_	.012	Tin Plated Brass	.032	.221	.475	.250	.065

FLAG INSULATION SUPPORT

TERMINAL NUMBER	WIRE SIZE	INSULATION DIAMETER	STOCK THICK- NESS	MATERIAL & FINISH	FITS TAB	w	L MAX.	E	т
61029-1	20-16	.110/.170	.012	Brass	.020	.220	.530	.250	.065
61029-2	20-16	.110/.170	.012	Tin Plated Brass	.020	.220	.530	.250	.065







MATING 187 SERIES TAB DIMENSIONS

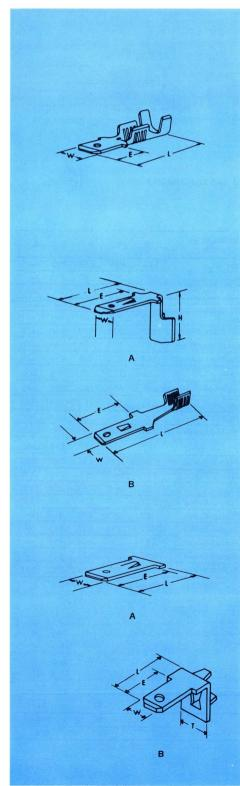
TABS

TERMINAL NUMBER	PAIRS	STYLE	STUD DIAMETER	STOCK THICK- NESS	MATERIAL & FINISH	w	L	E	т	В
60443-1*	_	Α	.125	.020	Brass	187	.605	.120	.295	_
60443-2*	_	Α	.125	.032	Brass	.187	.605	.090	.295	_
60920-1	1	В	.145	.020	Brass	.187	1.276	_	_	_
60920-2	1	В	.171	.020	Brass	.187	1.276	_	_	_
60920-3	1	В	.197	.020	Brass	.187	1.276	_	-	_
61228-1	_	С	_	.020	Nickel Plated Steel	.187	.270	.078	.230	.170
61960-1**	_	G‡	-	.020	Nickel Plated Steel	.187	.270	.070	.230	.170
61990-1	_	G†	_	.020	Nickel Plated Steel	.187	.270	.078	.230	.170
62256-1	_	D	.065	.020	Brass	.187	.320	.125	.295	.300
62239-1	_	D	.094	.020	Brass	.187	.656	.125	.280	.343
61407-1	_	D	.109	.020	Brass	.187	.320	.125	.295	.300
61407-2	_	D	.109	.020	Tin Plated Brass	.187	.320	.125	.295	.300
61407-3	_	D	.145	.020	Tin Plated Brass	.187	.320	.125	.295	.300
62407-1***	_	D	.156	.020	Tin Plated Brass	.187	.320	.125	.295	.300
61947-1	_	D	.130	.020	Tin Plated Brass	.187	.320	.125	.295	.300
61664-1	-	E	.171	.020	Tin Plated Brass	.187	_	.125	.295	.300
61761-1	_	E	.130	.020	Brass	.187	-	.125	.295	.300
61761-2	_	E	.130	.020	Tin Plated Brass	.187	_	.125	.295	.300
61914-1	_	F	.197	.020	Tin Plated Brass	.187	.295	.433	.435	_
61914-2	_	F	.145	.020	Tin Plated Brass	.187	.295	.433	.435	_
61951-1	_	F	.130	.020	Tin Plated Brass	.187	.295	.433	.435	_
61970-1	_	F	.159	.020	Tin Plated Brass	.187	.295	.433	.435	_
62162-1	_	Н	.135	.032	Tin Plated Brass	.187	.250	.125	.330	.171

FASTON TAB ADAPTORS

TERMINAL NUMBER	RECEPTACLE FITS TAB	DUAL THICKNESS	MATERIAL & FINISH	w	L	E
61045-1†	.020	.013 x .020	Brass	.560	.650	.244
61045-2†	.020	.013 x .020	Tin Plated Brass	.560	.650	.244

†Pre Milled Dual Thickness Stock.



WIRE CR	IMP TYPE	TABS						
TERMINAL NUMBER	WIRE SIZE	INSULATION DIAMETER	STOCK THICK- NESS	MATERIAL & FINISH	TAB THICK- NESS	w	L	E
42490-1 42490-4*	22-18	.080/.120	.020	Brass	.020	.187	.675	.250
42490-2 42490-3*	22-18	.080/.120	.020	Tin Plated Brass	.020	.187	.675	.250
42489-1 60850-1*	18-14	.120/.150	.020	Brass	.020	.187	.675	.250
42489-2 60850-2*	18-14	.120/.150	.020	Tin Plated Brass	.020	.187	.675	.250
61687-1†	18-14	.120/.150	.032/.020	Brass	.032	.187	.675	.250

†Premilled Dual Stock Thickness. *Reeled for Miniature Applicator.

AMPLIVAR FASTON TABS (with locking lance for use with magnet wire)

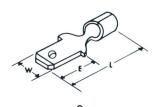
TERMINAL NUMBER	TYPE	WIRE RANGE MAGNET	INSULATION DIA RANGE	THICK- NESS	MATERIAL	BOARD THICK- NESS	Н	W	L	E
61136-1	Α	24-21	_	.020	Tin Plated Brass	.062072	.400	.187	.525	.458
60289-1	Α	21-16	_	.020	Brass	.062072	.400	.187	.525	.458
60289-2	Α	21-16	_	.020	Tin Plated Brass	.062072	.400	.187	.525	.458
60571-1	Α	15-13		.020	Tin Plated Brass	.062072	.400	.187	.525	.458
61440-3	В	24-21	_	.020	Tin Plated Brass	.062072	_	.187	.935	.458
61441-1	В	21-16	_	.020	Pre-Tin Plated Brass	.062072	_	.187	.935	.458
61441-2	В	21-16	1-	.020	Tin Plated Brass	.062072	_	.187	.935	.458
61441-3*	В	21-16	_	.020	Tin Plated Brass	.062072	_	.187	.935	.458
61442-1	В	15-13	_	.020	Pre-Tin Plated Brass	.062072	_	.187	.935	.458
61442-2	В	15-13	_	.020	Tin Plated Brass	.062072	_	.187	.935	.458
61442-3**	В	15-13	_	.020	Tin Plated Brass	.062072		.187	.935	.458

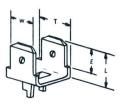
*Reverse reel of 61441-2.

FASTON TABS FOR PRINTED CIRCUIT BOARD ONLY

TERMINAL NUMBER	TYPE	STOCK THICKNESS	BOARD THICKNESS	MATERIAL & FINISH	Т	W	L	E
61024-1*	Α	.020	.062/.072	Tin Plated Brass	.280	.187	.490	.458
61543-1 61544-1	В	.020	.055	Pre-Tin Lead Brass	.250	.187	.332	.250
62403-1	В	.020	.062	Pre-Tin Lead Brass	.250	.187	.332	.250
61907-1*	С	.020	.062	Tin Plated Brass	-	.187	.545	.250
62221-1	D	.020	.055	Tin Plated Brass	.250	.187	.332	.250


^{*}Loose piece only.





D

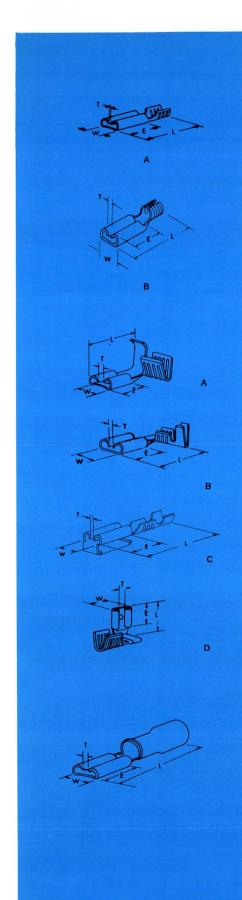
^{**}Reverse reel of 61442-2.



INSULA	TION S	UPPORT								
TERMINAL NUMBER	WIRE SIZE	INSULATION DIAMETER	STOCK THICK- NESS	MATERIAL & FINISH	FITS TAB	w	L	E	т	TAB FITS TYPE
42847-1*	30-28	.020/.040	.010	Brass	.016	.150	.555	.250	.030	ABC
61093-1*	30-28	.020/.040	.010	Brass	.025	.150	.555	.250	.030	ABC
42415-1	24-22	.040/.060	.010	Pre-Tin Brass	.016	.150	.635	.250	.025	Α
42415-2	24-22	.040/.060	.010	Brass	.016	.150	.635	.250	.025	Α
42415-3	24-22	.040/.060	.010	Silver Plated Brass	.016	.150	.635	.250	.025	A
42415-4	24-22	.040/.060	.010	Silver Plated Phos. Bronze	.016	.150	.635	.250	.025	Α
62340-1	24-22	.040/.060	.010	Pre-Tin Brass	.010	.150	.635	.250	.025	Α
60089-1	24-22	.040/.060	.010	Brass	.020	.150	.510	.125	.025	Α
60089-2	24-22	.040/.060	.010	Pre-Tin Brass	.020	.150	.510	.125	.025	Α
60089-3	24-22	.040/.060	.010	Gold Plated Brass	.020	.150	.510	.125	.025	Α
42067-1	24-22	.040/.060	.010	Pre-Tin Brass	.020	.150	.635	.250	.025	Α
42067-2	24-22	.040/.060	.010	Gold Plated Brass	.020	.150	.635	.250	.025	Α
42948-1	24-22	.040/.060	.010	Brass	.020	.150	.635	.250	.025	Α
60230-1	24-22	.040/.060	.010	Pre-Tin Brass	.031	.150	.635	.250	.025	Α
60230-2	24-22	.040/.060	.010	Gold Plated Brass	.031	.150	.635	.250	.025	Α
61410-1*	24-22	.040/.060	.010	Pre-Tin Brass	.025	.150	.635	.250	.025	ABC
42315-1	22-20	.060/.100	.010	Pre-Tin Brass	.016	.150	.635	.250	.025	В
42236-1	22-20	.060/.100	.010	Pre-Tin Brass	.020	.150	.635	.250	.025	В
60091-1	22-18	.060/.100	.010	Phos. Bronze	.010	.150	.635	.250	.025	Α
60091-2	22-18	.060/.100	.010	Tin Plated Phos. Bronze	.010	.150	.635	.250	.025	Α
62005-1	22-18	.060/.100	.010	Pre-Tin Brass	.010	.150	.635	.250	.025	Α
60415-1	22-18	.060/.100	.010	Pre-Tin Brass	.012	.150	.635	.250	.025	Α
60118-1	22-18	.060/.100	.010	Pre-Tin Brass	.016	.150	.635	.250	.025	Α
60118-2	22-18	.060/.100	.010	Silver Plated Phos. Bronze	.016	.150	.635	.250	.025	Α
42657-1*	22-18	.060/.100	.010	Pre-Tin Brass	.016	.150	.635	.250	.025	ABC
42068-0	22-18	.060/.100	.010	Brass	.020	.150	.635	.250	.025	Α
42068-1	22-18	.060/.100	.010	Pre-Tin Brass	.020	.150	.635	.250	.025	Α
42068-3	22-18	.060/.100	.010	Phos. Bronze	.020	.150	.635	.250	.025	A
42068-4	22-18	.060/.100	.010	Tin Plated Phos. Bronze	.020	.150	.635	.250	.025	Α
42068-5	22-18	.060/.100	.010	Gold Plated Brass	.020	.150	.635	.250	.025	Α
42068-6	22-18	.060/.100	.010	Silver Plated Brass	.020	.150	.635	.250	.025	A
60461-2	22-18	.060/.100	.010	Brass	.025	.150	.635	.250	.025	Α
60461-3	22-18	.060/.100.	.010	Pre-Tin Brass	.025	.150	.635	.250	.025	Α
60461-5	22-18	.060/.100	.010	Pre-Tin Phos. Br.	.025	.150	.635	.250	.025	Α
60197-1	22-18	.060/.100	.010	Pre-Tin Brass	.032	.150	.635	.250	.025	Α
60577-1	22-18	.060/.100	.010	Pre-Tin Brass	.032	.150	.635	.250	.025	С
61938-1** 62387-1†	22-18	.060/.100	.010	Brass	.020	.150	.560	.250	.025	Α
60686-1*	22-18 or (2) 22	.060/.100 or (2) .070 max.	.010	Silver Plated Phos. Bronze	.016	.150	.635	.250	.025	ABC
62094-1	22-18	.090/.130	.010	Pre-Tin Brass	.020	.148	.635	.250	.022	Α
60291-1*	22-18	.120/.140	.010	Pre-Tin Brass	.020	.150	.635	.250	.020	ABC
60532-1	22-18	.120/.140	.010	Pre-Tin Brass	.020	.150	.635	.250	.020	Α
60729-1	22-18	.120/.140	.010	Pre-Tin Brass	.020	.150	.635	.250	.020	В
61634-1	22-18	.120/.140	.010	Brass	.032	.150	.635	.250	.020	В
61030-1	22-18	.120/.140	.010	Pre-Tin Brass	.016	.150	.635	.250	.020	В
42294-1*	22-18	.120/.140	.010	Pre-Tin Brass	.025	.150	.635	.250	.020	ABC
61158-1	22-18	.120/.140	.010	Pre-Tin Brass	.025	.150	.635	.250	.022	Α
61408-1	20-16	.060/.100	.010	Pre-Tin Brass	.020	.150	.635	.250	.025	Α
61400-1	20-16	.120/.140	.010	Pre-Tin Brass	.020	.150	.635	.250	.022	Α
61923-1	22-18	.120/.140	.010	Pre-Tin Brass	.012	.150	.635	.250	.020	Α
62050-1	20-16	.120/.140	.010	Pre-Tin Brass	.032	.150	.635	.250	.020	Α
62190-1	20-16	.150/.170	.010	Brass	.015	.150	.635	.250	.022	Α .
62191-1	20-16	.150/.170	.010	Tin Plated Brass	.020	.150	.635	.250	.022	A
*No Dimple.	**Side I			ture Applicator.						
Dimple.	Jide I	- Incoled	.v. minia	г.рр.ловсог.						

110

Series Receptacles



TERMINAL Number	WIRE SIZE	STYLE	STOCK THICK- NESS	MATERIAL & FINISH	FITS TAB	w	L	E	т	TAB Type Fits
42399-2	20-18 or (2) 20	Α	.010	Brass	.020	.150	.475	.250	.030	Α
42399-1	20-18 or (2) 20	Α	.010	Pre-Tin Brass	.020	.150	.475	.250	.030	Α
62345-1	20-18 or (2) 20	Α	.010	Pre-Tin Brass	.025	.150	.475	.250	.030	Α
60296-1	20-18 or (2) 20	Α	.010	Pre-Tin Brass	.012	.150	.475	.250	.030	Α
42398-1	20-18 or (2) 20	Α	.010	Pre-Tin Brass	.016	.150	.475	.250	.030	Α
60967-1	20-18 or (2) 20	Α	.010	Pre-Tin Brass	.016	.150	.475	.250	.030	В
42604-1*	20-18 or (2) 20	Α	.010	Pre-Tin Brass	.020	.150	.475	.250	.030	ΑВ
60601-1	20-18 or (2) 20	Α	.010	Pre-Tin Brass	.032	.150	.475	.250	.030	Α
42795-1*	20-18 or (2) 20	Α	.010	Pre-Tin Brass	.032	.150	.475	.250	.030	ΑВ
61277-1	20-18 or (2) 20	Α	.010	Brass	.020	.148	.475	.250	.028	-
61457-1	20-16	Α	.010	Pre-Tin Brass	.016	.150	.537	.250	.025	A
61360-1	16-14	В	.012	Pre-Tin Phos. Bronze	.032	.150	.475	.250	.025	С
61437-1	16-14	В	.012	Pre-Tin Phos. Bronze	.020	.150	.475	.250	.025	С
61818-1	24-22	Α	.010	Brass	.016	.138	.327	.140	.028	_

*No Dimple.

FLAG INSULATION SUPPORT

TERMINAL NUMBER	STYLE A	WIRE SIZE	INSULATION DIAMETER	STOCK THICK- NESS	MATERIAL & FINISH	FITS TAB	w	MAX.	E	T	FITS TAB TYPE
60605-1	Α	22-18	.065/.100	.012	Tin Plated Brass	.020	.150	.430	.200	.030	Α
61001-1	Α	22-18	.065/.100	.012	Tin Plated Brass	.016	.150	.430	.200	.030	Α
61372-1	Α	22-18	.065/.100	.010	Pre-Tin Brass	.020	.150	.430	.200	.030	Α
61530-1	Α	22-18	.065/.100	.010	Pre-Tin Brass	.025	.150	.430	.200	.030	Α
61971-1	Α	22-18	.065/.100	.010	Pre-Tin Brass	.032	.148	.430	.200	.030	Α
61459-1	Α	22-18	.065/.100	.010	Pre-Tin Brass	.016	.150	.430	.200	.030	Α
61070-1	В	22-18	.060/.100	.012	Tin Plated Brass	.020	.150	.430	.200	.030	Α
61070-2	В	22-18	.060/.100	.012	Brass	.020	.150	.430	.200	.030	Α
61481-1	В	22-18	.060/.100	.010	Pre-Tin Brass	.020	.150	.430	.200	.035	Α
62336-1	В	22-18	.060/.100	.010	Pre-Tin Brass	.032	.150	.430	.200	.035	Α
62003-1	С	22-18	.060/.100	.010	Brass	.020	.140	.600	.250	.025	Α
62003-2	С	22-18	.060/.100	.010	Tin Plated Bras	.020	.140	.600	.250	.025	Α
62374-1	С	22-18	.060/.100	.010	Tin Plated Brass	.025	.140	.600	.250	.025	Α

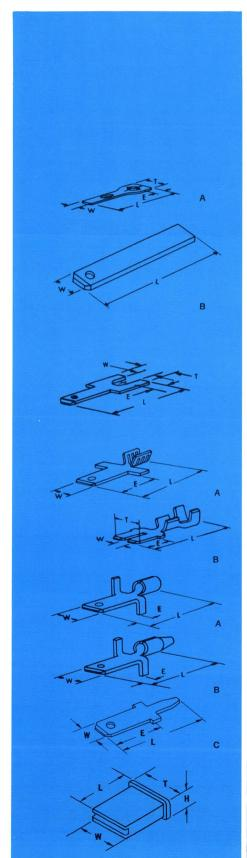
FLAG NON-INSULATION SUPPORT

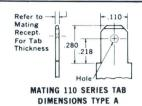
TERMINAL NUMBER	STYLE	WIRE SIZE	STOCK THICK- NESS	MATERIAL & FINISH	FITS TAB	w	MAX.	E	т	FITS TAB Type
60991-1	D	22-16	.012	Brass	.020	.150	.295	.150	.043	Α
60991-2	D	22-16	.012	Tin Plated Brass	.020	.150	.295	.150	.043	Α
61967-1	D	22-16	.010	Brass	.032	.150	.295	.150	.043	Α
61549-1	D	22-16	.010	Pre-Tin Brass	.020	.150	.295	.150	.043	. А
62321-1	D	22-16	.010	Pre-Tin Brass	.020	.150	.295	.150	.043	Α
62321-2	D	22-16	.010	Nickel Plated Brass	.020	.150	.295	.150	.043	Α

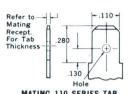
PIDG PRE-INSULATED RECEPTACLES TERMINAL NUMBER

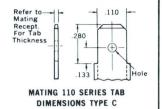
IERMINAL	MUMBER		INSULA-	STOCK	MATERIAL	INSULATION						FITS
LOOSE PIECE FORM	STRIP FORM	WIRE SIZE	TION DIAMETER	THICK- NESS	FINISH	MATERIAL & COLOR	FITS TAB	W	MAX.	E	T	TAB TYPE
61048-1**	61047-1	22-18	.100 max.	.012	Pre-Tin Brass	Nylon Trsp.	.016	.148	.734	.250	.025	Α
61060-1**	61059-1	22-18	.100 max.	.012	Pre-Tin Brass	Nylon Trsp.	.020	.148	.734	.250	.025	Α
60894-1**	60893-1	22-18	.100 max.	.012	Pre-Tin Brass	Nylon Trsp.	.032	.148	.734	.250	.025	Α
61255-1*	61254-1*	22-18	.110 max.	.012	Pre-Tin Brass	Nylon Trsp.	.032	.148	.734	.250	.025	A *
61678-1**	61677-1	22-18	.110 max.	.012	Pre-Tin Brass	Nylon-Black	.032	.148	.734	.250	.025	В
350626-1	350625-1	22-18	.100 max	012	Gold Plate Brass	ed Nylon Trsp.	.032	.148	.734	.250	.025	Α
350808-1	350807-1	22-18	.110 max	012	Tin Plated Brass	l Nylon Trsp.	.020	.148	.734	.250	.025	Α
61191-1	61190-1	16-14	.160 max.	.016	Pre-Tin Brass	Vinyl-Blue	.016	.160	.756	.250	.025	Α
61258-1*	61257-1*	16-14	.170 max.	.016	Pre-Tin Brass	Vinyl-Blue	.032	.160	.756	.250	.025	A*
*No Dimple	. **Av	ailable i	n tape mount	ed form								

*No Dimple. **Available in tape mounted for









DIMENSIONS TYPE B

MATING 110 SERIES TAB

TABS

TERMINAL NUMBER	STYLE	HOLE DIAMETER	STOCK THICK- NESS	MATERIAL & FINISH	w	L	E	т
40966	Α	.106	.016	Tin Plated Brass	.110	.655	.110	.220
42760-1*	Α	.106	.016	Tin Plated Brass	.110	.655	.110	.220
61139-1	Α	.084	.016	Tin Plated Brass	.110	.655	.110	.220
61493-1	Α	.089	.016	Tin Plated Brass	.110	.656	.109	.220
61935-1∆	Α	.106	.020	Tin Plated Brass	.110	.656	.109	.220
61935-2	Α	.106	.020	Brass	.110	.656	.109	.220
61517-1	В	.060	.032	Nickel Plated Steel	.110	.490	_	.110
42971-1	Α	.136	.016	Tin Plated Brass	.110	.655	.110	.220
60858-1*	Α	.136	.016	Tin Plated Brass	.110	.655	.110	.22
60837-1	Α	.136	.020	Tin Plated Brass	.110	.655	.110	.220
60336-1	Α	.170	.016	Tin Plated Brass	.110	.655	.110	.22

*No solder slot. Δ Dimple Hole

MECHANICAL TEST TABS

TERMINAL NUMBER	STOCK THICKNESS	MATERIAL & FINISH	w	L	E	Т
62061-1*	.020	Brass	.125	.570	.090	.295
62061-2*	.032	Brass	.125	.570	.090	.295
62061-3*	.016	Brass	.125	.570	.090	.295

*Mechanical test tab for use with AMP gauge number 100505.

WIRE CRIMP TYPE TABS

TERMINAL NUMBER	STYLE	WIRE	ZE DIAMETER NESS FINISH			w	L	E	T
61037-1	Α	28-26	_	.020	Brass	.110	.490	.280	_
61037-2	Α	28-26		.020	Tin Plated Brass	.110	.490	.280	·
62122-1	Α	22-18	()	.020	Pre-Tin Brass	.110	.485	.280	_
62122-2	Α	22-18		.020	Nickel Plated Brass	.110	.485	.280	_
62384-1	Α	22-18	_	.020	Pre-Tin Brass	.110	.565	.280	_
42293-1**	В	24-20	.120/.140	.025	Brass	.110	.780	.250	.270
42293-2**	В	24-20	.120/.140	.025	Tin Plated Brass	.110	.780	.250	.270

**Note: These Tabs mate with Receptacle No. 42294 only.

FASTON TABS FOR PRINTED CIRCUIT BOARD ONLY

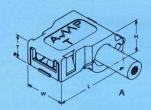
TERMINAL NUMBER	STYLE	STOCK THICKNESS	MATING HOLE DIA.	MATERIAL & FINISH	W	L	E
61134-1†	Α	.020	.060/.055	Pre-Tin Brass	.110	.490	.280
61968-2††	В	.020	.065	Pre-Tin Brass	.110	.490	.280
62073-1	В	.020	.070/.067	Pre-Tin Brass	.110	.490	.280
62144-1	В	.020	.066/.072	Pre-Tin Brass	.110	.490	.280
62395-1	С	.020	.040/.046	Pre-Tin Brass	.110	.490	.280

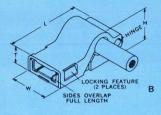
†Loose piece only. ††Staking machine available.

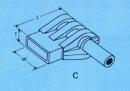
TAB CAPS

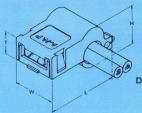
TAB SIZE	PART NUMBER	MATERIAL	COLOR	L	T	w	Н	
"250" Series .032 thick	360042-1	Nylon	Natural	.380	.380	.320	.15	
"187" Series .020 thick	360041-1	Nylon	Natural	.380	.320	.260	.15	

AMPIP/Post -Insulation Pods



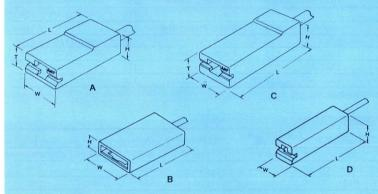


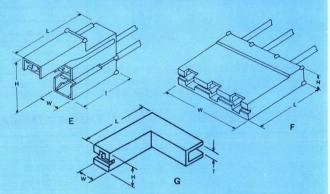




FLAG STYLE RECEPTACLE HOUSINGS

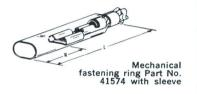
STYLE	PART NUMBER	TYPE	MATERIAL	COLOR	INSULATION DIAMETER	L	Т	W	Н	ACCEPTS TERMINAL*
А	1-480298-0	Continuous Strip	Nylon	Natural	.210 Max.	.787	.266	.448	.360	"250" Series Flag FASTON Receptacles 41531, 41532, 42144,
	1-480307-1	Loose Piece	Nylon	Natural	.210 Max.		A SILLA			42511, 60641, 60645
В	1-480296-0	Continuous Strip	Nylon	Natural	.140 Max.	.732	.180	.460	.315	"250" Series Flag FASTON Receptacles 60290, 60314, 60455
	1-480306-1	Loose Piece	Nylon	Natural	.110 Max.					Receptacies 60230, 60314, 60433
С	480019-6	Loose Piece	Vinyl	Blue	.150	.710	.210	.380	.400	"250" Series Flag FASTONS
D	1-480487-2	Loose Piece	Nylon	Natural	.175 Max.	.699	.230	.430	.320	"187" Series Flag FASTONS



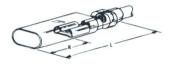


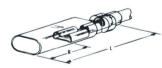
STRAIGHT STYLE RECEPTACLE HOUSINGS

STYLE	PART NUMBER	TYPE	MATERIAL	COLOR	INSULATION DIAMETER	L	T	W	H	ACCEPTS TERMINAL*
	1-480416-0	Loose Piece	Nylon	Natural Black						"250" Series FASTON Receptacles 41143, 41194, 41202, 41274, 41449, 41450, 41678, 41679,
Α	1-480416-1	Loose Piece	Nylon	Blue	— .200 Max.	.920	.260	.390	.282	41763, 41771, 41772, 42285,
	1-480416-3	Loose Piece	Nylon	Red						42286, 42400, 42510, 42640, 42643, 60650,60938, 61099,
	1-460416-4	Loose Fiece	Nyion	Reu						61107, 61324, 61368, 61375
В	1-480458-0	Loose Piece	Nylon	Natural	.125 Max.	.950	-	.570	.190	"250" Series FASTON Receptacles 42660, 42743, 42845, 60021, 60488, 60713, 61202
С	1-480418-0	Loose Piece	Nylon	Natural	.180 Max.	.775	.225	.338	.245	"205" Series FASTON Receptacle: 42197, 42198, 42258, 42298, 42432, 42680, 42709, 42710, 42712**, 42713, 42781, 61050
С	1-480435-0	Loose Piece	Nylon	Natural	.170 Max.	.775	.215	.308	.235	"187" Series FASTON Receptacle 42373, 42374, 42452, 42453, 42617, 60214, 60487, 60573, 60621, 60831, 61017, 61079, 61084, 61124, 61339
D	1-480417-0	Loose Piece	Nylon	Natural	.150 Max.	.790		.230	.225	"110" Series FASTON Receptacle 42067, 42068, 42236, 42294, 42315, 42398, 42415, 42570, 42604, 42657, 42795, 42847, 42946, 60118, 60197, 60230, 60291, 60296, 60415, 60729, 60967, 61030, 61400, 61408, 61410
E	360010-1	Loose Piece	Nylon	Natural	.170 Max.	1.405	.875	.317	.875	"187" Series FASTON Receptacle 42452, 42453, 42373, 42374, 42617, 60487, 60573, 60214, 60621, 60831, 61017, 61079, 61084, 61124, 61919
F	360011-1	Loose Piece	Nylon	Natural	_	.775	.225	_	.245	"205" Series FASTON Receptacle 42710, 42198, 42680, 42432, 42781, 42712-1, 42712-2, 42709, 61050, 42713, 42197, 42258, 60674,
G	360040-1	Loose Piece	Nylon	Natural		.550	.130	.225	.200	61070, 61481

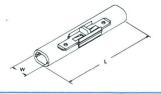












SULATION 1				
SLEEVE NO.	INSUL. MAX.	LENGTH	R	COLOR
380374-2	.280	1.825	.625	Natural
380374-3	.280	1.270	.070	Natural
380374-4	.280	1.600	.400	Natural
			1100	1100

OLD CRIMP	SLEEVES FOR "2	50" SERIES		
SLEEVE NO.	INSUL. MAX.	LENGTH	R	COLOR
380286-1	.140	1.577	.625	Natural
380286-2	.140	.937	.062	Natural
380286-3	.140	.937	None	Natural
380286-4	.140	1.110	.062	Natural
380425-1	.175	.937	.062	Natural
380425-2	.175	.937	None	Natural
380454-1	.190	1.577	.625	Natural
380454-2	.190	.937	.062	Natural
380454-3	.190	1.062	.062	Natural
380590-1	.190	1.577	.625	Black

COLD CRIMP	SLEEVES FOR '	'205" AND "187"	SERIES	
SLEEVE NO.	INSUL. MAX.	LENGTH	R	COLOR
380390-2	.125	.967	.156	Natural
380390-3	.125	.967	.093	Natural
380390-4	.125	1.320	.470	Natural
380390-5	.125	.812	None	Natural
380390-6	.125	.822	.062	Natural
380390-7	.125	.750	None	Natural
380583-1	.125	.967	.156	Red

COLD CRIMP SLEEVES FOR "110" SERIES							
SLEEVE NO.	INSUL. MAX.	LENGTH	R	COLOR			
380312-7	.150	.920	.062	Blue			
380434-1	.150	.720	None	Natural			
380434-2	.150	.920	.031	Natural			
380434-3	.150	.920	.156	Natural			
380434-5	.150	.920	.093	Natural			
380481-1	.090	.830	.093	Natural			
380621-1	.110	.920	.031	Natural			

LINE SPLICE	LINE SPLICE CONNECTOR FOR "250" SERIES								
SPLICE NUMBER	MATERIAL & FINISH	W	MAX.	MIN.					
321235	Plastic tube over brass tab	.391	2.093	.860					
321688	Plastic tube over tin plated brass tab	.390	2.093	.860					
*1-321235-0	Plastic tube over brass tab	.409	2.625	1.151					
*1-321235-1	Plastic tube over tin plated brass tab	.409	2.625	1.151					

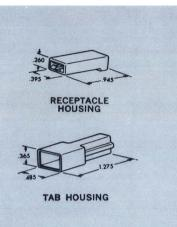
LINE SPLICE	CONNECTOR	FOR	"187"	SERIES	
					_

*Recommended for U.L. applications.

SPLICE NUMBER	MATERIAL & FINISH	W	L MAX.	MIN.
360035-1	Natural Nylon tube over brass tab	.345	1.750	_



250FASTIN-FASTON Series Connectors



RECEPTACLE	TAB	COLOR	MATERIAL
HOUSING NUMBER	HOUSING NUMBER		
480054-1	480053-1	Clear	Tenite
480054-2	480053-2	Black	Cycolac
480054-3	480053-3	Natural	Nylon
480054-4	480053-4	Black	Nylon
480054-5	480053-5	Red	Nylon
480054-6	480053-6	Green	Nylon
480054-7	480053-7	Blue	Nylon
1-480302-1	1-480301-1	Brown	Nylon
1-480302-2	1-480301-2	Yellow	Nylon
1-480302-3	1-480301-3	Orange	Nylon



RECEPTACLES

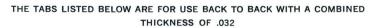
TERMINAL NUMBER	WIRE SIZE	INSULATION DIAMETER	STOCK THICK- NESS	MATERIAL & FINISH	FITS TAB	W	L	E	T
42281-1	18-14	.120/.160	.016	Brass	.032	.295	.750	.305	.080
42281-2	18-14	.120/.160	.016	Tin Plated Brass	.032	.295	.750	.305	.080
42281-3	18-14	.120/.160	.016	Silver Plated Brass	.032	.295	.750	.305	.080
60634-1*	18-14	.120/.160	.016	Brass	.032	.295	.750	.305	.080
42904-1	16-12	.150/.190	.016	Brass	.032	.295	.750	.305	.080
42904-2	16-12	.150/.190	.016	Tin Plated Brass	.032	.295	.750	.305	.080
42904-3	16-12	.150/.190	.016	Silver Plated Brass	.032	.295	.750	.305	.080
61127-1	16-12	.150/.190	.016	Nickel Plated Phos. Bronze	.032	.295	.750	.305	.080
60249-1	16-12 or (2) 16	.160/.210 or (2) .130 max.	.016	Brass	.032	.295	.750	.305	.080
60249-2	16-12 or (2) 16	.160/.210 or (2) .130 max.	.016	Tin Plated Brass	.032	.295	.750	.305	.080

*No front slot.



TABS

TERMINAL NUMBER	STYLE	WIRE SIZE	INSULATION DIAMETER	STOCK THICK- NESS	MATERIAL & FINISH	TAB THICK- NESS	w	L	E
42460-1	В	18-14	.120/.160	.016	Brass	.032	.250	1.105	.620
42460-2	В	18-14	.120/.160	.016	Tin Plated Brass	.032	.250	1.105	.620
42460-3	В	18-14	.120/.160	.016	Silver Plated Brass	.032	.250	1.105	.620
42460-4	В	18-14	.120/.160	.016	Tin Plated Phos. Bronze	.032	.250	1.105	.620
60702-2	В	18-14	.120/.170	.016	Brass	.032	.250	1.105	.620
60702-1	В	18-14	.120/.170	.016	Tin Plated Brass	.032	.250	1.105	.620
60701-1	В	14-10	.120/.170	.016	Tin Plated Brass	.032	.250	1.105	.620

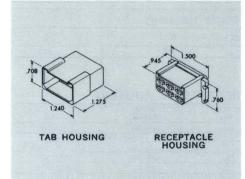


42580-1	С	18-14	.120/.145	.016	Brass	.016	.250	1.100	.620
42580-2	С	18-14	.120/.145	.016	Tin Plated Brass	.016	.250	1.100	.620
42580-3	С	18-14	.120/.145	.016	Silver Plated Brass	.016	.250	1.100	.620



250

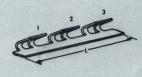
FASTIN-FASTON Series Connectors











SIX CIRCUIT CONNECTORS (Housings)								
RECEPTACLES HOUSING NUMBER	TAB Housing Number	COLOR	MATERIAL					
480003-5	480004-5	Natural	Nylon					
480194-1	480195-1	Brown	Nylon					
480194-3	480195-3	Yellow	Nylon					
480194-4	480195-4	Green	Nylon					
480194-5	480195-5	Blue	Nylon					
480194-7	480195-7	Gray	Nylon					
480194-8	480195-8	Black	Nylon					
480194-9	480195-9	Red	Nylon					
1-480281-0*	1-480282-0	Black	Nylon					

 $^{^{\}rm o}$ Same as 480194-8 except no mounting legs and copper stearate added in nylon material. Mates with all tab housings listed above.

RECEPTACLES

WIRE SIZE	INSULATION DIAMETER	STOCK THICK- NESS	MATERIAL & FINISH	FITS TAB	w	L	E	т
22-18	.060/.100	.012	Tin Plated Brass	.032	.295	.750	.305	.035
22-18	.085/.125	.012	Brass	.032	.295	.750	.305	.035
22-18	.085/.125	.012	Tin Plated Brass	.032	.295	.750	.305	.035
22-18	.085/.125	.012	Tin Plated Brass	.032	.293	.750	.305	.035
22-18	.085/.125	.012	Pre-Tin Brass	.032	.293	.750	.305	.035
18-14	.120/.160	.012	Brass	.032	.295	.750	.305	.035
18-14	.120/.160	.012	Tin Plated Brass	.032	.295	.750	.305	.035
18-14	.120/.160	.012	Silver Plated Brass	.032	.295	.750	.305	.035
18-14	.120/.160	.012	Pre-Tin Brass	.032	.293	.750	.305	.035
18-14	.120/.160	.012	Brass	.032	.295	.750	.305	.035
18-14	.120/.160	.012	Tin Plated Brass	.032	.295	.750	.305	.035
18-14	.120/.160	.012	Nickel Plated Steel	.032	.295	.750	.305	.035
16-12 or (2) 16	.160/.210 or (2) .130 max.	.012	Brass	.032	.295	.750	.305	.035
16-12 or (2) 16	.160/.210 or (2) .130 max.	.012	Tin Plated Brass	.032	.295	.750	.305	.035
16-12 or (2) 16	.160/.210 or (2) .130 max.	.012	Silver Plated Brass	.032	.295	.750	.305	.035
	22-18 22-18 22-18 22-18 22-18 22-18 18-14 18-14 18-14 18-14 18-14 18-14 16-12 or (2) 16 16-12 or (2) 16	SIZE DIAMETER 22-18 .060/.100 22-18 .085/.125 22-18 .085/.125 22-18 .085/.125 22-18 .085/.125 22-18 .085/.125 18-14 .120/.160 18-14 .120/.160 18-14 .120/.160 18-14 .120/.160 18-14 .120/.160 18-14 .120/.160 18-14 .120/.160 18-14 .120/.160 18-10 .120/.210 16-12 or .160/.210 or (2) 16 (2) .130 max 16-12 or .160/.210 or (2) 16 (2) .130 max 16-12 or .160/.210 or	Name Color Color	SIZE	Name	Name	Columb	SIZE DIAMTOR THICK NESS FINISH TAB W L E

^{*}No front slot and rib in lance.

TABS

TERMINAL NUMBER	WIRE SIZE	INSULATION DIAMETER	STOCK THICK- NESS	MATERIAL & FINISH	FITS TAB	W	L	E	т
60412-1	22-18	.060/.100	.016	Tin Plated Brass	.032	.250	1.105	.620	_
60294-1	22-18	.085/.125	.016	Brass	.032	.250	1.105	.620	_
60294-2	22-18	.085/.125	.016	Tin Plated Brass	.032	.250	1.105	.620	_
42098-1	18-14	.120/.160	.016	Brass	.032	.250	1.105	.620	_
42098-2	18-14	.120/.160	.016	Tin Plated Brass	.032	.250	1.105	.620	_
42098-3	18-14	.120/.160	.016	Silver Plated Brass	.032	.250	1.105	.620	

THE TABS LISTED BELOW ARE FOR USE BACK TO BACK WITH A COMBINED THICKNESS OF .032

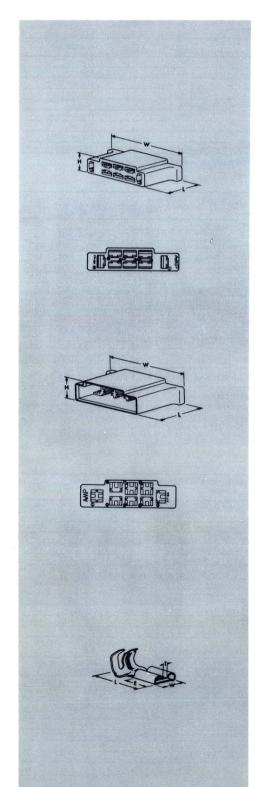
ı				11110	111200 01 .002				
ľ	42099-1	18-14	.120/.145	.016	Brass	.032	.250 1.105	.620	_
I.	42099-2	18-14	.120/.145	.016	Tin Plated Brass	.032	.250 1.105	.620	_
ľ	42099-3	18-14	.120/.145	.016	Silver Plated Brass	.032	.250 1.105	.620	
ı	42099-4	18-14	.1207.145	.016	Pre-Tin Brass	.032	.250 1.105	.620	

BRIDGING SPRINGS (Used in 6 Circuit Tab Housings)

SPRING NUMBER	MATERIAL	CONTACT POSITIONS	L	SPRING NUMBER	MATERIAL	CONTACT POSITIONS	L
42135-1	Brass	1 2 3	1.135	42139-1	Brass	1 — —	1.135
42135-2	Tin Plated Brass	1 2 3	1.135	42139-2	Tin Plated Brass	1 — —	1.135
42136-1	Brass	1 2 —	1.135	42140-1	Brass	— 2 —	1.135
42136-2	Tin Plated Brass	1 2 —	1.135	42140-2	Tin Plated Brass	— 2 —	1.135
42137-1	Brass	— 2 3	1.135	42141-1	Brass	— — 3	1.135
42137-2	Tin Plated Brass	— 2 3	1.135	42141-2	Tin Plated Brass	— — 3	1.135
42138-1	Brass	1 — 3	1.135	60642-1*	Brass	1 2 —	.950
42138-2	Tin Plated Brass	1 — 3	1.135	60648-1*	Brass	— 2 3	.950

^{*}Used to bridge Circuits 4, 5 and 6 only.

250FASTIN-FASTON Series Connectors



EIGHT	CIRCUIT	CONNECTORS	(Receptacle	Housing)		
HOUS Numi		COLOR	MATERIAL	W	н	L
48017	73-1	Natural	Nylon	2.125	.525	.945

PROPER TERMINAL PLACEMENT IN RECEPTACLE HOUSING

CIRCUITS	TERMINAL*	LOCKING DIMPLE	WIRE RANGE	INSULATION RANGE
1, 2, 3, 4, 7 & 8	42100	No	18-14	.120/.160
1, 2, 3, 4, 7 & 8	60253	No	16-12 or (2) 16	.160/.210 or (2) .130 max.
1, 2, 3, 4, 7 & 8	60295	No	22-18	.085/.125
1, 2, 3, 4, 7 & 8	60413	No	22-18	.060/.100
1, 2, 3, 4, 7 & 8	60717**	No	18-14	.120/.160
5 & 6	42281	Yes	18-14	.120/.160
5 & 6	42904	Yes	16-12	.150/.190
5 & 6	60249	Yes	16-12 or (2) 16	.160/.210 or (2) .130 max.

^{*}Note: For Dimensions, and Plating, refer to Terminal Specifications. **Rib in Lance and no Front Slot.

TAB HOUSING

HOUSING NUMBER	COLOR	MATERIAL	w	н	L
480174-1	Natural	Nylon	2.240	.640	1.275

PROPER TERMINAL PLACEMENT IN TAB HOUSING

CIRCUITS	TERMINAL*	LOCKING HOLE	WIRE RANGE	INSULATION RANGE
1 thru 8 (all)	42460	Yes	18-14	.120/.160
1 thru 8 (all)	60701	Yes	14-10	.120/.170
1 thru 8 (all)	60702	Yes	18-14	.120/.170
1, 2, 3, 4, 7 & 8	42098	No	18-14	.120/.160
1, 2, 3, 4, 7 & 8	60294	No	22-18	.085/.125
1, 2, 3, 4, 7 & 8	60412	No	22-18	.060/.100
1,7 & 8	42099(Back to back)	No	18-14	.120/.145
1,7 & 8	42580 (Back to back)	Yes	18-14	.120/.145

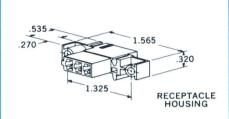
^{*}Note: For Dimensions, and Plating, refer to Terminal Specifications.

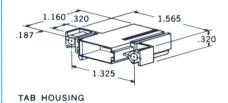
FLAG RECEPTACLE—for use with flag housings

TERMINAL NUMBER	WIRE SIZE	INSULATION DIAMETER	STOCK THICK- NESS	MATERIAL & FINISH	FITS TAB	w	MAX.	E	т
42284-1	18-12	.110/.210	.016	Brass	.032	.297	.670	.305	.065
42284-3	18-12	.110/.210	.016	Silver Plated Brass	.032	.297	.670	.305	.065
42284-4	18-12	.110/.210	.016	Phos. Bronze	.032	.297	.670	.305	.065
42284-5	18-12	.110/.210	.016	Tin Plated Phos. Bronze	.032	.297	.670	.305	.065
42372-1**	18-12	.110/.210	.016	Brass	.032	.318	.670	.305	.120
42372-3**	18-12	.110/.210	.016	Phos. Bronze	.032	.318	.670	.305	.120
42372-4**	18-12	.110/.210	.016	Tin Plated Phos. Bronze	.032	.318	.670	.305	.120

^{**}These receptacles to fit Faston tab affixed to .125 or .090 diameter pin.

187FASTIN-FASTON Modular Connectors









RECEPTACLE HOUSING NUMBER	TAB HOUSING NUMBER	COLOR	MATERIAL
1-480252-0	1-480251-0	Natural	Nylon
1-480252-1	1-480251-1	Brown	Nylon
1-480252-2	1-480251-2	Orange	Nylon
1-480252-3	1-480251-3	Yellow	Nylon
1-480252-4	1-480251-4	Green	Nylon
1-480252-5	1-480251-5	Blue	Nylon
1-480252-6	1-480251-6	Violet	Nylon
1-480252-7	1-480251-7	Gray	Nylon
1-480252-8	1-480251-8	Black	Nylon
1-480252-9	1-480251-9	Red	Nylon
	2-480251-0*	Natural	Nylon

^{*}Special mounting mates with all receptacle housings listed above.

RECEPTACLES


TERMINAL NUMBER	WIRE SIZE	INSULATION DIAMETER	STOCK THICK- NESS	MATERIAL & FINISH	FITS TABS	W	L	T
60435-1	20-16 or (2) 20	.090/.130 or (2) .110 max.	.012	Pre-Tin Brass	.016	.220	.750	.040
60435-3	20-16 or (2) 20	.090/.130 or (2) .110 max.	.012	Tin Plated Brass	.016	.220	.750	.040

TABS

TERMINAL NUMBER	WIRE SIZE	INSULATION DIAMETER	STOCK THICK- NESS	MATERIAL & FINISH	TAB THICK- NESS	w	L
60434-1	20-16 or (2) 20	.090/.130 or (2) .110 max.	.016	Pre-Tin Brass	.016	.145	.955
60434-3	20-16 or (2) 20	.090/.130 or (2) .110 max.	.016	Tin Plated Brass	.016	.145	.955

4 AMP

Terminals and Splices for Automatic Machine Application



The Ultra-Fast fully insulated FASTON Receptacle offers the advantages of a completely protected terminal at the applied cost savings attainable with high speed automatic termination equipment and the elimination of secondary operations.

Ultra-Fast, fully insulated FASTON Receptacles preclude the need for costly electrical safety interlocks or special protective shields to prevent shock hazards. In addition, electrical short circuits from exposed leads are eliminated even in equipment requiring close contact spacing maximizing circuit density.

The Ultra-Fast receptacle features a preinsulated nylon housing which completely encloses a .016 brass. tin-plated FASTON Receptacle. The FASTON Receptacle is recessed sufficiently within the housing to allow it's use in 1,000 volt applications. The front end of the terminal is designed for positive mating with a variety of tabs, including those with "dam bar" shoulders. The housing has a slotted membrane which is displaced by the tab's shoulder allowing proper engagement of tab and receptacle dimple detents while maintaining the fully insulated characteristic. Positive entry and lead-in of the tab is assured by the inner housing wall and the detent of the terminals lead-in rolls. This permits positive engagement, even in blind mating locations.

The funnel wire entry design prevents the wire strands from stubbing when the pre-stripped wire is inserted. The wire stop assures full insertion of the wire.

Quality control is easily maintained. The nylon housing is translucent allowing visual inspection of the termination. In addition, a crimp code is indented into the housing during the crimping operation which identifies that the proper crimp dies were used.

Depending on production requirements, AMP provides a complete selection of terminating equipment from the fully automatic AMPOMATOR lead making machine which measures, cuts, strips and terminates one or both ends of a lead at rates up to 3,900 per hour, depending on lead length, to precision engineered hand crimping tools for low volume applications.

For the exact application tooling to meet your production requirements, consult AMP Incorporated.

Ultra-Fast Fully Insulated FASTON Receptacle

Features

- One-piece fully insulated premier quality FASTON Receptacle
- Prevents shock and short hazards
- Insures correct lead-in of tab
- Insures full mating with a variety of tab styles including those with shoulders
- Funnel wire entry
- Wire stop
- Visual inspection of crimp
- Crimping die code
- Terminals are color coded by wire size
- Terminals contain wire size and tab size designation
- Application tooling available to meet production requirements

Performance Capabilities

- Wire secureness meets UL 486
- Wire pull out (crimp tensile) UL 486 22 AWG-10 lbs.
 20 AWG-16 lbs.
 18 AWG-20 lbs.
- 1,000 volt application capability



105°C, 600 volt recognized under the Component Program of Underwriters' Laboratories, Inc.

For detailed performance specifications see AMP Incorporated Product Specification 108–1043.

Note: All dimensions in inches.

Specifications subject to change. Consult AMP Incorporated for latest design specifications.

©Copyright 1976 by AMP Incorporated, Harrisburg, Pa. All international Rights Reserved. AMP Incorporated products covered by U.S. and foreign patents and/or patents pending. AMP, AMP-O-LECTRIC, AMPOMATOR, CERTI-CRIMP and FASTON—Trademarks of AMP Incorporated.

Housing

Insulation Guide

Ultra-Fast Fully Insulated **FASTON Receptacle**

Terminal Tab Slot 200 Carrier Strip Cutoff Wire Inspection Wire Stop Window Funnel Entry 855 Wire and Receptacle Size Identification Material:

Wire Crimp Area

Housing—nylon type 6/6, Color Red (Translucent) Terminal—Tin-plated brass

Series	Wire Size	Ins. Dia.	Mating Tab	Α	В	Strip Form Part No.	Loose Piece Part No.
187 Series	22-18 (stranded)	.135	.020 x .187	.175	.300	2-350799-2	2-350800-2
250 Series	22-18 (stranded)	.135	.032 x .250	.205	.370	2-350803-2	2-350804-2



AMPOMATOR Machine Model IV B

The AMPOMATOR automatic lead making machine is a high speed, high volume production unit which automatically feeds, measures and cuts wire, then strips and terminates one or both ends of the wire. The machine features completely adjustable lead length, strip length and operating speed. It is capable of producing up to 3,900 doubly terminated leads an hour, depending upon lead length.

AMP-O-LECTRIC Machine

The AMP-O-LECTRIC semi-automatic terminating machine is an easily moved, bench mounted unit designed to terminate a variety of reel-stored, open or closed barrel AMP products. The machine operates on standard 100 volt ac power and is cycled by a foot pedal. Since it operates as fast as the operator can insert the wire, up to 1,000 uniform, top quality terminations per hour are possible. The machine features ease of maintenance and high reliability at the lowest possible applied cost.


Application Tooling



For small production, prototype, experimental and servicing applications, CERTI-CRIMP hand tools are ideal. The ratchet device located between the tool handles keeps the tool pressure locked until the jaws are brought together under the precise pressure needed to form a perfect crimp.

4 AMP

Terminals and Splices for Automatic Machine Application



AMP Post Insulation ULTRAPODS

Now available for the first time anywhere, an insulation pod that can be applied automatically to straightor flag-type receptacles. AMP's Post Insulation ULTRAPOD, with its automatic mode of application, offers a faster, better, less expensive method of insulating pre-terminated receptacles than any conventional method being used today. It, too, is a top-quality product, constructed of type 66 nylon. Both the type 66 nylon material and the product are recognized under the component program of Underwriters' Laboratories Inc. The product is recognized at +105°C and 300 volts in accordance with their standard No. 486.

Many additional features are built into the Post Insulation ULTRAPOD to assure optimum reliability and flexibility. Included are: a closedentry front end to facilitate receptacle/tab mating; a design that eliminates the need for a special locking latch on the terminal; extreme compactness to permit smaller packaging; a versatile design which adapts to the most popular FASTON receptacles, including "187", "205"

and "250" Series straight-types as well as flag-type versions; plus the ability of each design to accept a wide range of wire sizes and insulation diameters.

As with all AMP products, AUTOMATION is the key to this highly advanced post-insulating technique. A specially designed AMP machine is used to ultrasonically weld the pre-formed insulation pod around the receptacle and over a portion of the conductor to establish a tough, permanently installed dielectric which also gives added insulation support for the terminated lead. ULTRAPODS in strip form are automatically fed from a reel, folded over each terminal to be insulated, ultrasonically sealed and cut off the carrier strip in one continuous applicator operation. Used as a separate unit, this unique machine can apply ULTRAPODS to pre-terminated receptacles at speeds up to 2000 per hour. Where much higher production rates are required. however, it can be installed on AMP's fully automatic Dual Wire, Single End Lead Machine forming an integral part of the machine's conveyorized lead making process.

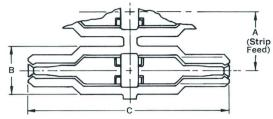
FEATURES

- Automatic machine application for lowest possible installed cost.
- Ultrasonic welding provides tough, permanently installed dielectric.
- Translucent U.L. approved type 66 nylon.
- Rated 300 volts at +105°C per U.L. Specification No. 486.
- Closed-entry front end facilitates receptacle/tab mating.
- Design eliminates need for special locking latch on terminal.
- Compact design permits smaller packaging.
- Design adapts to popular
 "Economy" and "Premier'
 FASTON receptacles—"187",
 "205" and "250" Series straighttypes; other designs available for
 flag-type receptacles upon request.
- Each design accepts wide range of wire sizes and insulation diameters.
- Confined terminal offers additional insulation support.
- Recognized under the component program of Underwriters' Laboratories Inc. Electrical File E13288

[©] Copyright 1972 and 1974 by AMP Incorporated. All International Rights Reserved. AMP Incorporated products covered by U.S. and foreign patents and/or patents pending.

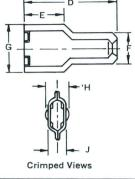
Specifications

Post Insulation ULTRAPODS

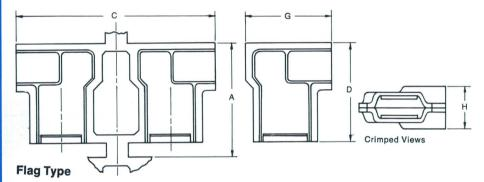


Straight Type

Material: U.L. approved type 66 nylon, .030 thick; color, natural




Receptacle Application	Max. Insulation		Dimensions								Part
	Dia.	Α	В	С	D	E	F	G	Н	J	Number
"250" Series Straight-Type (Economy Line)	.170	.600	.480	2.130	.970	.415	.375	.500	.245	.195	360020-1
"205" Series Straight-Type (Economy and Premier Line)	.170	.540	.420	1.850	.820	.375	.375	.440	.240	.170	360021-1
"250" Series Straight-Type (Premier Line)	.170	.600	.480	2.130	1.005	.480	.350	.500	.245	.210	360022-1
"187" Series Straight-Type (Economy Line)	.145	.540	.390	1.850	.820	.375	.330	.410	.215	.165	360023-1




Material: U.L. approved type 66 nylon, .030 thick; color, natural

Receptacle	Max. Insulation -	Dimensions									Part
Application	Dia.	Α	В	C	D	Е	F	G	Н	J	Number
"250" Series Flag-Type (Premier Line)	.210	.750	_	1.430	.730	_	_	.630	.280	_	36003
"187" Series Flag-Type (Economy Line)	.170	.710	_	1.110	.610	_	_	.370	.250	-	360030



This AMP machine is especially designed to apply strip form ULTRAPODS to preterminated FASTON receptacles. The insulation pods are automatically fed into the machine from a reel where each pod is folded over the terminal to be insulated, ultrasonically sealed and cut off the carrier strip. When used as a separate applicator where the terminated receptacles are hand fed into the machine, it can apply insulated pods to terminals at rates up to 2000 per hour. It also can be installed on an AMP Single End Lead Machine forming an integral part of the machine's fully automatic lead making process with a production capacity in excess of 3000 an hour.



Special Application Connectors



AMP FASTON 187 Series Commoning Blocks and In-Line Splices

Features

- Provides commoning points or add-on capabilities for later use in harness wiring
- Designed to meet U.L. requirements
- Saves time
- Four position blocks are stackable and have ridge for attaching to harnesses with AMP-TY cable ties
- One piece contact construction; commoned internally
- Accepts terminals on wires with insulation diameters up to .140"
- Wide range of complementary FASTON Tab and Receptacle products available

Note: All dimensions in inches.

Specifications subject to change. Consult AMP Incorporated for latest design specifications.

AMP FASTON 187 Series
Commoning Blocks and In-Line
Splices are unique time-saving
products for connecting FASTON
187 Series receptacles, and for
providing commoning points for
later use. These commoning blocks
and splices are especially useful in
harness wiring where accessories
may be added later without
changing a standard harness.

Available in two position splices and four position blocks, these versatile connectors are commoned internally, and are designed to meet U.L. requirements. The four position blocks are stackable to provide extra versatility, and have a ridge so that an AMP-TY cable tie may be used to hold them to a cable bundle.

In addition to providing add-on capabilities to cable harnesses, the commoning blocks may also be used to common wires coming in from various points in a harness to one running straight through.

Specifications

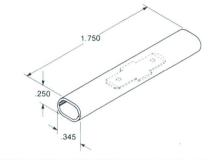
FASTON 187 Series Commoning Block

Part Number: 360025-1 Material: 6/6 Nylon Color: Natural

Insulation Diameter: .140" max.

Tab Thickness: .020"

FASTON 187 Series In-Line Splice



Part Number: 360035-1 Material: Thermoplastic

Color: Natural

Insulation Diameter: .160" Tab Thickness: .020"

Other FASTON **Terminal Products**



Part Number: 360041-1 Material: 6/6 Nylon Color: Natural

Fits any free-standing standard 187 Series tab, .020" thick

FASTON 250 Series Piggyback Receptacle and Tab



Part Number: Unfinished-62109-1; Tin plated—62109-2

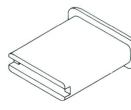
Material: Premilled brass—Receptacle thickness,

.016"; Tab thickness, .032" Wire Size Range: 18-14 AWG

Insulation Diameter Range: 120"-170"

The FASTON Piggyback Receptacle and Tab features one-piece construction with a solid tab for greater strength. Both receptacle and tab ends fit standard 250 Series terminals.

FASTON 250 Series Tab Cap



Part Number: 360042-1 Material: 6/6 Nylon

Color: Natural

Fits any standard 250 Series tab, .032" thick

Cross Reference

Printed Circuit Board (PCB) Receptacles — Section 14, Pages 146 and 147. Receptacles mounted in printed circuit board with configurations designed to accept .187 x .020 and .250 x .032 FASTON Tabs, plus various .250 x .016 thick terminals or prep-less termination of solid wire (24-22 AWG) using AMP's Insulation Displation Termination Technique.

