# Gadaptec

# TECHNICAL TRAINING SEMINAR

Rev. 2.6a



**Technical Training Seminar** 




# TECHNICAL TRAINING SEMINAR

Rev. 2.6a

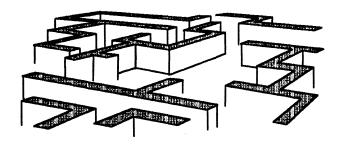


#### Seminar Agenda

- Section A: Welcome to Adaptec Training
  - **◆** General Introductions
  - **♦** Course Overview



- Section B: Adaptec Support Systems
  - **◆ Customer Hotline**
  - **◆ Interactive Fax**
  - ◆ Technical support FAX number
  - ♦ Bulletin Board System
  - **◆ Disti Hotline**
  - **♦ Literature Hotline**
  - **♦** Software Hotline



#### Seminar Agenda (cont.)

- Section C: SCSI Review
  - **♦ SCSI Basics**
  - **♦** SCSI Features
- Section D: Board Level Products
  - ◆ AHA-1540C/1542C ISA-to-SCSI bus master host adapter
  - ◆ AHA-1640 Microchannel-to-SCSI bus master host adapter
  - ◆ AHA-1740A/1742A/1744 EISA-to-SCSI bus master host adapter
  - ◆ SCSI Connections host adapters, including
    - ▲ AHA-1510/1520/1522
    - **▲** Trantor products

#### Seminar Agenda (cont.)

- Section E: Adaptec Software
  - ASW-EZSCSI DOS/Windows software w/AHA ASPI Managers
  - SCSI Works DOS/Windows software w/Connections line ASPI Managers
  - ASW-1220/1420 IBM OS/2 v1.3 drivers
  - ASW-1240, ASW-1440 Novell NetWare drivers
  - ASW-1250, ASW-1450 SCO Unix drivers
- Section F: Third Party/Operating System support

## **Technical Training Information**

- Organized into sections
- Information of a more technical nature is indicated by a symbol

#### Section B: Adaptec Support Systems

- Adaptec's Telephone Technical Support
  - ◆ End User oriented
  - **◆** Tiered structure with escalation
  - ◆ M-Th 6:00a-5:00p PST, F 6:00a-3:00p PST
  - ◆ Tel: 800-959-7274--Call Early!
- Adaptec's Interactive Fax Service
  - ◆ Inbound and Outbound Service
  - ◆ Outbound for documents, Tel: 408-957-7150
  - ◆ Inbound for problem descriptions
  - ♦ Inbound No.: 408-945-6776
- Distributor (Disti) Line
  - ◆ Special faster-access line for **You** only
  - ◆ Special unit assigned to deal with your calls
  - ◆ Distributor access code \_\_\_\_






#### Literature Hotline

♦ It's all free!

◆ Tel: 800-934-2766

◆ Hours: M-F, 5:00a-6:00p PST

◆ See separate list for available publications



#### Software Hotline

● Hours: M-F, 5:00a-6:00p PST

● Tel: 800-442-7274

● Current version software and upgrades (including Adaptec EZ-SCSI, ASW-1240/1440, >gig EPROM upgrades for the 154xB/174xA, ASW-UPGRADE, ASPI Developer's Kit)









# Trantor Technical Support

- 510-770-1400, option 1
- Primarily end user calls
- Trantor BBS 510-656-5159 (up to 14,400 bps)
- Compuserve Forum in CD-ROM Vendors (June 1993)
- National Videotext Forum (June 1993)
- Informal support on GEnie and America Online



# Telephone Numbers Summary <u>Adaptec</u>

Adaptec Main Number (408) 945-8600 or

(800) 869-8883

Adaptec Technical Support (800) 959-7274 (SCSI) or

(408) 945-2550

Adaptec Interactive FAX (408) 957-7150

Adaptec Tech. Support FAX (408) 945-6776

Adaptec BBS (408) 945-7727

Adaptec Literature Number (800) 934-2766

Adaptec Software Number (800) 442-7274 (SCSI) or

(818) 365-6264

#### **Trantor**

Trantor Technical Support (510) 770-1400 option 1

**Trantor Main Number** (510) 770-1400

Trantor BBS (510) 656-5159

# Adaptec Technical Support Bulletin Board Service (BBS)


- General Description
- Quick Help hot keys
- File Libraries
- Email feature
- Special Interest Group feature (SIGs)
- BBS File Listing
- Software: *The Major BBS* by Galacticomm





## **Technical Description**

- The phone number is (408) 945-7727
- The settings are:
  - ♦ 1200, 2400, or 9600 baud
  - ♦ 8 data bits
  - ♦ 1 stop bit
  - ◆ no parity
- There are 12 lines available
- The BBS operates 23 hours a day, 7 days a week





#### File Libraries

- There are currently 12 different File Libraries
- Files are downloaded from here

Main

**EISASCSI** 

Novell

**SCSIkit** 

Adaptec

**Fmtutils** 

**Obsolete SCSIlib** 

**ASPI** 

Misc

OS<sub>2</sub>

**Upgrade** 









#### **Electronic Mail**

- Customers can get technical support
- Customers can communicate with each other
- Convenient method of selectively transmitting files

## **BBS** File Listing

- o Complete file listing distributed the first week of every month
- o Updated listing distributed the third week of every month
- o List can be "broadcast" faxed



# Special Interest Groups (SIGs)

- This is an open forum where customers can discuss issues
- Available SIGs include:

Hello

DOS

**WINNT** 

Novell

Hardware

**ASPIDEV** 

OS<sub>2</sub>

**UNIX** 



# **Section C:**

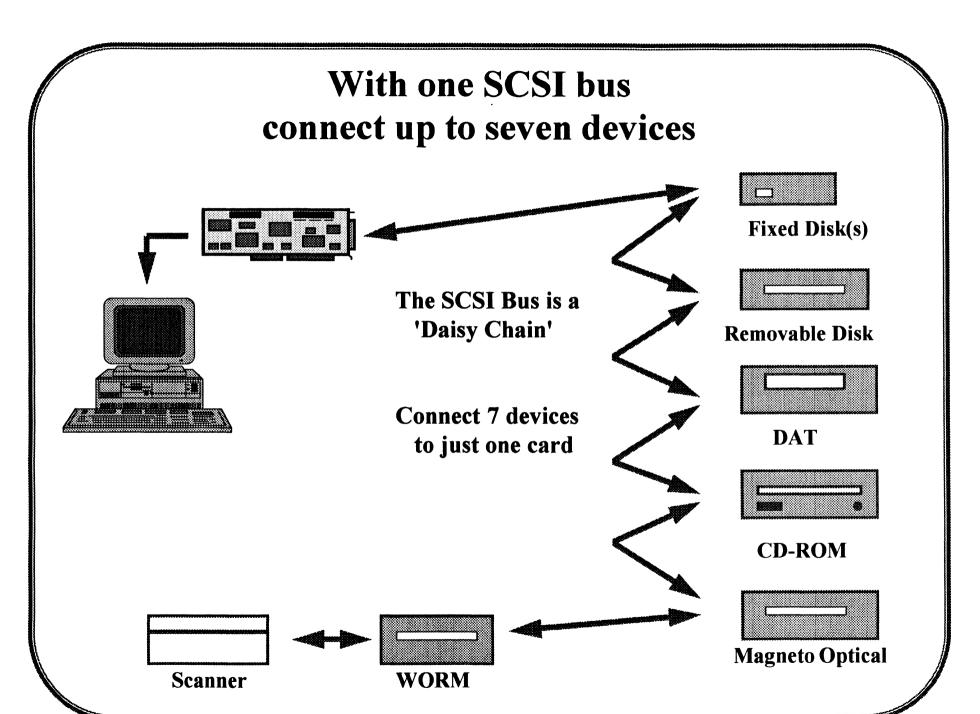
# **SCSI Overview**



# What is "SCSI?" Why is SCSI so popular?

"SCSI" stands for "Small Computer Systems Interface" and is pronounced scuzzy

SCSI is a fast, intelligent, multitasking I/O <u>bus</u> that can connect many different types of peripherals using only one host adapter



# Applications are driving the development of new SCSI Peripherals

Peripherals
Types of SCSI Peripherals available today:

- Fixed Disks: Many types, capacities, and sizes.
- Removable Magnetic Disks: IOMega, Syquest, etc.
- Removable Optical Disks: Erasable (MO) or Write Once (WORM)
- New <u>high capacity floppies</u> (e.g. Floptical)
- Tape: QIC, DAT (4 mm 1.3 GB, or 8 mm 2.3 GB)
- CD-ROM: Data, audio, multi-media, Photo CD, XA
- Printers
- Scanners
- New technologies that are yet to appear

## **Progress of SCSI Spec**

- SCSI (SCSI-1)
  - X3.131-1986 is the ANSI spec number for SCSI-1
- CCS (Common Command Set) Rev 4B
  - Disk drive manufacturers defined subset of standard SCSI commands for disk drives
- SCSI-2
  - Refined but compatible with SCSI-1, Includes CCS
  - New performance options ("Wide" and "Fast" SCSI)
  - Added new device models and their command sets
  - X3T9.2/86-109 Rev 10h (SCSI-2) is now Final
- SCSI-3 is well under way
  - 16 bit Wide SCSI on a single 68 pin connector
  - New physical interface for serial or fiber optics

1 - 2 - 3

#### **SCSI-2 Features**

SCSI-2 added some options. A given device may not implement all the options, but it is still SCSI-2!

- Wide SCSI Option: 1, 2, or 4 bytes wide. Need two connectors (A/B) or (P/Q). A=50, B=68, P=68, Q=68 conductors
- New High Density connector alternative.\*
- Fast SCSI Option. Transfer speeds up to 10 MTransfers/sec.\*
- New 'Active Terminator.'\*
- Command Queuing (let disk optimize order of I/O requests).\*
- Tagged Queuing (let target optimize order of I/O requests).\*
- Extended Contingent Allegiance (provides for error recovery).
- Intelligent Caching on the target.
- Asynchronous Event Notification.

\*This option is implemented on the AHA-1740A/42A/44.

#### So what is SCSI-3?

# SCSI-3 is still under development and will add even more features...

- o 8 or 16 Bit Data Path on one single 68 pin connector (P).
- o 32 bit Data Path 'Option' using two 68 pin connectors (P/Q).
- o 32 bit Data Path on one 110 pin connector (L).
- o More than 8 controllers on a SCSI bus.
- o Longer cable lengths.
- o Fairness (ensure that lower priority SCSI devices get to use the bus).
- o More (enhanced) command sets (DAT, File Server).
- o Alternate physical layers (Fiber Optic Option / Packetization).
- o Autoconfiguration (Dynamic Address Allocation)
- o Auto Sense.

# **Host Adapter Features**

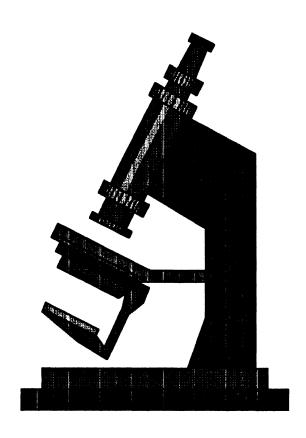
- Disconnect / Reconnect
- Synchronous vs. Asynchronous
- Scatter / Gather on Reads / Writes
- Queued I/O Requests
  - **◆ Command Queuing**
  - **◆ Tagged Queuing**
- Zero Latency Reads







# SCSI: Digging Deeper...



#### SCSI Bus Address / Luns

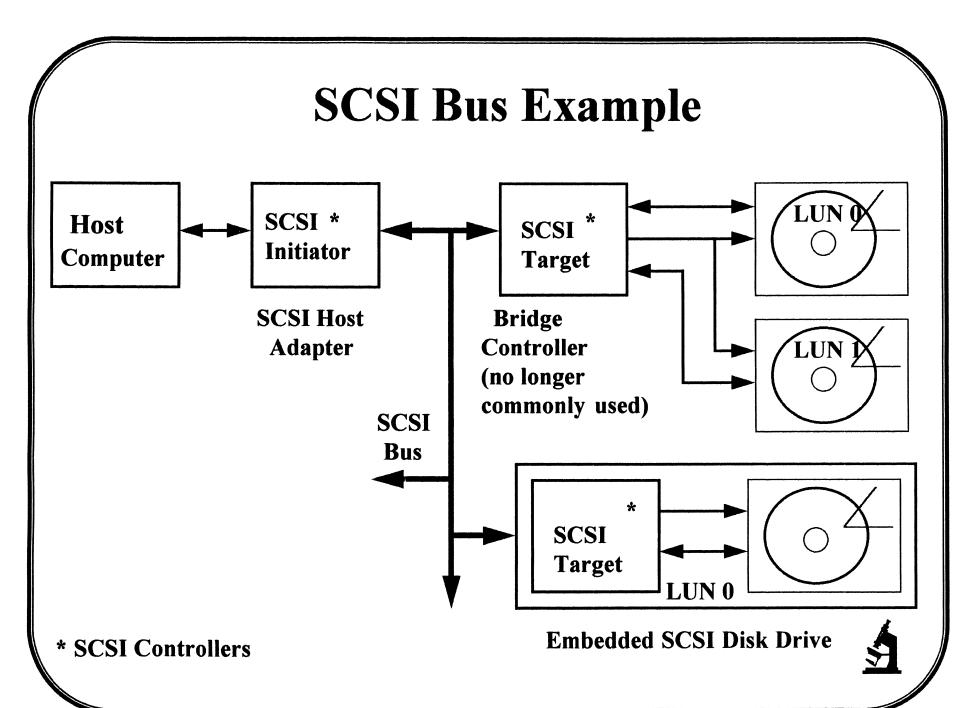
- 1 SCSI Bus can support up to eight (8) SCSI controllers.
- 1 Each controller can be an INITIATOR or TARGET.
- Each controller can control up to eight (8)
  Logical Units.
- An embedded SCSI drive is a target SCSI controller with only one Logical Unit (the HDA).

#### **CONCLUSIONS:**

- SCSI can support up to 64 devices max (bridge controllers are required).
- A total of one host adapter and seven embedded drives is more common.







#### **SCSI Bus Termination**

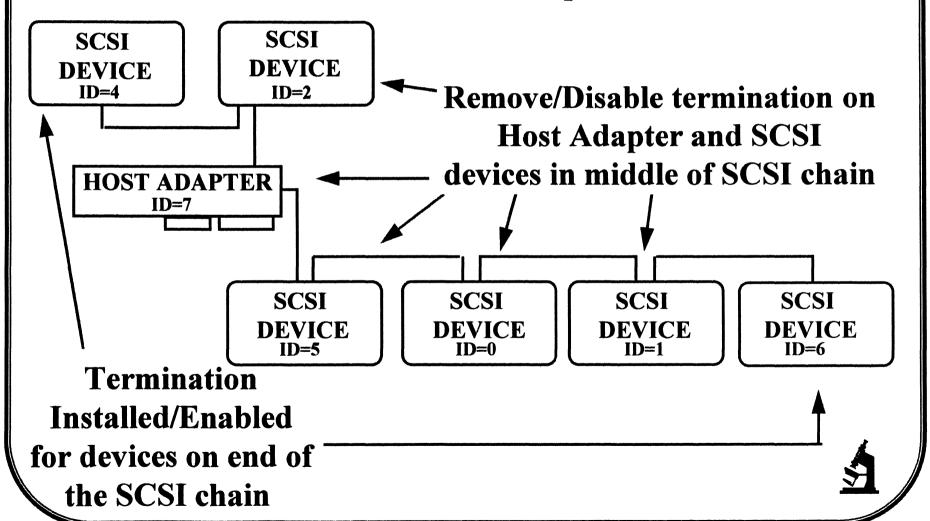
- On any SCSI Bus, ONLY two terminator (sets) should be enabled (independent of the device SCSI ID).
- Question of what device supplies terminator power.
  - ◆ Adjusting this could solve a connection problem
- Terminators need to be removed (or disabled) from host adapter when both internal & external connections are used.





#### **SCSI Bus Termination**

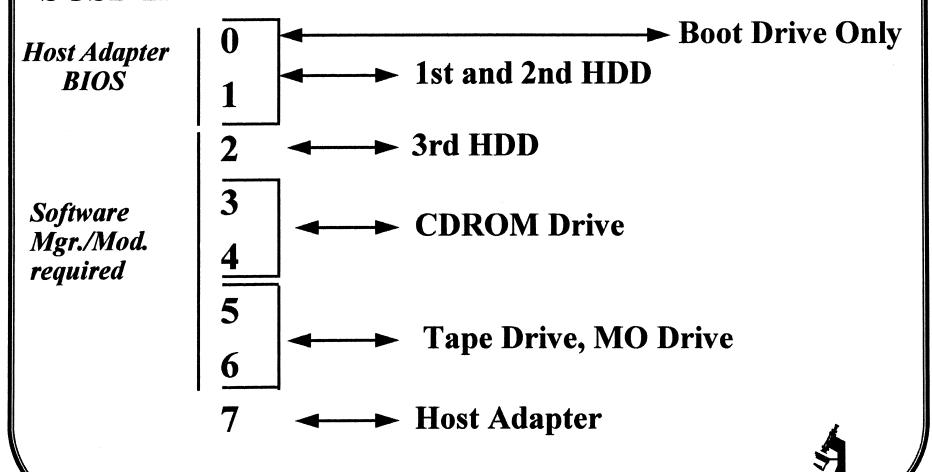
- Only two SCSI devices may be terminated per SCSI Bus
- Each SCSI device must have a unique SCSI ID



#### Recommended SCSI Bus IDs

(many other configurations are possible)

#### **SCSI ID**





#### Disconnect/Reconnect

**Host Adapter** 

WITHOUT DISCONNECT

Initiator must hold until Target 0 has completed the process

Target 0

WITH DISCONNECT

Initiator can have Target 0 reconnect later when data is ready. This will free Init to connect to Target 1

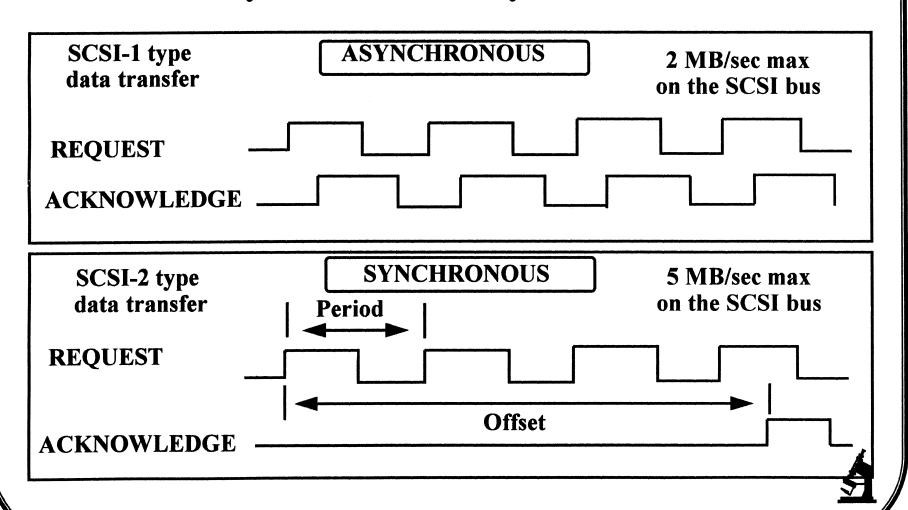
Greatly increases throughput in multitasking operating systems!

Target 1

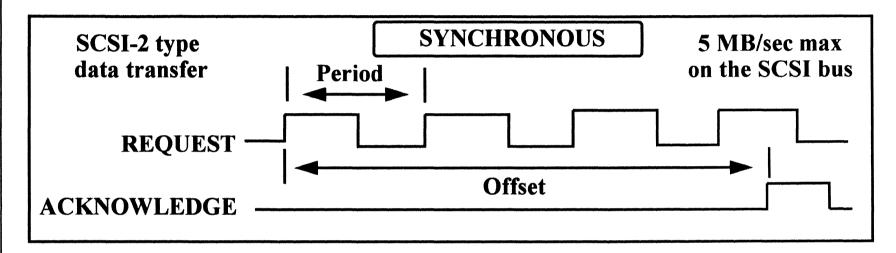


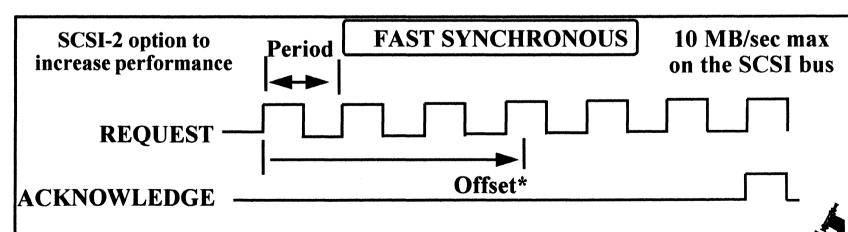
#### **Adaptec's SCSI Host Adapter Features**

#### **Synchronous and Asynchronous**



#### Adaptec's SCSI Host Adapter Features Standard Synchronous and FAST Synchronous



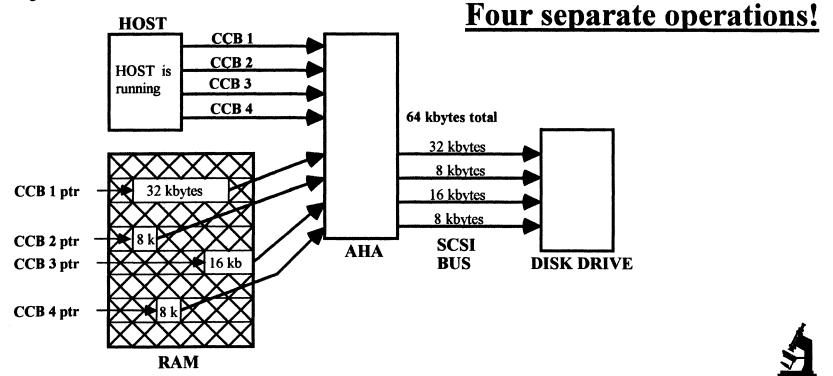


Cutting the period in half doubles the synchronous transfer rate!

\* Actual default offset is 7 bytes.

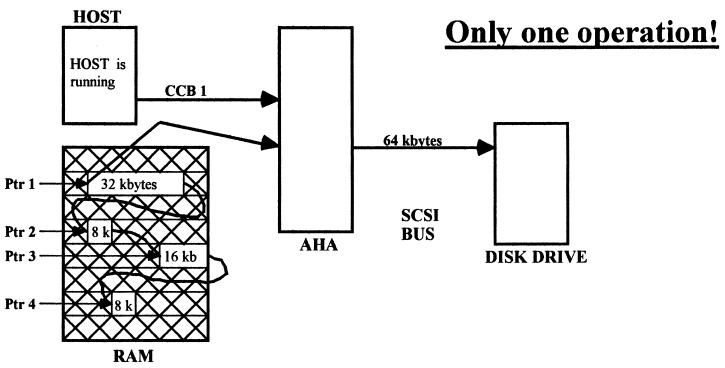
## Without Scatter/Gather

EXAMPLE: 64 KByte Write to disk. Largest contiguous 'free' physical memory is less than 64 KBytes.



### With Scatter/Gather

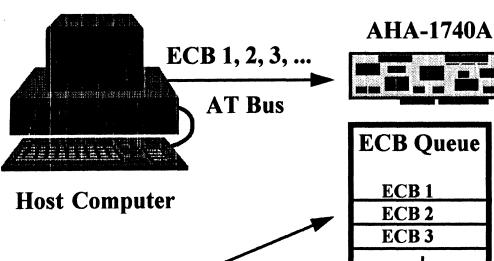
EXAMPLE: 64 KByte Write to disk. Largest contiguous 'free' physical memory is less than 64 KBytes.



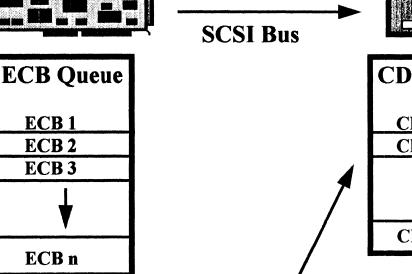


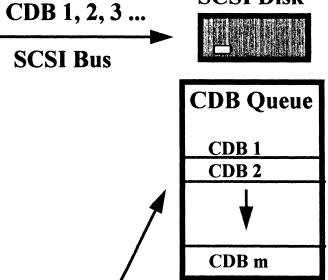
## **Queued I/O Requests**

on the SCSI Host Adapter (Command Queuing) and on the disk drive (Tagged Queuing)



AHA queues up ECBs as they come from Host. Overhead to begin execution of next ECB is greatly reduced.





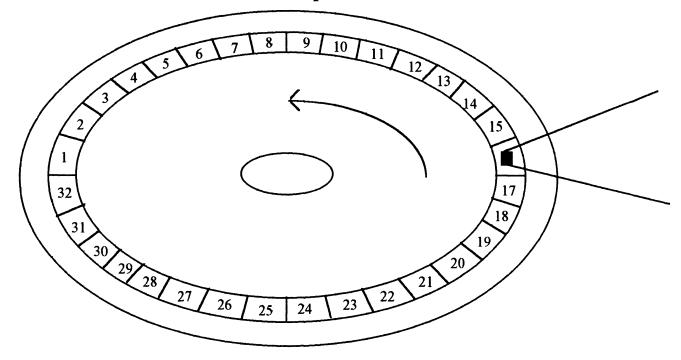
**SCSI Disk** 

Disk queues Tagged CDBs from AHA-1740A and executes them in optimum order.

## Zero Latency Read

#### minimizes rotational latency

It takes 16.67 msec to rotate the platter around one time.



Without ZLR You Lose 8.33 msec on a full track read.

With ZLR you start reading data immediately.






	÷
	•
	•

### Section D: Board Level Products



# Adaptec Provides SCSI I/O Solutions for Low Cost Systems ...



**Notebook or Laptop** 




**AHA-1510** 



CD-ROM




Mini-SCSI




Tape

### ... High Performance Systems



EISA System used as Unix/Xenix, CAD Workstation, or NetWare File Server



AHA-1740A AHA-1744



**Fixed Disks** 



Disk Array



QIC or DAT tape

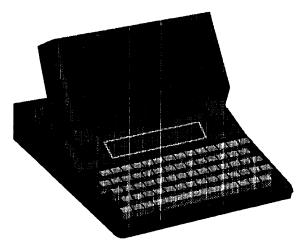


**CD-ROM** 




**Magneto Optical** 


### ... and everything in between



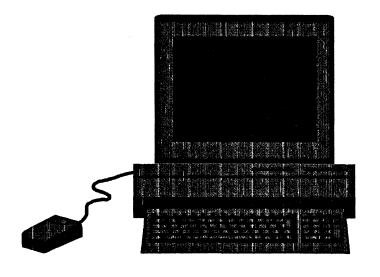
Laptop -- AHA-1510, 1520, 1522



Microchannel -- AHA-1640



Various AT (ISA) machines AHA-1540, 1542



### Adaptec High Performance SCSI Host Adapters

#### **High Performance EISA-to-SCSI Host Adapters:**

- AHA-1740A Bus Master EISA-to-Fast SCSI Host Adapter
- AHA-1742A Bus Master EISA-to-Fast SCSI Host Adapter with floppy
- AHA-1744 Bus Master EISA-to-Fast SCSI Host Adapter (Differential SCSI)

#### High Performance AT-to-SCSI Host Adapters:

- AHA-1540C Bus Master AT-to-SCSI Host Adapter
- AHA-1542C Bus Master AT-to-SCSI Host Adapter with floppy

#### High Performance Microchannel-to-SCSI Host Adapters:

AHA-1640 Bus master Microchannel-to-SCSI Host Adapter



### **Adaptec Connections SCSI Host Adapters**

#### 16 bit ISA-to-SCSI Host Adapters:

• AHA-1510 AT-to-SCSI Host Adapter 'chip-on-a-board'(AIC-6260 based)

• AHA-1520 AT-to-SCSI Host Adapter with BIOS (AIC-6260 based)

• AHA-1522 AT-to-SCSI H/A with BIOS + floppy (AIC-6260 based)

#### 16 bit Microchannel-to-SCSI Host Adapters:

• T228 Microchannel-to-SCSI non-Busmastering Host Adapter

#### Parallel-to-SCSI Host Adapters:

T348 MiniSCSI Plus for standard parallel ports

• T358 MiniSCSI EPP for Enhanced Parallel Ports (EPP)

#### PCMCIA-to-SCSI Host Adapters:

● T460 PCMCIA-to-SCSI Host Adapter



### **Complete SCSI Kit Solutions**

◆ The MultiMedia Connection

Complete AHA-1510 AT-SCSI HA Kit for CDROM, et. al. Applications

**♦ The SCSI Direction** 

Complete AHA-1522 AT-SCSI HA Kit

**♦ The SCSI Direction Plus** 

SCSI Direction plus Corel SCSI S/W for General SCSI Device Support

**♦ The SCSI Master** 

Complete AHA-1542C AT-SCSI High-Performance HA Kit

**◆ The SCSI Master Plus** 

**SCSI Master plus Corel Applications Module** 

**♦ The SCSI Channel** 

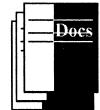
Complete AHA-1640 Micro Channel - SCSI HA Kit

**◆ The EISA SCSI Master** 

Complete AHA-1742A EISA-Fast SCSI High Performance HA Kit

**◆ The Floptical Connection** 

Complete AHA-1522FS AT-SCSI HA Kit for Floptical Drives











### All of the kits contain...

• Complete Hardware and Software Installation Documentation (user's manual and installation guide)



• Internal SCSI Flat Ribbon Cable



• Alternative Bracket (except the SCSI Channel)







Software

### The "SCSI Direction"

- Adaptec AHA-1522 AT-to-SCSI Host Adapter
- Adaptec ASW-EZSCSI, which includes ASPI2DOS.SYS and CD-ROM support
- Adaptec ASW-1400 ASPI Novell NetWare Manager for NetWare 286 v2.15, 386 v3.1, and v3.11, and IBM OS/2 v1.1 and v1.3










### The "SCSI Direction Plus"

- Adaptec AHA-1522 AT-to-SCSI Host Adapter
- •Adaptec ASW-1400, which includes DOS, OS/2 and NetWare support
- ASW-500 v1.1, equivalent to Corel SCSI v1.01c













### The "SCSI Master"

- Adaptec AHA-1542C AT-to-SCSI Host Adapter
- Adaptec ASW-EZSCSI, which includes ASPI4DOS.SYS and CD-ROM support
- Adaptec ASW-1420 ASPI OS/2 1.3 Manager for IBM OS/2 v1.3
- Adaptec ASW-1440 ASPI Novell NetWare Manager for NetWare 286 v2.15 and v2.2, and 386 v3.0, v3.1, and v3.11











### The "SCSI Master Plus"

- Adaptec AHA-1542C AT-to-SCSI Host Adapter
- Adaptec ASW-1400, which includes DOS, OS/2 and NetWare support
- ASW-500 v1.1, equivalent to Corel SCSI v1.01c












### The "SCSI Channel"

- Adaptec AHA-1640 Microchannel-to-SCSI Host Adapter
- Adaptec ASW-EZSCSI, which includes ASPI4DOS.SYS and CD-ROM support
- Adaptec ASW-1440 ASPI Novell NetWare Manager for NetWare 286 v2.15 and v2.2, and 386 v3.0, v3.1, and v3.11










### The "EISA SCSI Master"

- Adaptec AHA-1742A EISA-to-SCSI Host Adapter
- Adaptec AHA-C174 Configuration and Download Utilities
- Adaptec ASW-EZSCSI, which includes ASPI4DOS.SYS and CD-ROM support
- Adaptec ASW-1420 ASPI OS/2 1.3 Manager for OS/2 v1.3
- Adaptec ASW-1440 ASPI Novell NetWare Manager for NetWare 286 v2.15 and v2.2, and 386 v3.0, v3.1, and v3.11
- Adaptec ASW-1450 SCO Unix Manager for SCO Unix 3.2.2






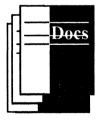


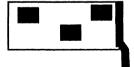


### The "Multimedia Connection"

- Adaptec AHA-1510 AT-to-SCSI Host Adapter
- Adaptec ASW-EZSCSI, which includes ASPI2DOS.SYS and CD-ROM support










### Introducing ....

# CADAPTEC J. COMPECUOIS

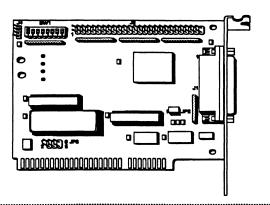


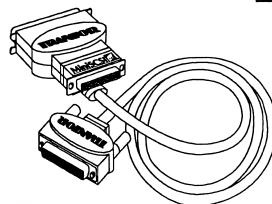
### Trantor-brand product offering:

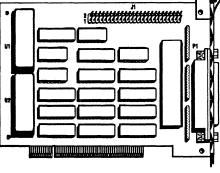




- **♦** Comprehensive software package
- **♦ ISA and MCA SCSI adapters**
- **♦** Parallel-to-SCSI adapters







**adaptec** 

# Connections

AHA-1510 16 bit ISA Adapter AHA-1520/1522 16 bit ISA Adapter with BIOS

# T338 MiniSCSI - parallel to SCSI host adapter

T348 MiniSCSI Plus bidectional parallel port to SCSI T358 MiniSCSI EPP T130 8 bit ISA Adapter with BIOS T260 Micro Channel 16 Bit T460 SlimSCSI 16 bit PCMCIA SCSI

### T338 MiniSCSI

- Original Design Unidirectional operation
- Passes printer through when T338 is powered
- Up to seven SCSI devices can be connected
- Requires SCSI Termination Power
- Requires standard 25 to 50 pin Macintosh compatible cable
- Reads in nybble mode, writes byte-wide
  - Read is approx 75K/sec, Write is approx 150K/sec

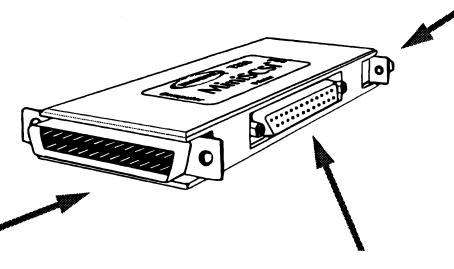






### T338 MiniSCSI

Connect this up to the parallel port on your computer



25 pin to 50 pin cable goes here

Printer pass through goes here

### SCSIworks! ASPI Bundle

comes with the every Trantor product, and includes...

- ASPI Managers, OS/2, Windows NT, and Novell NLM for Trantor SCSI adapters
- CD-ROM
- Hard Disk, Magneto-Optical
- Removable (SyQuest, Bernoulli, Floptical)
- HP ScanJet scanner driver
- Tape Mate II and Music Box applications
- MediaVision Pro Audio Spectrum / Sigma Designs WinStorm ASPI

### T338 MiniSCSI Installation

- 1. Connect the T338 to an available parallel port. If there is a printer already attached, connect that to the printer bypass on the side of the T338.
- 2. Connect the SCSI cable, DB25 to 50 pin SCSI from the T338 to the SCSI peripheral. The T338 is always terminated. The other end of the cable must be terminated.

### T338 MiniSCSI Troubleshooting

- 1. The printer bypass will only work if the SCSI peripheral is powered up.
- 2. The SCSI peripheral must be supplying terminator power, since the T338 does not provide terminator power.

## Relative Performance of Parallel host adapters

	Uni-directional Parallel Port	Bi-directional Parallel Port	Enhanced Parallel Port
T338 MiniSCSI	75 KB/sec Read 150 KB/sec Write	75 KB/sec Read 150 KB/sec Write	75 KB/sec Read 150 KB/sec Write
T348 MiniSCSI Plus	75 KB/sec Read 150 KB/sec Write	240 KB/sec Read 240 KB/sec Write	240 KB/sec Read 240 KB/sec Write
T358 MiniSCSI EPP	75 KB/sec Read 150 KB/sec Write	240 KB/sec Read 240 KB/sec Write	800 KB/sec Read 800 KB/sec Write



# Connections Connections

AHA-1510 16 bit ISA Adapter AHA-1520/1522 16 bit ISA Adapter with BIOS T338 MiniSCSI - parallel to SCSI host adapter

### T348 MiniSCSI Plus bidectional parallel port to SCSI

T358 MiniSCSI EPP T130 8 bit ISA Adapter with BIOS T260 Micro Channel 16 Bit T460 SlimSCSI 16 bit PCMCIA SCSI



### T348 MiniSCSI Plus

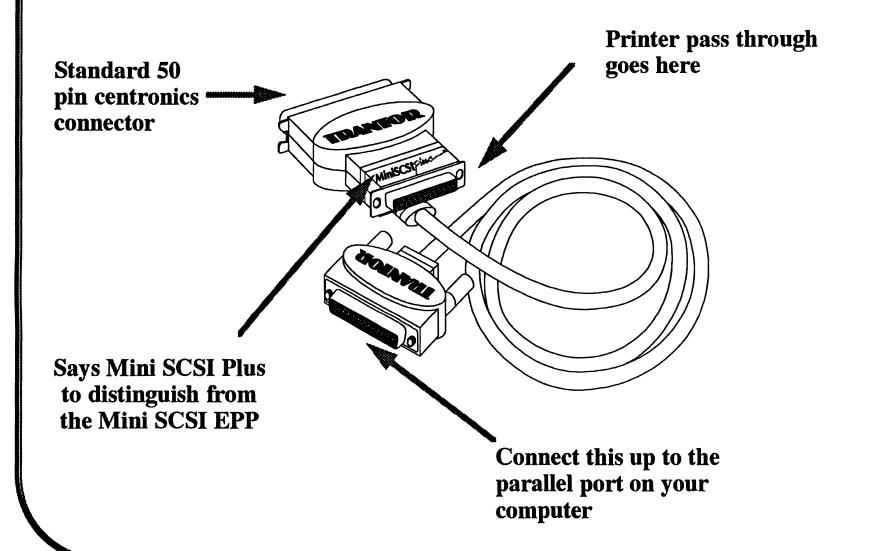
- Bidirectional operation Improved performance
- Uses Trantor P3C ASIC for parallel port interface
- Passes printer through when T348 is powered
- Requires SCSI Termination Power
- Attached cable plugs into parallel port Modern styling
- Takes advantage of bidirectional parallel ports
  - Reads and writes approx 240K/sec







#### T348 Mini SCSI Plus



### SCSIworks! ASPI Bundle

comes with the every Trantor product, and includes...

- ASPI Managers, OS/2, Windows NT, and Novell NLM for Trantor SCSI adapters
- CD-ROM
- Hard Disk, Magneto-Optical
- Removable (SyQuest, Bernoulli, Floptical)
- HP ScanJet scanner driver
- Tape Mate II and Music Box applications
- Media Vision Pro Audio Spectrum / Sigma Designs WinStorm ASPI



# T348 MiniSCSI Plus Installation

- 1. Connect the T348 to an available parallel port. If there is a printer already attached, connect that to the printer bypass on the side of the T348.
- 2. Connect the SCSI cable, DB25 to 50 pin SCSI from the T348 to the SCSI peripheral. The T348 is always terminated. The other end of the SCSI bus must be terminated.

### T348 MiniSCSI Plus Troubleshooting

- 1. The printer bypass will only work if the SCSI peripheral is powered up.
- 2. The SCSI peripheral must be supplying terminator power, since the T348 does not provide terminator power.



# Relative Performance of Parallel host adapters

	Uni-directional	Bi-directional	Enhanced
	Parallel Port	Parallel Port	Parallel Port
T338	75 KB/sec Read	75 KB/sec Read	75 KB/sec Read
MiniSCSI	150 KB/sec Write	150 KB/sec Write	150 KB/sec Write
T348 MiniSCSI Plus	75 KB/sec Read 150 KB/sec Write	240 KB/sec Read 240 KB/sec Write	240 KB/sec Read 240 KB/sec Write
T358 MiniSCSI EPP	75 KB/sec Read 150 KB/sec Write	240 KB/sec Read 240 KB/sec Write	800 KB/sec Read 800 KB/sec Write



# Gonne Cions

AHA-1510 16 bit ISA Adapter AHA-1520/1522 16 bit ISA Adapter with BIOS T338 MiniSCSI - parallel to SCSI host adapter T348 MiniSCSI Plus bidectional parallel port to SCSI

#### T358 MiniSCSI EPP

T130 8 bit ISA Adapter with BIOS T260 Micro Channel 16 Bit T460 SlimSCSI 16 bit PCMCIA SCSI



### T358 MiniSCSI EPP

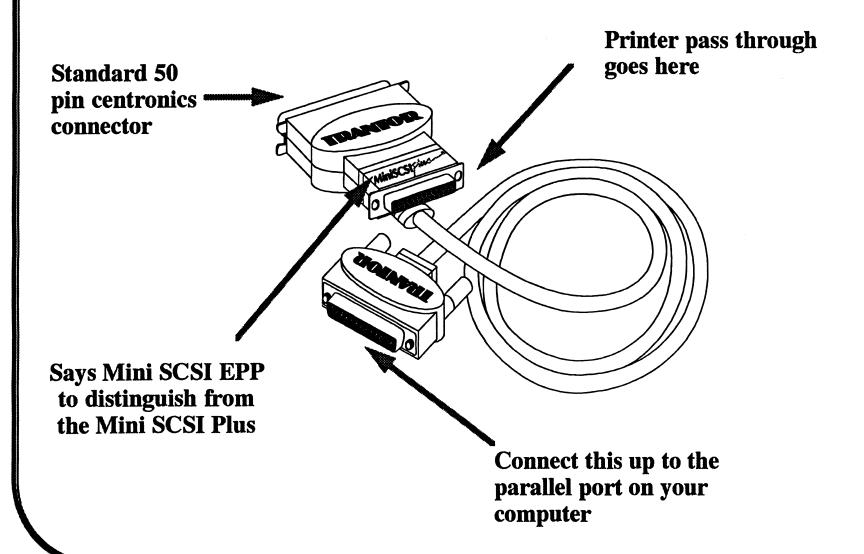
- Performance equivalent to 8 bit SCSI adapter
- Styling and features similar to T348
- Takes advantage of Enhanced Parallel Port architecture
  - Reads and writes approx 800K/sec
  - Uses Intel 82360 chipset found in many notebook computers
- Backward compatible with uni and bidirectional parallel ports at reduced speeds



Connections



### T358 Mini SCSI EPP



### SCSIworks! ASPI Bundle

comes with the every Trantor product, and includes...

- ASPI Managers, OS/2, Windows NT, and Novell NLM for Trantor SCSI adapters
- CD-ROM
- Hard Disk, Magneto-Optical
- Removable (SyQuest, Bernoulli, Floptical)
- HP ScanJet scanner driver
- Tape Mate II and Music Box applications
- Media Vision Pro Audio Spectrum / Sigma Designs WinStorm ASPI

### T358 MiniSCSI Plus Installation

- 1. Connect the T358 to an available parallel port. If there is a printer already attached, connect that to the printer bypass on the side of the T358.
- 2. Connect the SCSI cable, DB25 to 50 pin SCSI from the T358 to the SCSI peripheral. The T358 is always terminated. The other end of the SCSI bus must be terminated.

### T358 MiniSCSI Plus Troubleshooting

- 1. The printer bypass will only work if the SCSI peripheral is powered up.
- 2. The SCSI peripheral must be supplying terminator power, since the T358 does not provide terminator power.

### Relative Performance of Parallel host adapters

	Uni-directional Parallel Port	Bi-directional Parallel Port	Enhanced Parallel Port
T338 MiniSCSI	75 KB/sec Read 150 KB/sec Write	75 KB/sec Read 150 KB/sec Write	75 KB/sec Read 150 KB/sec Write
T348 MiniSCSI Plus	75 KB/sec Read 150 KB/sec Write	240 KB/sec Read 240 KB/sec Write	240 KB/sec Read 240 KB/sec Write
T358 MiniSCSI EPP	75 KB/sec Read 150 KB/sec Write	240 KB/sec Read 240 KB/sec Write	800 KB/sec Read 800 KB/sec Write



## GADAPTEC COMPONIES

AHA-1510 16 bit ISA Adapter AHA-1520/1522 16 bit ISA Adapter with BIOS T338 MiniSCSI - parallel to SCSI host adapter T348 MiniSCSI Plus bidectional parallel port to SCSI T358 MiniSCSI EPP

### T130 8 bit ISA Adapter with BIOS

T260 Micro Channel 16 Bit T460 SlimSCSI 16 bit PCMCIA SCSI



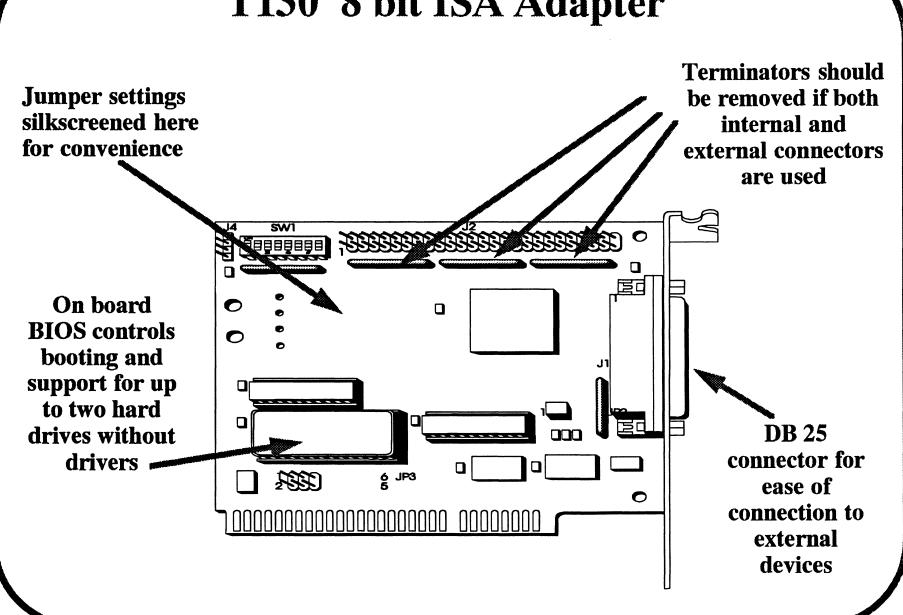
### T130 8 bit ISA Adapter

- 1 M/sec data transfer rate
- NCR 53C400 based SCSI controller
- BIOS ROM included
- Internal 50 pin SCSI connector
- External DB25 SCSI connector (Macintosh compatible pinout)
- 4 selectable addresses
- 4 cards supported simultaneously

### Connections



### T130 8 bit ISA Adapter



### SCSIworks! ASPI Bundle

comes with the every Trantor product, and includes...

- ASPI Managers, OS/2, Windows NT, and Novell NLM for Trantor SCSI adapters
- CD-ROM
- Hard Disk, Magneto-Optical
- Removable (SyQuest, Bernoulli, Floptical)
- HP ScanJet scanner driver
- Tape Mate II and Music Box applications
- Media Vision Pro Audio Spectrum / Sigma Designs WinStorm ASPI

#### T130 8 bit ISA Adapter Installation

1. The T130 has the following I/O settings:

**Port Address:** 

\*350h, 340h, 250h, 240h

**ROM BIOS address:** 

\*Disabled, CA000h, CE000h, DA000h, DE000h

(8Ks in size)

Interrupt (IRQ):

\*no interrupt, IRQ3, IRQ5, IRQ7

Make sure that the settings don't conflict with anything else in the system.

- 2. If booting from the SCSI hard disk is desired, enable the BIOS.
- 3. Install the jumper at JP2 in order to increase performance in an AT or EISA system.



## Connections Connections

AHA-1510 16 bit ISA Adapter AHA-1520/1522 16 bit ISA Adapter with BIOS T338 MiniSCSI - parallel to SCSI host adapter T348 MiniSCSI Plus bidectional parallel port to SCSI T358 MiniSCSI EPP T130 8 bit ISA Adapter with BIOS

#### **T260 Micro Channel 16 Bit**

T460 SlimSCSI 16 bit PCMCIA SCSI

### **T260 Micro Channel 16 Bit**

- 16 bit MCA Host Adapter
- Very small, fits short slot of IBM Model 70 Portable
- 2.0 MB/sec
- BIOS onboard, internal and external (25-pin) connectors
  - Internal: 50-pin inline, unshrouded
  - External: DB25F, Macintosh pinout-compatible
- Low Cost Micro Channel alternative



### SCSIworks! ASPI Bundle

comes with the every Trantor product, and includes...

- ASPI Managers, OS/2, Windows NT, and Novell NLM for Trantor SCSI adapters
- CD-ROM
- Hard Disk, Magneto-Optical
- Removable (SyQuest, Bernoulli, Floptical)
- HP ScanJet scanner driver
- Tape Mate II and Music Box applications
- MediaVision Pro Audio Spectrum / Sigma Designs WinStorm ASPI



## Connections Connections

AHA-1510 16 bit ISA Adapter AHA-1520/1522 16 bit ISA Adapter with BIOS T338 MiniSCSI - parallel to SCSI host adapter T348 MiniSCSI Plus bidectional parallel port to SCSI T358 MiniSCSI EPP T130 8 bit ISA Adapter with BIOS T260 Micro Channel 16 Bit

### T460 SlimSCSI 16 bit PCMCIA SCSI




### T460 Slim SCSI-PCMCIA

- T460 SlimSCSI 16 bit SCSI
  - Uses Trantor T101 ASIC for SCSI interface
  - 2M/sec data transfer rate
  - PCMCIA Type 2 case
  - Included cable is reversible for connection ease
  - Supports Intel 82365SL PCMCIA chipset
  - Computers from AST, Compaq, DELL, Grid, IBM, NEC, Zenith support PCMCIA



#### AHA-1510/1520/1522

# The Connectivity Product Line ISA to SCSI Host Adapters



### **AHA-1510 / 1520 / 1522**Boards based on the AIC-6260

- AHA-1510 AIC-6260 on a board with:
  - SCSI internal and external connectors
  - SCSI Terminators (provides Term. Power)
- AHA-1520 AHA-1510 plus:
  - BIOS EPROM and BIOS address decode logic Jumpers for configuration settings, buffers
- AHA-1522 AHA-1520 plus:
  - Floppy Controller



### **AHA-1510 / 1520 / 1522**Boards based on the AIC-6260

#### All three boards:

- use the same Printed Circuit Board
- are supported by the same ASPI software for DOS/Windows and NetWare
- have embedded S/W support in Unix and OS/2

### AHA-1510 / 1520 / 1522 Boards based on the AIC-6260

#### All three boards have these features:

- 5 MBytes/sec Synchronous data transfer rate on SCSI Bus
- SCSI protocol auto-sequencer based on mature AIC-6250 design
- 16 bit Programmed I/O transfer on ISA bus
- Internal Stack (No need to use system RAM to save parameters)
- 128 byte data FIFO to handle asynchronous SCSI vs ISA data transfer
- Multitasking support with Multi-threading Up to 8 I/O threads

Max data transfer is limited by SCSI drive or by host ISA bus PIO rate. AIC-6260 is not a bottle neck. Newer systems can PIO at 4 MBytes/sec.

### Connections Connections

### AHA-1510 - 16 bit ISA-to-SCSI single user host adapter

AHA-1520/1522 T338 MiniSCSI

T348 MiniSCSI Plus

T358 MiniSCSI EPP

T130 8 bit ISA Adapter

T260 Micro Channel 16 Bit

T460 SlimSCSI 16 bit PCMCIA SCSI



### AHA-1510 Features and Benefits

- 16 bit Programmed I/O transfer on ISA bus
- SCSI-2 device: compatible with both SCSI-1 and SCSI-2 devices
- Supports synchronous (5 MB/sec) and asynchronous
   (2 MB/sec) devices simultaneously
- Compatible with a wide variety of SCSI peripherals (see compatibility list in Volume 1)
- Easy to configure: most parameters set with command line switches, not jumpers

## **AHA-1510 Block Diagram** INTERNAL SCSI HEADER AIC-6260AL 12 I1 I0 I9 AL Gadaptec **Technical Training Seminar**

#### **AHA-1510 Installation**

- 1. Install the AHA-1510 into any ISA or EISA slot.
- 2. Connect the internal and/or external devices, then check the SCSI termination (described in detail under the 'Common Installation Issues' section of this document.

#### Jumper Hints:

The Interrupt (IRQ) and Port Address must be set with jumpers. If changed from the defaults (IRQ 11 and Port 340-35Fh), then switches must be added to the device driver. e.g. DEVICE=ASPI2DOS.SYS /Z /Q12 must be used if the host adapter is jumpered to I2, IRQ 12.

I0=IRQ 10, I1=IRQ 11 (default), I2=IRQ 12, I9=IRQ 9 AL jumper installed = port 340-35Fh, not installed = port 140-15Fh

### **AHA-1510 Troubleshooting**

• Disable synchronous negotiations

DEVICE=ASPI2DOS.SYS /U-

Some CD-ROM and other older SCSI devices do not support synchronous negotiation, and will not work if synchronous is enabled.


### AHA-1510 DOS Software Installation

- Install ASW-EZSCSI software
- Reboot
- Optional ASPI2DOS.SYS command line options:
  - ◆ Entering /Z option is equivalent to:
    - **▲/C-** Enables disconnection
    - ▲/TP Transfer mode is PIO (Programmed Input/Output)
    - ▲/Y Parity enabled
    - ▲/U Enable synchronous negotiation
    - $\triangle$  /A0 DMA is set to 0
    - ▲/H7 SCSI ID is set to 7
    - ▲/Q11 Interrupt Channel is set to 11
    - **▲/D** Detailed messages



### **AHA-1510 Jumper Configuration**

**J9** 



AL jumper removed = port 340-35Fh\* AL jumper installed = port 140-15Fh

**I2 I1 I0 I9 A**L

**Primary/Secondary Port Address** 

IRQ 9

**IRQ 10** 

**IRQ 11\*** 

**IRQ 12** 

\* = default



### AHA-1510 Hints

- Internal connector is 50 pin flat ribbon cable
- External connector is 50 pin low density Centronixtype
- Maximum of two 1510's can be installed
- AHA-1510 cannot be used to boot
- Other drives should be set at addresses 2-6
- /Z command line option defaults all settings on the ASPI2DOS.SYS device driver



## Gomections Connections

AHA-1510

AHA-1520/1522-16 bit ISA-to-SCSI single user host adapter with BIOS (floppy support on the AHA-1522)

T338 MiniSCSI

T348 MiniSCSI Plus

T358 MiniSCSI EPP

T130 8 bit ISA Adapter

T260 Micro Channel 16 Bit

T460 SlimSCSI 16 bit PCMCIA SCSI

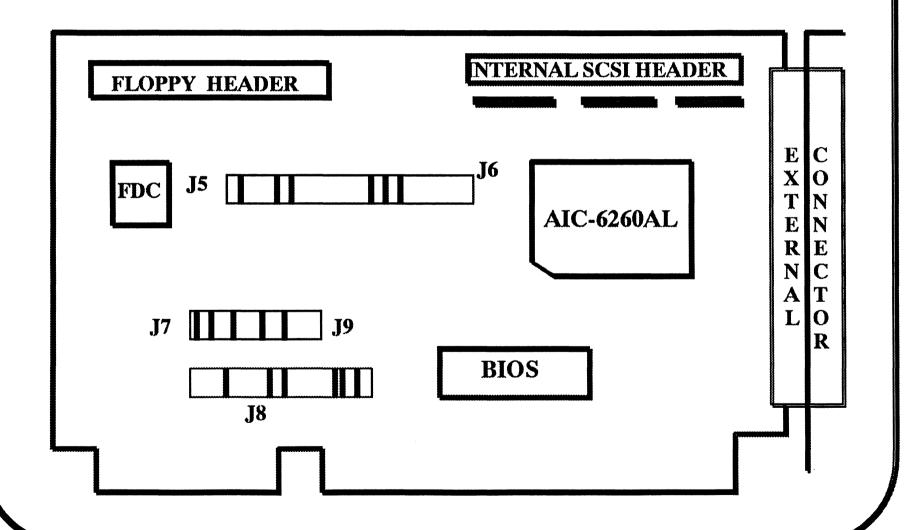


### AHA-1520/1522 Features and Benefits

- ●16 bit Programmed I/O transfer on ISA bus
- •SCSI-2 device: compatible with both SCSI-1 and SCSI-2 devices
- Supports synchronous (5 MB/sec) and asynchronous
   (2 MB/sec) devices simultaneously
- On board BIOS supports booting, and control of up to
   2 hard disk drives under DOS without drivers.
- •Compatible with a wide variety of SCSI peripherals (see compatibility list in Volume 1)
- Easy to configure: most parameters set with command line switches, not jumpers



### **AHA-1522 Block Diagram**



### AHA-1520/1522 Installation

- 1. Install the AHA-1520/1522 into any ISA or EISA slot.
- 2. Connect the internal and/or external devices, then check the SCSI termination (described in detail under the 'Common Installation Issues' section of this document.

#### **Jumper Hints:**

The Interrupt (IRQ) and Port Address must be set with jumpers. If changed from the defaults (IRQ 11 and Port 340-35Fh), then switches must be added to the device driver. e.g. DEVICE=ASPI2DOS.SYS /Q12 must be used if the lost adapter is jumpered to I2, IRQ 12.



### AHA-1520/1522 Troubleshooting

• Disable synchronous negotiation Remove the jumper at J5, position 5 (silkscreened SN for sync. negotiation) Some CD-ROM and other older SCSI devices do not support synchronous negotiation, and will not work if synchronous is enabled.

### SCSIworks! ASPI Bundle

comes with the every Trantor product, and includes...

- ASPI Managers, OS/2, Windows NT, and Novell NLM for Trantor SCSI adapters
- CD-ROM
- Hard Disk, Magneto-Optical
- Removable (SyQuest, Bernoulli, Floptical)
- HP ScanJet scanner driver
- Tape Mate II and Music Box applications
- Media Vision Pro Audio Spectrum / Sigma Designs WinStorm ASPI

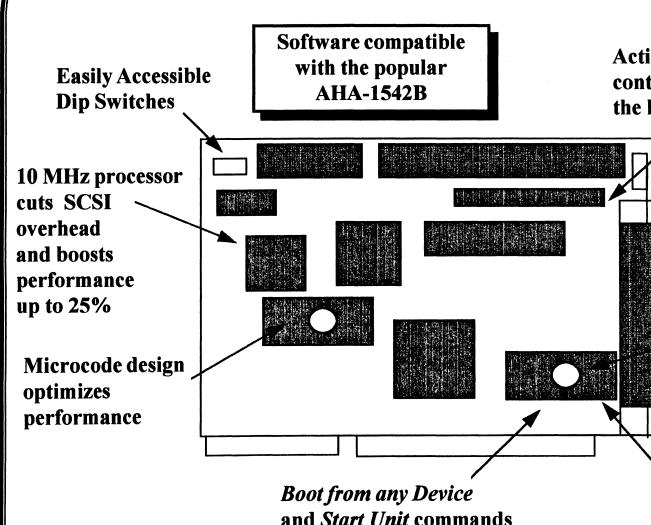


### AHA-1540C Fourth Generation ISA- SCSI Host Adapter

The Best Just Got Better!







Active termination controlled from the keyboard

SCSISelect<sup>™</sup> configuration utility eliminates jumpers

Virtual DMA Services support conserves low memory under Windows

support disk arrays

### AHA-1540C Configuration Utility Easy and Flexible

**SCSISelect** 

TM

Once in the system, does not need to be moved for configuration changes

No jumpers. Configure board with software

Pop-up Window screens for setting options

Help screens

Find out Firmware & BIOS Revs via software

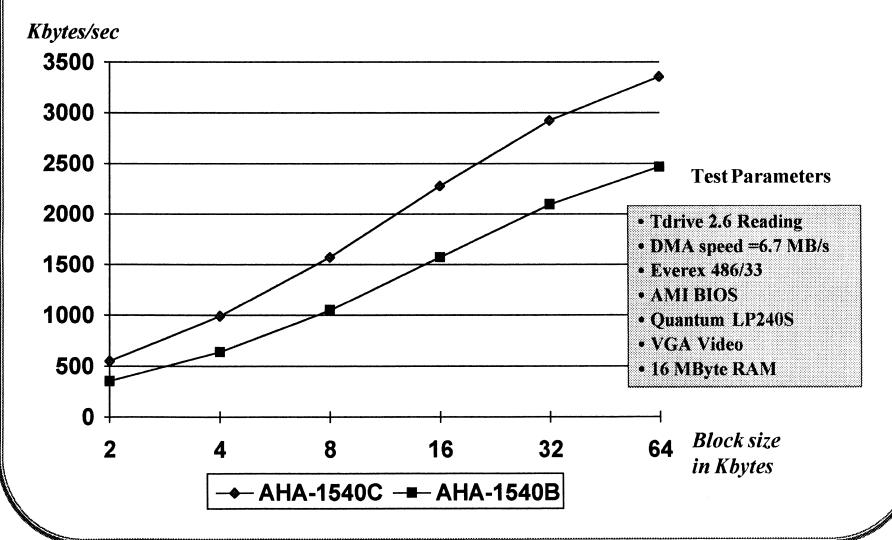
Default options are reset with a keystroke

### The AHA-1540C/1542C Highlights

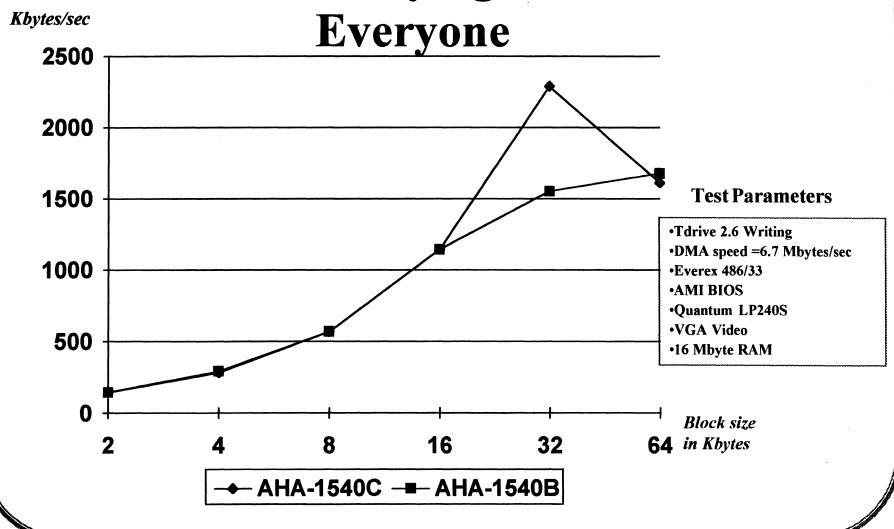
- Fully software compatible with AHA-1540B/1542B
- SCSI made Easy
  - ✓ Menu software configuration utility
  - ✓ Much less likely to have to open your machine for changes
- New features
  - ✓ DOS/Windows support for disks over 1 GByte
  - ✓ VDS in the BIOS
  - ✓ Disk array support
  - ✓ Active termination
- Highest performance



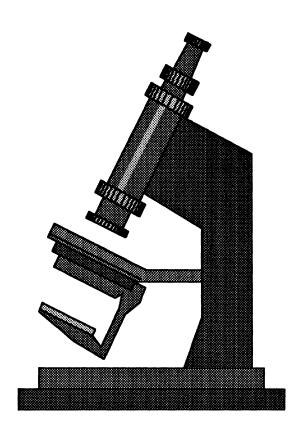
### Lean AHA-1540C Design Reduces Overhead, Boosts Performance



### ISA System Bottlenecks Level the Playing Field for



### AHA-1540C/1542C Digging Deeper...



#### AHA-1540/42C Installation

- 1. Insert the AHA-1540/42C into an available slot.
- 2. Check the hardware settings of all I/O cards in the system to insure that they do not conflict with the hardware settings of the host adapter [IRQ, DMA channel, I/O port, BIOS address, and floppy (AHA-1542C only)] The hardware settings are set via switches and/or the SCSI-Select utility.
- 3. Run the host adapter diagnostics test from the SCSI-Select utility to insure bus mastering is supported at the selected rate.
- 4. The AHA-1540/42C is now installed. Run the appropriate partitioning program. (e.g. FDISK, AFDISK, etc.)





# AHA-1540/42C Options settable by switches

**BIOS Address:** 

\*DC000h, D8000h, D4000h,

D0000h, CC000h, C8000h, disabled

I/O Port Address:

\*330h, 334h, 230h, 234h, 130h, 134h

**Floppy Controller:** 

\*Enable, Disable

**Host Adapter** 

**Termination:** 

\*Software Controlled, Always Enabled



# AHA-1540/42C Options settable by the SCSI-Select Utility

**Interrupt Channel:** 

\*11, 12, 14, 15, 10, 9

**DMA Channel:** 

**\*5, 7, 6, 0** 

SCSI Address (ID):

**\***7, 6, 5, 4, 3, 2, 1, 0

**SCSI Parity Checking:** 

\*Enabled, Disabled

**DMA Transfer Rate:** 

\*5.0, 5.7, 6.7, 8.0, 3.3

**Host Adapter Termination:** 

\*Enabled, Disabled

\* SCSI Device Configuration

**Press < Enter>** 

\* Advanced Configuration Options

**Press < Enter>** 



### AHA-1540/42C nice advantages over the AHA-1540B/1542B

#### AHA-1540/42B

- 1. Boot from port 330h only
- 2. Boot from SCSI ID 0 only
- 3. VDS support provided by ASPI4DOS driver. ASPI4DOS can't be loaded "high"
- 4. Terminators must be removed to disable termination
- 5. BIOS upgrade required for >gig
- 6. Additional drivers req. to support more than 2 drives under DOS

#### AHA-1540/42C

Boot from any port address

**Boot from any SCSI ID** 

VDS support built into the HA BIOS. ASPI4DOS can be loaded "high"

Termination can be controlled with software

>gig support built in

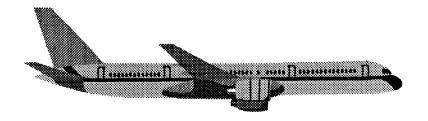
Up to 7 drives can be supported under MS-DOS 5 without more software



	1
	İ
	* 1

### **AHA - 1640**

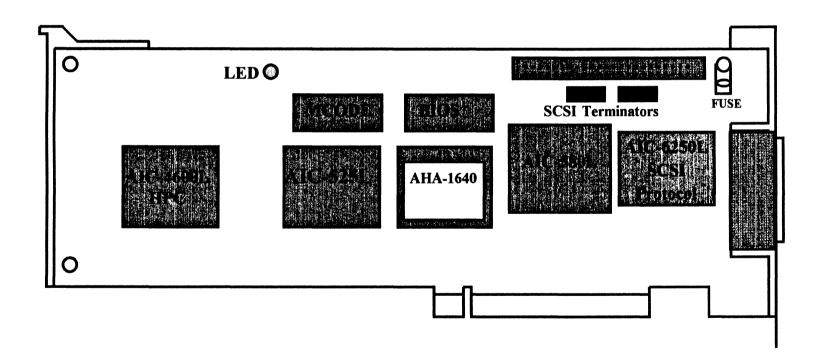
# Microchannel to SCSI Host Adapter



#### **AHA-1640** Features

- On-board 64/32 translations scheme & two drive support without software
- Async. to 3MB/sec, Sync. to 5MB/sec
- 8MB/sec, 16-bit host transfers
- Disconnect/Reconnect support
- Scatter-Gather support
- Major O/S support
- SCSI-1 and SCSI-2 support

## AHA-1640 Block Diagram



#### **AHA-1640 Installation**

- 1. Copy the Adapter Descriptor File (ADF) to the System Reference Diskette. The AHA-1640 ADF file is called @0F1F.ADF.
- 2. Insert the AHA-1640 into an available slot.
- 3. Boot the system to the reference diskette of the PS/2 model 50, 60, 70, 80 or compatible.
- 4. Run automatic configuration. The system will automatically reboot.
- 5. The AHA-1640 is now installed. If some of the options need to be changed, boot to the reference diskette and go to the "Change Configuration" menu.



### **AHA-1640 Options**

**BIOS Address:** 

\*DC000h, D8000h, D4000h,

D0000h, CC000h, C8000h

I/O Port Address:

\*330h, 334h, 234h, 134h, 230h, 130h

**Arbitration Level:** 

**\*5, 6, 7, 4, 3, 1, 0** 

**Interrupt Channel:** 

\*11, 15, 14, 12, 10, 9

**SCSI Address (ID):** 

**\*7**, 6, 5, 4, 3, 2, 1, 0

Sync. Xfer Started

by AHA-1640:

\*Yes, No

**SCSI Parity Checking:** 

\*On, Off

Fairness:

\*On, Off



#### AHA-1640 hints

- 1. Booting is only possible from port 130h, 230h, or 330h.
- 2. There is a format utility, but not a bus master DMA test, in the BIOS.
- 3. The system LED will only flash if the DOS ASPI Manager v2.1 or newer is loaded.
- 4. A maximum of 6 AHA-1640s can be installed per system.
- 5. The external connector is a 50 pin high density connector.
- 6. There is no power connector available on this adapter. Hard disk drives can be mounted externally in desktop systems such as the IBM PS/2 models 55 and 70.





# Helpful Utilities in the Host Adapter BIOS EPROM

#### From DEBUG:

**BIOS SEGMENT:6** 

(e.g. G=DC00:6)

**BIOS Format Utility** 

- Verify installed SCSI drives
- Verify SCSI drive IDs
- Verify SCSI Cable
- SCSI FORMAT UNIT command
- SCSI VERIFY





### **SCSI Format Utility**

AT/SCSI Fixed Disk Format Utility
Copyright Adaptec, Inc. 1989 Version 3.08

#### **OPTIONS:**

#### SELECTED DRIVE:

(1) Display Installed SCSI Devices

Target 0

(2) Select Next Installed SCSI Device

(3) Format Drive

LUN 0

(4) Verify Drive

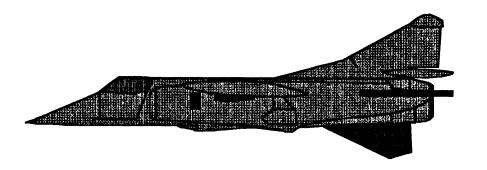
(5) Quit

Target	LUN	Vendor ID	Product ID		
0	0	CONNER	CP3100-100mb-3.5		
1	0	Syquest	<b>S</b> Q555		
2	0	Maxoptics	Tahiti		
5	0	IOMEGA	BETA 44		



### AHA - 1740/42A

# EISA to SCSI Host Adapter



#### AHA-1740/42A Features

- On-Board 64 Head BIOS for boot capability and up to two drive support without drivers
- Supports Async. up to 3MB/sec, standard Sync. up to 5MB/sec, and Fast Sync up to 10MB/sec
- 32-bit host transfers at 33 MB/sec
- Standard and Enhanced modes
- Downloadable firmware for easy upgrades (ADL.EXE) (AHA-1740 only)
- Disconnect/Reconnect support
- Scatter-Gather support
- SCSI Tagged Queuing support
- SCSI-1 and SCSI-2 compatible

### **AHA-1740/42A Operating Modes**

Standard Mode
(ISA compatible mode)

Enhanced Mode (enhanced mailbox Interface)

32-bit host transfers at 33 MB/sec

32-bit host transfers at 33 MB/sec

Addresses up to 16 MBytes of motherboard RAM

Addresses up to 4 GigaBytes of motherboard RAM

1540B series mailbox structure compatible with 1540 software)

**High performance mailbox structure (low SCSI overhead)** 

Supports SCSI devices up to 5 MB/sec.

Supports FAST SCSI devices up to 10 MB/sec.

**Boot from SCSI ID 0** 

**Boot from any SCSI ID** 



#### AHA-1740/42A Installation

1. Copy the EISA Configuration file (CFG) to the Configuration Diskette. The overlay file ADP0000.OVL (or ADP0000.OVR) and .CFG file is required:

AHA-1740 ----> !ADP0000.CFG AHA-1740A ---> !ADP0001.CFG AHA-1742A ---> !ADP0002.CFG AHA-1744 ----> !ADP0400.CFG

- 2. Insert the AHA-1740A into an available slot.
- 3. Boot to DOS and run the configuration utility.
- 4. The AHA-1740A will be auto-added. The mode of the host adapter can be changed, as well as several configurable options.
- 5. The AHA-1740A is now installed. Save the changes and reboot for the changes to take effect.



### **AHA-1740/42A Options Standard Mode**

Adaptec 32-bit EISA SCSI Host Adapter Mass Storage device

Host Adapter Interface ModeIRQ 11, Standard Mode
Standard Mode Resource Selection I/O Port Definition
Host Adapter SCSI IDDevice Id 7
SCSI Bus Reset at Power-onEnable SCSI bus reset
Host Adapter BIOSEnabled @ Base Address CC000H
Advanced Enhanced Mode BIOS Options Extended BIOS TranslationDisabled
Support for more than 2 DrivesDisabled Immediate Return on SeeksEnabled





SCSI Device Configuration......Press <Enter> to set SCSI

Configuration Options

# AHA-1740/42A Options Standard Mode: Device Configuration

Global Host Adapter SCSI Configuration Options

Enable Parity Checking yes

Initiate Synch negotiation yes

Enable Disconnection yes

Ok <ESC>

These options are for all SCSI devices attached to the host adapter. The BIOS must be enabled for these changes to take effect.



# **AHA-1740/42A Options Standard Mode: Hints**

1. The AHA-1740 in standard mode is compatible with AHA-1540 family software.

DOS:

ASPI4DOS.SYS

OS/2 v1.3:

SCSI01.SYS, ASPI4OS2.SYS, or AHA154X.BID

OS/2 v2.0:

AHA154X.ADD

NetWare:

**ASWNOVL.DSK (286) or AHA1540.DSK (386)** 

**UNIX/XENIX:** Embedded support in popular versions

- 2. Although parameters like Host DMA transfer speed and bus on/off time can be changed via software, this is for compatibility reasons only and does not actually affect the host adapter performance.
- 3. Four AHA-1740s maximum can be placed into an EISA machine in standard mode (limiting factor is available DMA channels: 0, 5, 6, 7)



#### AHA-1740/42A Options: Enhanced Mode

Adaptec 32-bit EISA SCSI Host Adapter Mass Storage device

Host Adapter Interface Mode.....Enhanced Mode Standard Mode Resource Selection DMA Channel Definition Resource.....Disabled (Enhanced Mode) Host Adapter SCSI ID.......Device Id 7 SCSI Bus Reset at Power-on......Enable SCSI bus reset Host Adapter BIOS........Enabled @ Base Address CC000H Advanced Enhanced Mode BIOS Options Extended BIOS Translation......Disabled Support for more than 2 Drives.....Disabled Immediate Return on Seeks......Enabled SCSI Device Configuration......Press <Enter> to set SCSI Configuration Options



Configuration Settings for SCSI Devices

SCSI Device ID	#0	#1	#2	#3	#4	#5	#6	#7
								managenatione
Error if Device Not Found	no							
BIOS Support Option	HD							
Send Start Command	no							
Enable Parity Check	yes							
Initiate Synch Negotiation	yes							
Enable Disconnection	yes							
Maximum Synch Xfer Rate	10.0	10.0	10.0	10.0	10.0	10.0	10.0	10.0
(MBs per second)								

Ok <ESC>





"Error if Device Not Found"

If the BIOS support Option is enabled for this SCSI ID, then the BIOS will expect to find the appropriate SCSI device (HD or FR). If the device is not found, the BIOS will display an error message.

"BIOS Support Option"

Possible values are HD (hard disk) or FR (removable disk). If selected, the BIOS will look for a device at that SCSI ID. This allows booting at IDs other than 0. Up to sevem devices maximum can be installed per system by the BIOS.



"Send Start Command"

If 'yes' is selected, the AHA-1740 will send the START UNIT SCSI command to the selected SCSI ID. The disk drive must be configured (via jumpers or mode select) to wait for a START UNIT command if delayed spin up is desired.

"Enable Parity Check"

This allows parity checking to be enabled or disabled on a per device basis.



"Initiate Synch Negotiation"

This allows synchronous negotiation to be enabled or disabled on a per target basis. If 'no' is selected, the host adapter will still transfer data via synchronous transfers if the SCSI peripherals begins the synchronous negotiation.

"Enable Disconnection"

This allows or disallows SCSI devices to disconnect from the SCSI bus on a per target basis. In single target systems, disabling disconnect may result in improved system performance due to decreased SCSI overhead.





"Maximum Synch Xfer Rate"

This determines the maximum value that the host adapter will use for synchronous negotiation. The offset used is always 8. The word 'maximum' is used because if the target cannot run synchronous at the selected rate, it can negotiate with the host adapter for a slower synchronous transfer rate.

Possible values are 3.3, 4.0, 5.0, 6.7, and 10.0 MB/sec.





# AHA-1740/42A Options Enhanced Mode: Hints

- 1. Up to twelve AHA-1740As can be installed per system in enhanced mode. No DMA channels or I/O port addresses are used. Interrupt channels are still used, and by default interrupt 11 is used. Type CNTL-R (change resources) while highlighting 'Host Adapter Mode' to change the IRQ used (only valid with CF.EXE, the EISA configuration utility by MCS.)
- 2. Multiple AHA-1740A BIOS can be enabled per system (unlike the AHA-1540 series host adapters). The BIOS must be enabled for any changes made in the EISA configuration utility to take effect.



# Adaptec Download Utility ADL.EXE

- Used to download the AHA-1740 microcode STANDARD.HEX and ENHANCED.HEX
- Used to determine version of the microcode
- Used to low level format SCSI disk drives (or use SCSIFMT.EXE, which works on all Adaptec host adapters)



#### **Common Installation Issues**

- Cables
  - ◆ Line up pin one throughout
- Slots
  - **◆ If wrong response, change slots**
- Board insertion
  - **♦** Board may be skewed in slot
- Improper termination
  - Only two terminations per bus!
- Conflicting Port ID
  - ◆ Change jumper: AL to (140h) option
- No ASPI software
  - ♦ Install ASW-EZSCSI which sets up proper device statements in config.sys



#### Section G: Software

• ASW-EZSCSI DOS/WIN Combination Product including:DOS ASPI

managers for all host adapters, CD-ROM support,

and user friendly install utility

• SCSI Works ASPI software, including support for removable, CD-

ROM, Photo CD, tape, and HP scanners. Also

includes the ASPI managers for the 'Connections'

product line

• ASW-500 Corel Applications (*Corel SCSI!*) v 1.01C

• ASW-1220/1420 ASPI IBM OS/2 1.3 LADDR Drivers

• ASW-1240 ASPI Novell NetWare Manager with Disk

Module

• ASW-1440 ASPI Novell NetWare Manager w/ Disk

**Module for BM Cards** 

• ASW-1250 SCO Unix Manager

• ASW-1450 SCO Unix Enhanced Mode Manager for

**BM Cards** 

• ASW-UPGRADE Adaptec's Upgrade program

• Embedded support Wide variety of Operating Systems and software




### Adaptec EZ-SCSI v1.0

- User friendly installation utility
- ASPI Dos Managers (ASPI2DOS, ASPI4DOS, ASPIEDOS)
- Disk driver module (ASPIDISK.SYS)
- Hard disk partitioning utility (AFDISK.EXE)
- CD-ROM modules (ASPICD.SYS)
- CD-PLAY utility
- Windows SHOWSCSI utility
- SCSI Format utility
- For the following products:
  - ◆ AHA-1510/1520/1522/1540C/1542C/1640/1740A/1742A/1744
  - **◆ AIC-6260**

### Adaptec EZ-SCSI v2.0

#### Enhancements

- \*\* CD-XA Multi-session Photo CD support \*\*
- SCSI-2 support for CD-ROM drives
- Memory usage reduced by over 50%
- CD-Play program for Windows
- Windows Photo CD Application
- Adaptec SCSI Windows Program Group
- Implementation of IBIM "Floppy" IMO format
- ASPIDISK support of either partitioned or "floppy" style media
- AFDISK allows user to choose media format



# **Application Support DOS/Windows**

Adaptec EZ-SCSI 2.0

**ASPI Support** 

**ASPI Managers** 

**CD-ROM Support** 

**Photo-CD Single Session** 

**Photo-CD Multi-Session** 

**CD-Player** 

Photo CD Application

**Tape Support** 

**MO Support** 

**Worm Support** 

**Scanner Support** 

**Utilities** 

**Format Utility** 

**User Friendly Install** 

rea

All Products

Yes

Yes

Yes

DOS/Windows

Yes

With Additional S/W

Limited

With Additional S/W

With Additional S/W

ShowSCSI

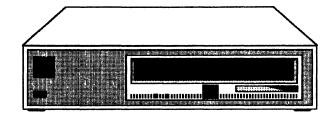
reaY


Yes



### **Photo-CD Support**

- **♦ SCSI-2 Compliant Drives**
- **♦** Specific Drives
  - ◆ Chinon CDS-435, 535
  - ♦ Hitachi CDR-3750
  - ◆ NEC CDR-38, 55, 74, 74-1, 84, 84-1
  - ◆ Panasonie CR-532, 533
  - ◆ Pioneer DRIVI-600, 604
  - ◆ Sony CDU-561
  - ♦ Texel DIVI-3024, 5024
  - ◆ Toshiba 3301, 3401





#### **ASW-EZSCSI** Hints

- 1. ASPIDISK.SYS and AFDISK are used to partition a SCSI disk drive that is not installed under the host adapter BIOS. A drive will not be installed under the host adapter BIOS if:
- The host adapter BIOS is disabled
- Two hard disk drives are already installed
- The SCSI ID is something other than 0 or 1 (Does not apply with AHA-1540C or AHA-1740 Series.)
- 2. ASW-EZSCSI supports multiple host adapters.



# Sample CONFIG.SYS:

DEVICE=ASPI4DOS.SYS /D

DEVICE=ASPIDISK.SYS /D

DEVICE=SMARTDRV.EXE

buffers=20

files=20

lastdrive=1

In general, this should be the first line in the CONFIG.SYS
This ASPI Module should be loaded after the ASPI Manager
Caching device drivers should be loaded after ASPI4DOS.SYS

Things like buffers and files can be before or after the ASPI Mgr.

This line is required when using the CD-ROM driver



# ASPICD.SYS or ASW-EZSCSI ASPI CD-ROM driver for DOS

- ASPI CD-ROM device driver module for DOS.
- To install the Hitachi, Sony, Toshiba, NEC, Denon, Chinon, LMSI, Panasonic, Texel and DEC CD-ROM devices on Adaptec SCSI host adapters.
- The DOS ASPI Manager must be installed in the CONFIG.SYS.





# **ASW-EZSCSI** Sample Boot Screen

AHA-154X/1640 ASPI Manager for DOS Version 3.2 Copyright 1993 Adaptec, Inc.

> SCSI ID 0 - LUN 0: QUANTUM P40S 940-40-94xx SCSI ID 1 - LUN 0: QUANTUM P40S 940-40-94xx

SCSI ID 2 - LUN 0: Syquest SQ555

SCSI ID 4 - LUN 0: CONNER CP3040-4mb-3.5

I/O Port Address: 330
Interrupt Level: 11
DMA Channel: 5
Host Adapter SCSI ID: 7

Debug Status: 2

Int 13H active for drive C: and D:

Int 13H routed through ASPI manager ASPI4DOS.SYS Installation Successful





# SCSIworks! ASPI Bundle

- CD-ROM
- Hard Disk, Magneto-Optical
- Removable (SyQuest, Bernoulli, Floptical)
- HP ScanJet scanner driver
- Tape Mate II and Music Box applications
- ASPI Managers, OS/2, Windows NT, and Novell NLM for Trantor SCSI adapters
- MediaVision Pro Audio Spectrum / Sigma Designs WinStorm ASPI



# **SCSIworks! CD-ROM Driver**

- Single, self-configuring driver supports any combination of drives
- Most SCSI CD-ROM drives supported
- Support for Apple CD-ROM drives on PC
- Kodak Photo CD compatible
- MSCDEX included

# **SCSIworks!** Hard Disk Driver

- Supports fixed SCSI drives and removable media
- SyQuest and Bernoulli native formats used
- Insite and Iomega Floptical support (not bootable)
- 512 byte sector Magneto-Optical media support
- 3.5" MO drives can be IBM 'floppy' format or standard hard disk partitioning
- Teac SCSI floppy support

# SCSIworks! HP ScanJet Driver

- HP ScanJet Plus
- HP ScanJet IIp
- HP ScanJet IIc color
- Emulates HP driver interface for compatibility with existing applications

# SCSIworks! Tape Mate II

- Licensed from FortuNet
- Supports DAT, 8mm, cassette, and QIC drives
- No Novell bindery support in bundled version
- Upgrades to full Nsure products available to SCSIworks! customers at a discount directly from Trantor

# SCSIworks! Music Box

- Control software for audio CD discs
- Gives full control over audio functions
- DOS, TSR and Windows database version included

## **SCSIworks!**


- OS/2 .ADD drivers
- Windows NT drivers
- Novell ASPI NLM for T130, T160/T260 and T358
- ASPI2DOS also included for 6260 based cards

### **ASW-500 Software**

Corel ASPI Application Modules with Software modified for use with Adaptec Products

ASW-500 supports the following types of peripherals from leading components manufactures:

- **◆ CDROM drives**
- **♦** Rewritable drives
- **◆ DAT drives**
- **♦ WORM drives**
- **♦** Jukeboxes
- ◆ Multifunction drives
- ◆ Removable drives
- **♦ Floptical drives**
- **◆** Tape drives



#### **ASW-500 Hints**

- 1. The ASW-500 (and Corel SCSI!) must be used with ASPI managers (provided in the Adaptec EZ-SCSI and SCSI Works! packages).
- 2. Only OS/2 v2.0 or newer is supported.





# ASW-1240 and ASW-1440 Novell NetWare support for Adaptec Host Adapters

- ASW-1240 supports the AHA-1510/1520/1522 and AIC-6260 (non-bus master adapters)
- ASW-1440 supports the AHA-154xC/1640/174xA (bus master adapters)
- Supports NetWare 286 and 386 v3.0, v3.1, and v3.11--all the drivers are Novell certified!
- Available in some kits and through the 800 number for software



#### **ASW-1440 Notes**

- ASPI Manager (ASWNOVL.DSK) for NetWare 286 v2.15 and NetWare 286 v2.2 for the AHA-1540/42/1640/1740 host adapters.
- ASPI Manager and SCSI Disk Driver for:

**NetWare 386 v3.0 : ASW1440.DSK** 

NetWare 386 v3.1 :AHA1540.DSK, AHA1640.DSK or AHA1740.DSK

NetWare 386 v3.11 :AHA1540.DSK, AHA1640.DSK or AHA1740.DSK

These drivers are fully certified and support all the available features of NetWare. (e.g. disk duplexing, disk mirroring, removable media)

The driver supports up to four host adapters for an AT (Max. of 28 drives) and up to six for a PS/2 (Max. of 42 drives).



# **ASW-1440 Sample Screen**

:load aha1540 port=330 verbose=y speed=0
Loading module AHA1540.DSK
Auto-loading Module ASPITRAN.DSK

AHA-154x/1640 ASPI Manager & SCSI Disk Driver For NetWare 386 v3.1 Version 2.0 Copyright 1990 Adaptec, Inc.

#### Registered Device(s)

SCSI ID 0 - LUN 0: CONNER CP3100 - 100 MB SCSI ID 1 - LUN 0: QUANTUM P105S 910-10-94X

Port Address: 330
Interrupt Level: 11
DMA Channel: 5
Host Adapter SCSI ID: 7

AT Bus Master Speed: 5.0 MBytes/second

Bus On Time (usec): 11
Bus Off Time (usec): 4
Optimization Mode: 2



## **ASW-1440 Hints**

1. To set the host adapter to the most compatible (and slowest) data transfer speed of 3.3 MBytes/sec, load the driver with the "speed=FF" command line option (NetWare 386 only)

:load aha1540.dsk speed=FF or :load aha1540 speed=FF

2. The AHA-1540/1542/1640 only supports up to 16 Megabytes of RAM installed in the system (NetWare 286 and NetWare 386 v3.0 and v3.1). If more memory than that is installed, the following command should be typed before the host adapter driver is loaded (in *startup.ncf*):

:set Auto Register Memory Above 16 Megabytes = OFF You may have to incease the reserved buffers:

:set Reserved Buffers Below 16 Meg=32



#### **More ASW-1440 hints**

- 1. The ASW-1440 v. 3.3 supports above 16 Megabytes of RAM installed in the system under NetWare 386 v3.11 by using the REGISTER MEMORY command under Novell.
  - A. Use REGISTER MEMORY only with actual memory installed in the file server
  - B. Don't use this command with "shadowed" RAM because this memory will probably be mapped to some lower memory that is already in use by the operating system.
  - C. Use the "Above16=y" switch on Adaptec's ASPI driver :load AHA1540 Above16=y

NOTE: The AHA-1740/1742 in Enhanced mode can directly access up to 4 GBytes. This option is not needed and should not be used.





#### **More ASW-1440 hints**

#### **REGISTER MEMORY**

NOTE: (Use the "Above16=Y" switch prior to loading, refer

to the ASW-1440 v 3.3 manual)

#### **EXAMPLE:**

To add 4MB of memory above 16MB, type

REGISTER MEMORY 1000000 400000 (Enter)

To have the memory registered automatically when the server boots, add the following line to the AUTOEXEC.NCF file:

**REGISTER MEMORY 1000000 400000** 

Add the line just after the lines for the file server name and the IPX internal network number.





#### **ASW-1240 Notes**

- ASPI Manager (PRI1520.DSK) for NetWare 286 v2.15 for the AHA-1520/1522 host adapters.
- ASPI Manager and SCSI Disk Driver for:

NetWare 386 v3.0 :no driver available

**NetWare 386 v3.1 : AHA1520.DSK** 

NetWare 386 v3.11 :AHA1520.DSK (patched with DSKPATCH.EXE)

These drivers are fully certified and support all the available features of NetWare (e.g. disk duplexing, disk mirroring, removable media)

The driver supports up to two host adapters for an AT (Max. of 14 drives).



## **ASW-1240 Sample Screen**

:load aha1520 port=340 verbose=y
Loading module AHA1520.DSK
Auto-loading Module ASPITRAN.DSK

AHA-152x/AIC-6260 ASPI Manager & SCSI Disk Driver For NetWare 386 Version 1.1 Copyright 1990 Adaptec, Inc.

#### Registered Device(s)

\_\_\_\_\_\_

SCSI ID 0 - LUN 0: CONNER CP3100 - 100 MB SCSI ID 1 - LUN 0: QUANTUM P105S 910-10-94X

I/O Port Address: 340-363

Interrupt Level: 11
DMA Channel: 0
Host Adapter SCSI ID: 7

Initiate Sync Mode: Enabled
Parity Checking: Enabled
SCSI Disconnection: Enabled





#### **ASW-1240 Hints**

- 1. The AHA-1520/1522 supports up to 16 Megabytes of RAM installed in the system for NetWare 286 and up to 4 Gigabytes of RAM installed for NetWare 386.
- 2. A NetWare 386 v3.0 driver is not supplied, since Novell provides free upgrades from NetWare 386 v3.0 to NetWare 386 v3.1.
- 3. NetWare 386 v3.1 and newer support the mounting and dismounting of removable media (the ASW-1240 fully supports these features).



# ASW-1250 and ASW-1450 SCO UNIX support for Adaptec Host Adapters

- ASW-1250 supports the AHA-1510/1520/1522 and AIC-6260 (non-bus master adapters)
- ASW-1450 supports the AHA-154xC/1640/174xA (bus master adapters)
- Designed to support SCO UNIX v3.2.2, an older version of SCO UNIX
- SCO UNIX v3.2.4 includes the ASW-1250/1450; thus the ASW-1250/1450 is not needed and must not but used!

#### **ASW-1450 Hints**

- 1. If the user accidentally installs the ASW-1450 with SCO UNIX v3.2.4 or newer, the system will not run properly. Correction instructions are available here.
- 2. SCO UNIX v3.2.2 will support the AHA-154xC, 1640, and 174xA (standard mode). Installing the ASW-1450 provides AHA-174xA enhanced mode support, as well as improved device driver support for the AHA-154xC and 1640 for maximum performance.

# **Operating System Support**

DOS 5.0/6.0

NetWare 3.11

NetWare 4.0

**OS/2 2.1** 

Windows NT

**SCO UNIX 3.2.4** 

**USL UNIX SVR 4.2** 

UnixWare 1.0

Solaris 2.1

**Interactive 3.0** 

Vines 4.X, 5.X

**ASW-EZSCSI** 

**ASW-1240/1440** 

**Embedded** 

**Embedded** 

**Embedded** 

**Embedded** 

**Embedded** 

**Embedded** 

**Embedded** 

**Embedded** 

**Embedded** 

#### **Data Backup Solutions:**

Central Point Software	Beaverton, OR	(503) 690-8090
Cheyenne Software	Rosalyn, NY	(516) 484-5110
Conner Software Division	Lake Mary, FL	(407) 262-8000
Corel Corporation	Ottawa, Ontario, Canada	(613) 728-8200
Emeritus Technologies, Inc	Fresno, CA	(209) 292-8888
Fortunet, Inc	Salt Lake City, UT	(801) 467-6887
Gazelle Systems	Provo, UT	(801) 377-1288
HI-COMP America	Fort Collins, CO	(303) 224-9700
Interface Data	Woburn, MA	(617) 938-6333
Legato Systems, Inc	Palo Alto, CA	(415) 329-7880
Longshine Electronics Corporation	Taipei, Taiwan, R.O.C.	(886) 2-363-4958
Maynard Electronics	Lake Mary, FL	(407) 263-3500
Novastor	Westlake Village, CA	(818)707-9900
Palindrome Corporation	Naperville, IL	(708) 505-3300
PCX	San Diego, CA	(619) 259-9797
Systems Enhancement Corporation	Chesterfield, MO	(314) 532-2855
Sytron Corporation	Westboro, MA	(508) 898-0100
Tallgrass Technologies		(913) 492-6002
Vitek Danmark		(45) 42-39-25-61
1/		



#### **Fault Tolerance/Performance Solutions**

#### **Software**

1776, Inc	Los Angeles, CA	(310) 215-1776
Chantal Systems	San Diego, CA	(619) 621-2810
Integra Technologies, Inc	Santa Clara, CA	(408) 980-1371
Media Integration	Soquel, CA	(408) 475-9400
Unitrol Data Protection Systems, Inc	Vancouver, BC	(604) 681-3611
Veritas Software	Santa Clara, CA	(408) 727-1222

#### Hardware

1776, Inc	Los Angeles, CA	(310) 215-1776
Digi-Data	Jessup, MD	(301) 498-0200
Legacy Storage Systems, Inc	Hopkinton, MA	(508) 435-4700
Media Integration	Soquel, CA	(408) 475-9400
Pacific Micro Data, Inc	Tustin, CA	(714) 838-8900

#### **Imaging Solutions**

Apple Computer, Inc	Cupertino, CA	(408) 996-1010
Binary Image Pty Ltd	Australia	61-3-563-8699
Cirrus Technology, Inc	Frederick, MD	(301) 698-1900
Courtland Group, Inc	Columbia, MD	(410) 730-7668
Danmar Systems, Inc	Miami, FL	(305) 388-4671
Image-In, Inc	Minneapolis, MN	(612) 888-3633
Interlinear Technology	Alameda, CA	(510) 748-6850
Laser Today International		(415) 961-3015



#### **Multimedia Solutions**

Adaptec, Inc	Milpitas, CA	(408) 945-8600
Corel Corporation	Ottawa, Ontario	(613) 728-8200
Optical Media International	Los Gatos, CA	(408) 376-3511

#### **Multiuser/Networking Solutions**

CBIS, IncNorcross, GA	(404) 446-1332
Meridian Data, IncScotts Valley, CA	(408) 438-3100
Online Computer Systems, IncGermantown, MD	(301) 428-3700



#### **Peripheral Utilities**

Adaptec, Inc	Milpitas, CA	(408) 945-8600
Corel Corporation	<del>-</del>	(613) 728-8200
Micro Design International, Inc		(407) 677-8333
Optical Software Solutions, Inc		(510) 256-1066
Optisys, Inc	<del>-</del>	(602) 997-9699
Pegasus Disk Technologies		(510) 938-5340
XYXIS	Eden Prairie, MN	(612) 949-2388
Operating CBIS, Inc	•	(404) 446-1332
•	•	(404) 446 1222
IBM Corporation		(407) 982-6408
Mark Williams Company		(708) 291-6700
Microsoft Corporation		(206) 882-8080
Novell, Inc		ETWARE
Sunsoft, Inc		
The Santa Cruz Operation, Inc	Santa Cruz, CA	(408) 425-7222
Univel		(408) 729-2300



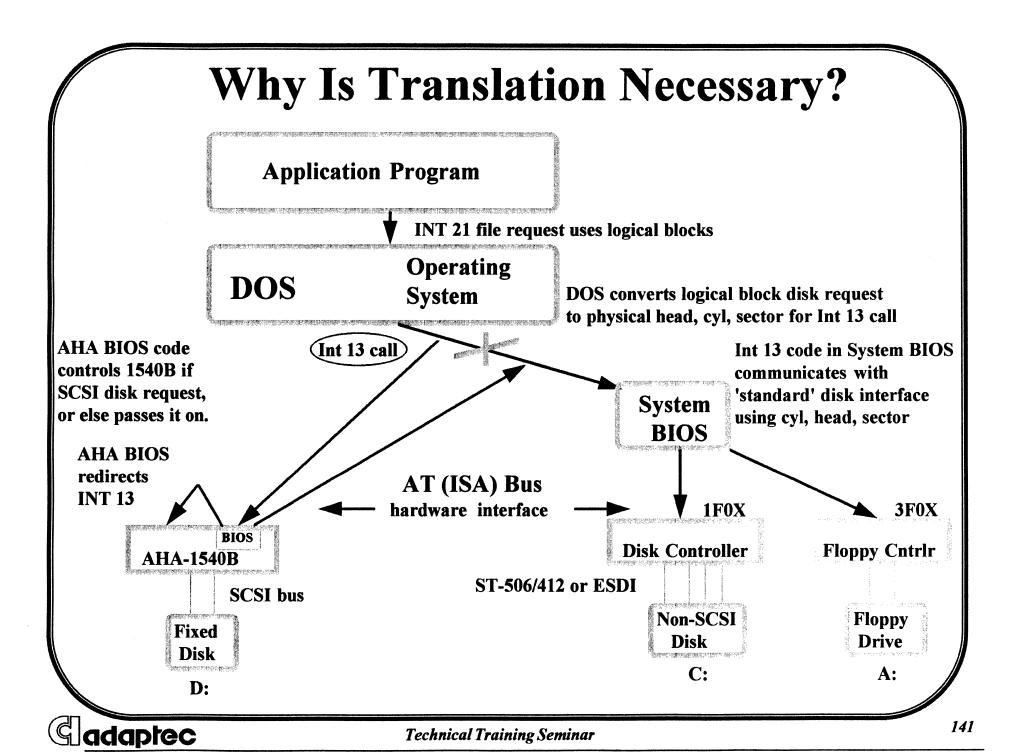
		4
	 -	. —

# Support of disk drives over 1 GByte in capacity

# Today we enjoy 100% Interchange among all our Host Adapters

Since our original 1540 which used 16/32 translation, all of our Host Adapters use 64/32 translation (unless set otherwise).

That means: All fixed and/or removable disks can be 'moved' between any of our host adapters and be readable/usable in exactly the same format.



#### Our 64/32 Translation

- The translation we use across all our products today is 64 heads and 32 sectors per cylinder
- Not related to the disk's actual physical geometry
  - ◆ We picked it because -- The math is easy. It's as good as any and has served us well
- 1 Megabyte on each 'cylinder'
  [64 heads x 32 sectors x 512 bytes/sector]
- Maximum # cylinders in DOS Int 13 call is 1024!
  So ... 64/32 yields max capacity of 1 GByte (If disk exceeds 1 GByte, works fine, but only 1 GByte is accessible.)

# E.T. -- our new <u>Extended</u> Translation

- Our Extended Translation uses 255 heads and 63 sectors Why?
- Wanted to pick one alternative scheme to handle the highest capacity possible
- Maximum sectors possible is 63
- Maximum heads possible is 256. We chose 255
   Reduced max by 1 to avoid possible NetWare incompatibility.
- ET allows access up to 8 G Bytes

or, 8.42 G <u>bytes</u> with 1K=1000 bytes

#### DOS

- DOS' Int 13 is the reason for the 1 GByte limit.
- Int 13 calls access disk via cyl, head, sector. With 64/32, this limits access to 1 GByte.
- If disk is greater than 1 GByte capacity, and if it will be used for DOS/Windows only, then --to access all of the disk ET must be enabled.
- If a disk has 64/32 partition(s) on it, and, if the disk is over 1 GByte, then --enabling ET can cause total loss of data. User is warned at boot time.
- Future versions of DOS may no longer require a 'physical geometry' translation for SCSI drives. Even then, to support our current S/W and older DOS versions, the need for translation will last.

#### **NetWare**

- NetWare 386 uses 64/32 and supports disks over 1 GByte.
- NetWare tips:
  - 1) Do not enable ET for NetWare
  - 2) NetWare drivers do not need ET to access large disks
  - 3) NetWare drivers <u>do not support ET</u>. It is not clear if they ever will.
  - 4) NetWare 386 has no cyl limit; thus, <u>no 1 GByte limit</u>. A NetWare partition table max'es out at 1022 cylinders; Cyl # is not used. NetWare goes by total # of sectors field to determine partition size.

#### **NetWare**

#### More NetWare tips:

- 5) No need to coexist with large DOS partition. NetWare 3.11 server disk requires only a small DOS partition.
- 6) Support of disks over 1 GByte in NetWare 2.2 is not supported. Most users of large disks install NetWare 386, not NetWare 286
- 7) Do not enable ET for NetWare

Especially remember tips 1 and 7!

#### Unix

- Unix uses 64/32 translation and supports HDDs over 1 Gigabyte
- Unix Tips:
  - ◆ Do not enable ET for large disks (the drivers are embedded within the Unix kernel itself)
  - **◆ Current SCO and ISC Unix versions support:** 
    - ▲ All Adaptec's AHAs
    - ▲ 6, 10 byte SCSI commands
    - **▲ HDDs over 1 Gigabyte**
  - ◆ Remember: ET go home to Unix!

#### **SCO Unix**

- SCO support:
- SCO 3.2 v 4 supports disks over 1 GByte.
   Supports 10 byte SCSI commands; no cyl limit.
- SCO Unix 3.2 v 2.0 is limited to 1 GByte disks.Only uses 6-byte SCSI READ, WRITE commands
  - ◆ Download patch from SCO BBS "EFS" for > 1Gig support and 10-byte SCSI command support.
- All versions use 64/32 translation. No plans or need to add ET.

#### SunSoft/ISC Unix

- ISC v 3.0 supports disks over 1 GByte.
  - ◆ Upgrade from 2.2.1 is essentially free.
  - **◆ ECU problem with 1742A (Enhanced mode).** Fix avail from SunSoft/ISC. Included in 3.0.1.
- ISC Unix v 2.2.1 supports 10 byte SCSI commands, but it has bugs. So, only disks under 1 GByte are supported.
- Solaris (Sun's SVR4) will support disks over 1 GByte (Intel platform).
- All versions use 64/32 translation. No plans or need to add ET.

#### OS/2 v2.0

- OS/2 is NOT currently limited to 1 Gig. HDDs.
- OS/2 does support ET.
- OS/2 supports both FAT (DOS) and HPFS partitions.
- FAT partitions have same limitation as DOS. Must use ET to access over 1 GByte.
- Boot partition must be 1024 cylinders or less.

# More OS/2 Tips

- HPFS partitions have no cyl limit, can exceed 1 GByte. Disk must be HPFS only in non-boot partition.
- OS/2 2.0 needs to be updated to support ET for FAT partitions over 1 GByte since sharing of FAT and HPFS is common.
- Current versions of OS/2:
  - **♦** OS/2 v2.0:
    - ▲ AHA-1542B/GIG & AHA-1742A (Enh.) support > 1GiG; need updated driver from BBS "NEWxxxx.ZIP"
  - ♦ OS/2 v1.3:
    - ▲ All OS/2 v1.3 support LADDR but may not include it. May need ASW-1420/1220.
    - ▲ Some user can get full use of >1 Gig HDDs with multiple partitions, but still limited to 1024 cyl/partition

# Summary by OS

• DOS:

Need ET for disks over 1 GByte. ASPIDISK v3.1 needed for non-BIOS controlled disks.

• NetWare: Do not need ET! Do not use ET!

• Unix:


Do not need ET! Do not use ET!

• OS/2:

ET supported today in v2.0. HPFS does not need ET, but needed for FAT. Need /GIG version for ISA and ET enabled for EISA cards.

	~		
			•

- Evaluation Forms
  - ◆ Fill out completely, as time permits



Section K: Certificates

